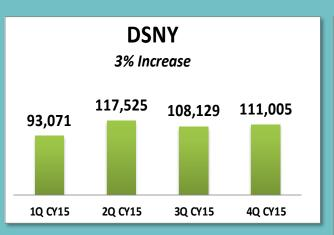


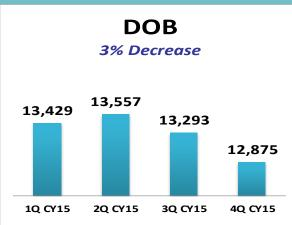
Environmental Control Board A Division of the Office of Administrative Trials and Hearings

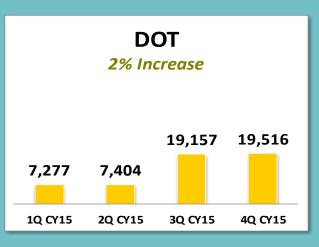


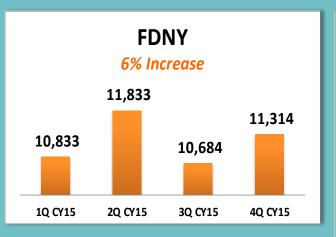
Quarterly Review for Board Members (4Q CY2015)

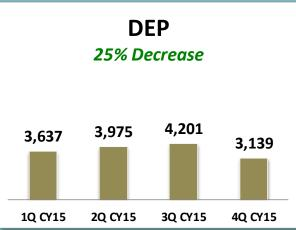
Summonses Received by ECB 4Q CY2015

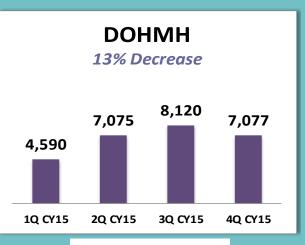






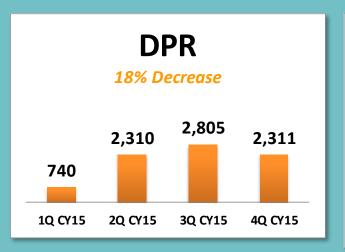


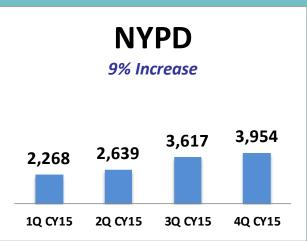


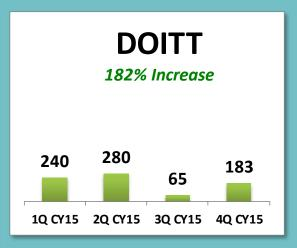


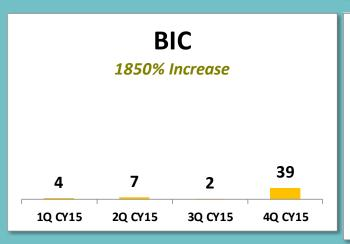
^{*1}Q CY2015 (Jan-Mar 2015); 2Q CY2015 (Apr-Jun 2015); 3Q CY2015 (Jul-Sep 2015); 4Q CY2015 (Oct-Dec 2015) % change = 3Q CY2015 vs 4Q CY2015

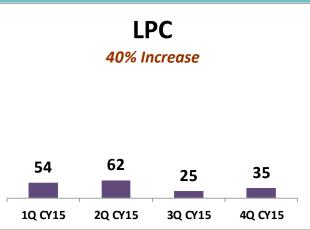
Summonses Received by ECB 4Q CY2015











3Q CY15 vs 4Q CY15	Agency Group
3%	DSNY
2%	DOT
-3%	DOB
6%	FDNY
-13%	DOHMH
9%	NYPD
-25%	DEP
-18%	DPR
182%	DOITT
1850%	BIC
40%	LPC
-13 -25 -18 182 1850	DOHMH NYPD DEP DPR DOITT BIC

*1Q CY2015 (Jan-Mar 2015); 2Q CY2015 (Apr-Jun 2015); 3Q CY2015 (Jul-Sep 2015); 4Q CY2015 (Oct-Dec 2015) % change = 3Q CY2015 vs 4Q CY2015

Summonses Received by ECB *Quarterly Comparisons*

Summonses Received	4Q CY2014 (Oct, Nov & Dec 2014)	4Q CY2015 (Oct, Nov & Dec 2015)
DSNY	100,717	111,005
DOT	9,894	19,516
DOB	12,853	12,875
FDNY	10,267	11,314
DOHMH	6,833	7,077
NYPD	4,230	3,954
DEP	3,191	3,139
DPR	1,215	2,311
DOITT	337	183
BIC	7	39
LPC	42	35
DCA	0	1
Agency Code Missing	106	100
Misc	70	165
Total	149,762	171,714

Total Summonses Heard *Quarterly Comparisons*

Agency	4Q CY2014 (Oct, Nov & Dec 2014)	4Q CY2015 (Oct, Nov & Dec 2015)
DSNY	16,857	16,338
DOB	10,678	11,269
ронмн	3,849	4,562
FDNY	4,859	4,085
DEP	3,607	3,652
DOT	2,573	3,446
NYPD	2,928	2,188
DOITT	337	760
DPR	446	690
BIC	5	19
LPC	19	17
DCA	0	0
Agency Code Missing	33	27
Misc	453	454
TOTAL	46,644	47,507

Decisions Rendered *Quarterly Comparisons*

Agency	4Q CY2014 (Oct, Nov & Dec 2014)	4Q CY2015 (Oct, Nov & Dec 2015)
DSNY	15,504	15,809
DOB	6,628	7,213
ронмн	3,240	3,877
FDNY	4,185	3,493
DOT	1,843	2,488
DEP	2,039	2,356
NYPD	2,549	2,271
DPR	443	629
DOITT	113	475
BIC	4	16
LPC	19	10
DCA	0	0
Agency Code Missing or Invalid	33	29
Misc	21	44
TOTAL	36,621	38,710

Hearing to Decision

(Elapsed Time from Last Hearing to Decision Date) 4Q CY2015

	1Q CY2015 (Jan-Mar 2015)	2Q CY2015 (Apr-Jun 2015)	3Q CY2015 (Jul-Sep 2015)	4Q CY2015 (Oct-Dec 2015)
< 10 days	85%	91%	91%	84%
11 to 20 days	13%	8%	8%	14%
21 to 30 days	2%	1%	1%	2%

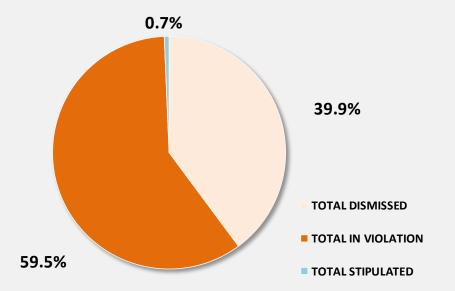
	1Q CY2015 (Jan-Mar 2015)	2Q CY2015 (Apr-Jun 2015)	3Q CY2015 (Jul-Sep 2015)	4Q CY2015 (Oct-Dec 2015)
< 20 days	98.0%	98.6%	98.6%	98.0%
21 to 30 days	1.8%	1.2%	1.3%	1.6%
31 to 40 days	0.1%	0.2%	0.1%	0.2%

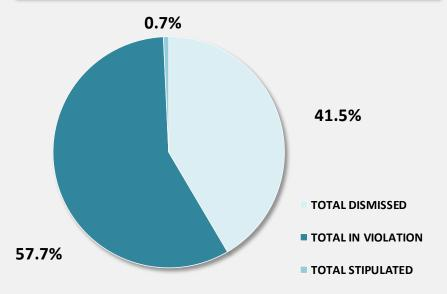
Decisions Rendered after Hearings 4Q CY2014 vs 4Q CY2015

(In Violation/Dismissed/Stipulated)

	4Q CY2014 (Oct, Nov & Dec 2014)
DISMISSED	14,597
IN VIOLATION	21,781
STIPULATED	243
TOTAL	36,621

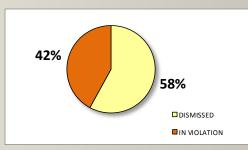
	4Q CY2015 (Oct, Nov & Dec 2015)
DISMISSED	16,074
IN VIOLATION	22,352
STIPULATED	284
TOTAL	38,710



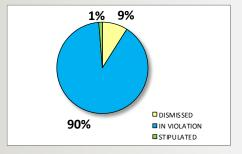


Decisions Rendered after Hearings (By Agency – 4Q CY2015)

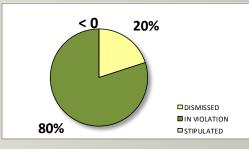
DSNY	4Q CY2015
DISMISSED	9,241
IN VIOLATION	6,568
TOTAL	15,809



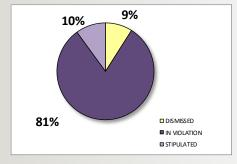
		4Q
	FDNY	CY2015
	DISMISSED	303
ŀ	N VIOLATION	3,154
ļ	STIPULATED	36
	ΓΟΤΑL	3,493



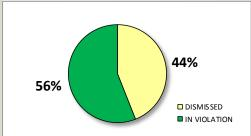
DOB	4Q CY2015
DISMISSED	1,460
IN VIOLATION	5,740
STIPULATED	13
TOTAL	7,213



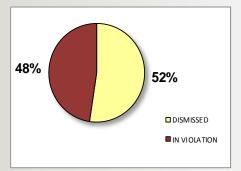
DEP	4Q CY2015
DISMISSED	213
IN VIOLATION	1,908
STIPULATED	235
TOTAL	2,356



DOT	4Q CY2015
DISMISSED	1,096
IN VIOLATION	1,392
TOTAL	2,488



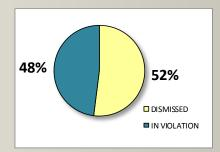
	40
NYPD	4Q
NIPD	CY2015
DISMISSED	1,185
IN VIOLATION	1,086
TOTAL	2,271



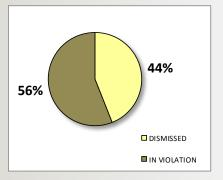
^{*}October, November and December 2015

Decisions Rendered after Hearings (By Agency – 4Q CY2015)

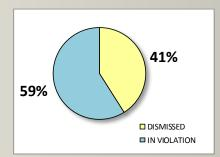
DOHMH	4Q CY2015
DISMISSED	2,024
IN VIOLATION	1,853
TOTAL	3,877



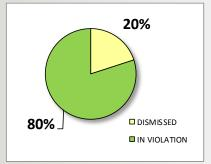
CY2015
7
9
16



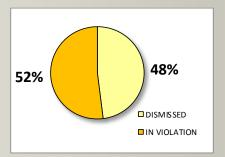
DPR	4Q CY2015
DISMISSED	258
IN VIOLATION	371
TOTAL	629



LPC	4Q CY2015
DISMISSED	2
IN VIOLATION	8
TOTAL	10



	4Q
DOITT	CY2015
DISMISSED	227
IN VIOLATION	248
TOTAL	475



^{*} October, November and December 2015

Most Commonly Issued Summonses By Agency (4Q CY2015)

DOT

FAILURE TO PERMANENTLY RESTORE CUT WITHIN REQUIRED TIME

USE/OPENING OF STREET W/O PERMIT

FAILURE TO COMPLY WITH THE TERMS AND CONDITIONS OF DOT PERMITS

DOB

UNLAWFUL ACTS.FAILURE TO COMPLY WITH AN ORDER OF THE COMMISSIONER

FAIL TO COMPLY W/COMMISSIONER ORDER TO FILE CERT OF CORRECTION W/DOB

WORK WITHOUT A PERMIT

NYPD

VEND IN BUS STOP, NEXT TO HOSPITAL/10 FT OF DRIVE, SUBWAY, CROSSWALK

VENDING AT TIME/PLACE PROHIBITED

OPERATION OF MOTORIZED SCOOTER WITHIN THE CITY OF NEW YORK

DSNY

DIRTY SIDEWALK/DIRTY AREA

FAILURE TO CLEAN 18 INCHES INTO STREET

DIRTY AREA

^{*} October, November and December 2015

Most Commonly Issued Summonses By Agency (4Q CY2015)

DEP

FAILED TO SUBMIT AN ANNUAL TEST REPORT FOR A BACKFLOW PREVENTER

FAILED TO INSTALL A BACKFLOW PREVENTER

FAIL TO ADOPT/IMPLEMENT NOISE
MITIGATION PLAN FOR CONSTRUCTION
SITE

DOHMH

FAIL TO ELIMINATE RODENT INFESTATION SHOWN BY ACTIVE RODENT SIGNS 1ST

FAIL TO ELIMINATE CONDITIONS CONDUCIVE TO RODENT-DEBRIS, VEGETATION 1ST

FAILING TO COMPLY WITH DEPT, BOARD OF HEALTH, OR COMMISSIONER'S ORDER

FDNY

INSPECTION AND TESTING

FIRE PROTECTION SYSTEMS:FAIL TO PREVENT UNNECESSARY/UNWARRANTED ALARMS

POSTING OF PERMITS AND RECORD KEEPING

LPC

WORK W/O OR VIOL OF CERT.OF APPROP/NO EFFCT(TYPE C)FLAG,SIGN,BANR,AWNG

WORK W/O OR VIOL.OF CERT.OF APPROP/NO EFFECT-ALT EXT ARCHIT FEAT.TYPEA

WORK W/O OR VIOL OF CERT.OF APPROP/NO EFFECT-ALTERAL'N STRFRONT-TYPE A

^{*} October, November and December 2015

Most Commonly Issued Summonses By Agency (4Q CY2015)

DOITT

FAILURE TO PROVIDE WORKING PUBLIC PAY TELEPHONE & OPERATOR SERVICES

REQUIRED SIGN MISSING/IMPERMISSIBLE AS PER REQUIREMENTS OF SUBSECTION

FAILED TO CLEAN/MAINTAIN PUBLIC PAY TELEPHONE AS PER REQMNTS OF SUBSEC

DPR

UNAUTHORIZED VENDING

FAILURE TO COMPLY WITH DIRECTIONS/PROHIBITIONS ON SIGNS

FAILURE TO COMPLY WITH BICYCLE RIDING RESTRICTIONS

BIC

FAILED TO OBTAIN IDENTIFICATION CARD AS PER SUBSEC.

FAILED TO DISPLAY IDENTIFICATION CARD AS PER SUBSEC.

IDLING OF MOTOR VEHICLE ENGINE OVER THREE MINUTES (DIESEL FUEL)

^{*} October, November and December 2015

Appealed Summonses by Enforcement Agency (4Q CY2015)

	и ов
Agency	# of Violations
DOB	225
DSNY	197
FDNY	88
ронмн	81
DEP	44
DOT	34
NYPD	22
DPR	20
DOITT	5
Total	716

^{*} October, November and December 2015

Defaults (4Q CY2015)

Total # of Defaults (Oct, Nov & Dec 2015) =

81,769

Issuing Agency	# of Defaults 4Q CY2015	% out of Total Defaults
DSNY	55,872	68%
DOT	11,101	14%
DOB	4,232	5%