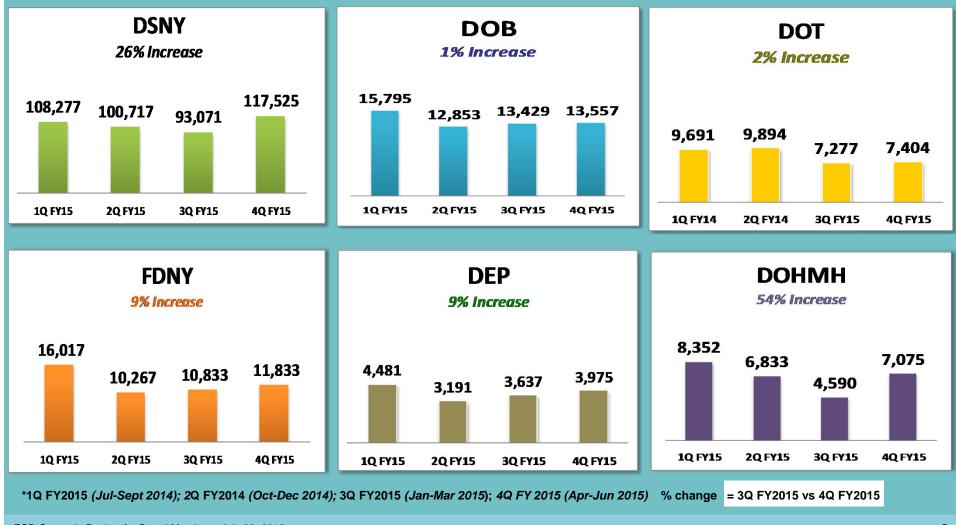




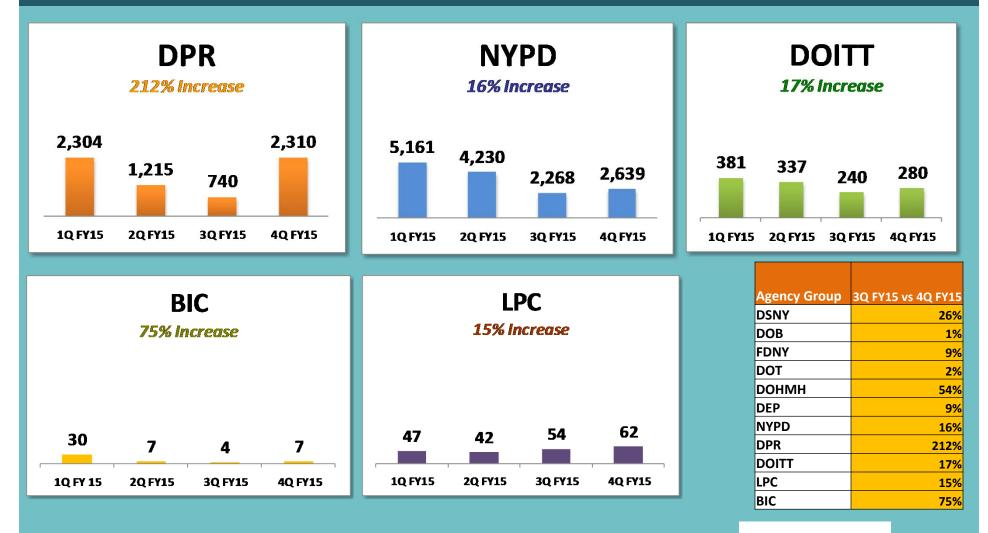
Quarterly Review for Board Members (2Q CY2015)

July 30, 2015

Violations Received by ECB Trend for FY2015



Violations Received by ECB Trend for FY2015



* 1Q FY2015 (Jul-Sept 2014); 2Q FY2014 (Oct-Dec 2014); 3Q FY2015 (Jan-Mar 2015); 4Q FY 2015 (Apr-Jun 2015) % change = 3Q FY2015 vs 4Q FY2015

ECB Quarterly Review for Board Members July 30, 2015

Violations Received by ECB FY2014 vs FY 2015

Violations Received	FY 2014	FY 2015
DSNY	368,577	419,590
DOB	46,171	55,634
FDNY	46,518	48,950
DOT	33,843	34,266
DOHMH	26,486	26,850
DEP	14,077	15,284
NYPD	21,870	14,298
DPR	7,272	6,569
DOITT	801	1,238
LPC	120	205
BIC	84	48
Agency Code Missing	506	462
Misc	241	364
Total	566,566	623,758

Total Violations Heard FY2014 vs FY 2015

Agency	FY2014	FY 2015
DSNY	66,614	67,571
DOB	44,654	44,551
FDNY	22,789	19,853
DEP	14,075	14,413
DOHMH	15,685	14,186
NYPD	13,874	10,027
DOT	10,661	8,932
DPR	2,334	1,666
DOITT	2,472	1,488
LPC	64	84
BIC	34	22
Agency Code Missing	209	130
Misc	1,819	1,708
TOTAL	195,284	184,631

Decisions Rendered FY2014 vs FY 2015

Agency	FY2014	FY2015
DSNY	57,905	61,494
DOB	25,465	28,719
FDNY	17,714	16,818
DOHMH	13,566	12,378
NYPD	10,700	9,041
DEP	7,669	8,660
DOT	6,880	6,756
DPR	1,537	1,522
DOITT	581	550
LPC	59	62
BIC	29	15
Agency Code Missing or Invalid	113	126
Misc	172	125
TOTAL	142,390	146,266

Hearing to Decision

(Elapsed Time from Last Hearing to Decision Date) FY2015

	1Q FY2015 (Jul-Sept 2014)	2Q FY2015 (Oct-Dec 2014)	3Q FY2015 (Jan-Mar 2015)	4Q FY2015 (Apr-Jun 2015)
< 10 days	84%	82%	85%	91%
11 to 20 days	14%	16%	13%	8%
21 to 30 days	1%	1%	2%	1%

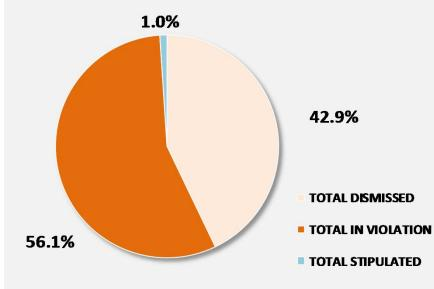
	1Q FY2015 (Jul-Sept 2014)	2Q FY2015 (Oct-Dec 2014)	3Q FY2015 (Jan-Mar 2015)	4Q FY2015 (Apr-Jun 2015
< 20 days	98.3%	98.4%	98.0%	98.6%
21 to 30 days	1.3%	1.2%	1.8%	1.2%
31 to 40 days	0.3%	0.3%	0.1%	0.2%

Decisions Rendered after Hearings

FY 2014 vs FY2015

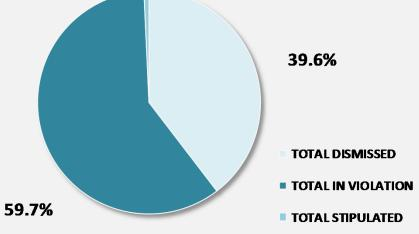
(In Violation/Dismissed/Stipulated)

	FY 2014
DISMISSED	61,059
	79,847
STIPULATED	1,484
TOTAL	142,390

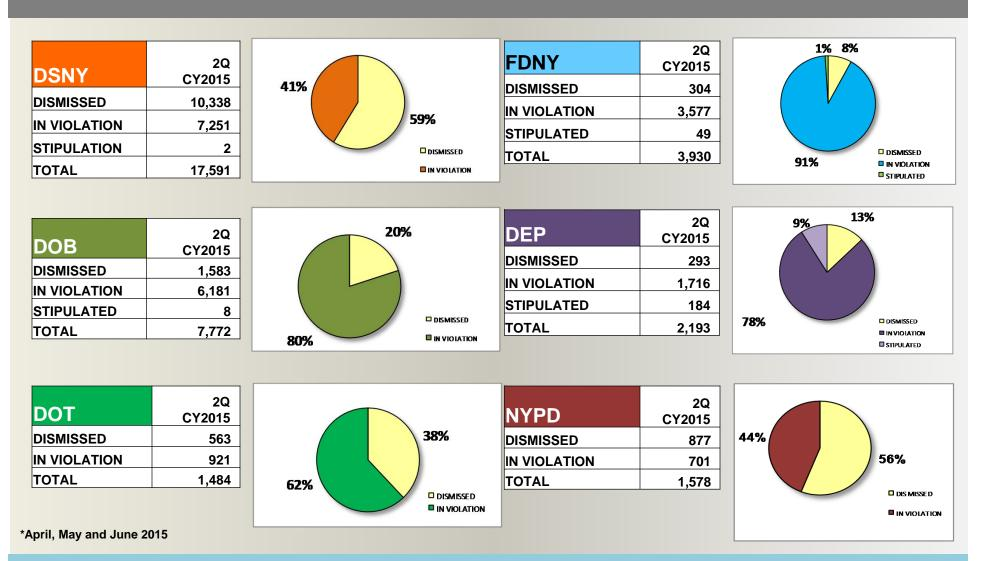


	FY2015
DISMISSED	57,917
	87,277
STIPULATED	1,072
TOTAL	146,266

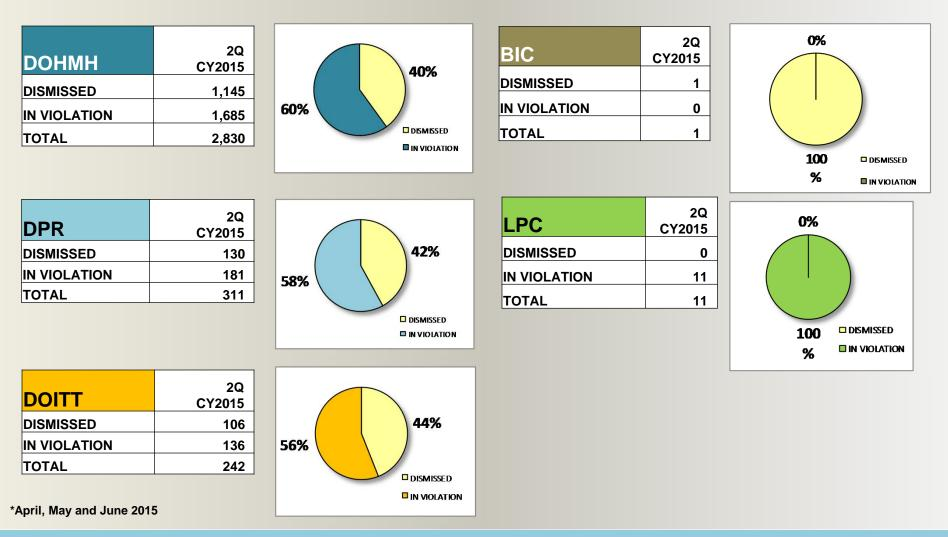




Decisions Rendered after Hearings (By Agency – 2Q CY2015)



Decisions Rendered after Hearings (By Agency – 2Q CY2015)



Most Commonly Issued Violations By Agency (2Q CY2015)

DOT	DOB
USE/OPENING OF STREET W/O PERMIT	UNLAWFUL ACTS.FAILURE TO COMPLY WITH AN ORDER OF THE COMMISSIONER
FAILURE TO COMPLY WITH THE TERMS AND CONDITIONS OF DOT PERMITS	MISCELLANEOUS VIOLATIONS
NO RAISED PLOW SIGN/STEEL PLATES OR FAIL TO COUNTERSINK PLATES W/RDWAY	WORK WITHOUT A PERMIT

NYPD	DSNY
VEND IN BUS STOP, NEXT TO HOSPITAL/10 FT OF DRIVE, SUBWAY, CROSSWALK	DIRTY AREA
VENDOR ON SIDEWALK LESS THAN 12FT., OR NOT AT CURB	FAILURE TO CLEAN 18 INCHES INTO STREET
FAIL TO DISPLAY LICENSE AND/OR PLATE	DIRTY SIDEWALK/DIRTY AREA
ril May and June 2015	

Most Commonly Issued Violations By Agency (2Q CY2015)

DEP	ООНМН
FAILED TO SUBMIT AN ANNUAL TEST REPORT FOR A BACKFLOW PREVENTER	FAIL TO ELIMINATE RODENT INFESTATION SHOWN BY ACTIVE RODENT SIGNS 1ST
FAILED TO INSTALL A BACKFLOW PREVENTER	FAIL TO ELIMINATE CONDITIONS CONDUCIVE TO RODENT-DEBRIS, VEGETATION 1ST
OPERATING WITHOUT RENEWING OF EXPIRED OPERATING CERTIFICATE	FAIL TO ELIMINATE CONDITIONS CONDUCIVE TO PESTS, GARBAGE CANS/SPILLAGE
FDNY	LPC
FDNY INSPECTION AND TESTING	WORK W/O OR VIOL.OF CERT.OF APPROP/NO
INSPECTION AND TESTING FIRE PROTECTION SYSTEMS:FAIL TO PREVENT UNNECESSARY/UNWARRANTED	WORK W/O OR VIOL.OF CERT.OF APPROP/NO EFFECT(TYPE C)MISC.VIOLATION WORK W/O OR VIOL.OF CERT.OF APPROP/NO

Most Commonly Issued Violations By Agency (2Q CY2015)

DOITT	BIC
FAILURE TO PROVIDE WORKING PUBLIC PAY TELEPHONE & OPERATOR SERVICES	IDLING OF MOTOR VEHICLE ENGINE OVER THREE MINUTES (DIESEL FUEL)
FAILED TO CLEAN/MAINTAIN PUBLIC PAY TELEPHONE AS PER REQMNTS OF SUBSEC	CONDUCTED BUSINESS USING UNREGISTERED NAME
REQUIRED SIGN MISSING/IMPERMISSIBLE AS PER REQUIREMENTS OF SUBSECTION	
DPR	
UNAUTHORIZED VENDING	
FAILURE TO COMPLY WITH	
DIRECTIONS/PROHIBITIONS ON SIGNS	
UNAUTHORIZED CONSUMPTION/POSSESSION OF ALCOHOLIC BEVERAGE	

Appealed Violations by Issuing Agency (2Q CY2015)

Agency	# of Violations
DSNY	441
DOB	339
FDNY	74
DEP	69
ООНМН	38
DOT	33
DOITT	30
NYPD	8
DPR	3
Total	1,035

Defaults (2Q CY2015)

Total # of Defaults (Apr, May, Jun 2015) =

78,270

Issuing Agency	# of Defaults 2Q CY2015	% out of Total Defaults
DSNY	59,863	76%
DOB	4,811	6%
FDNY	3,685	5%