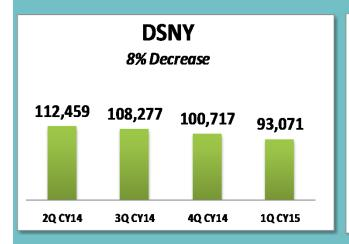


H Environmental Control Board A Division of the Office of Administrative Trials and Hearings

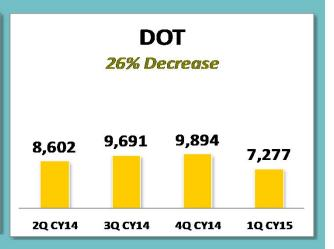


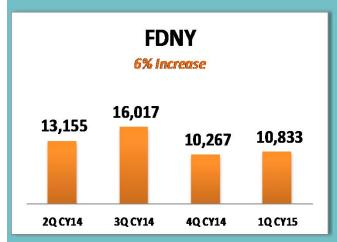
Quarterly Review for Board Members (1Q CY2015)

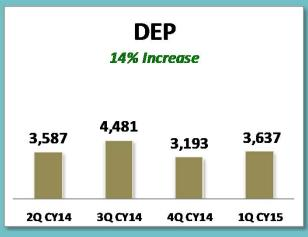
Violations Received by ECB 1Q CY2015

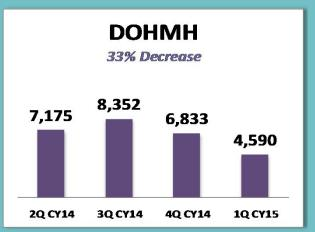






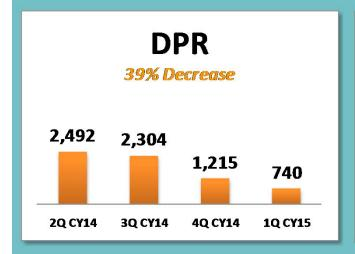




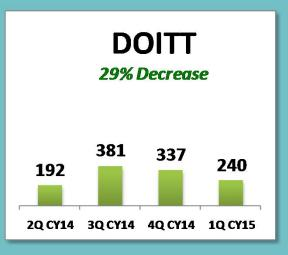


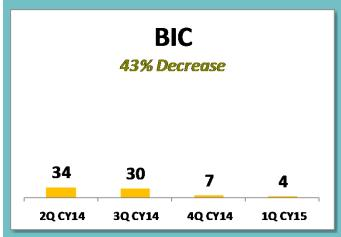
*2Q CY2014 (Apr-Jun 2014); 3Q CY2014 (Jul-Sept 2014); 4Q CY2014 (Oct-Dec 2014); 1Q CY2015 (Jan-Mar 2015); % change = 4Q CY2014 vs 1Q CY2015

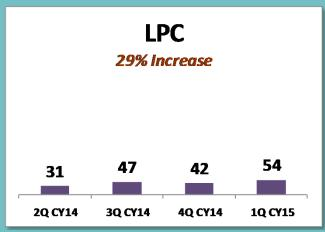
Violations Received by ECB 1Q CY2015











Agency Group	4Q 2014 vs 1Q 2015
DSNY	-8%
DOB	5%
FDNY	6%
DOT	-26%
ронмн	-33%
DEP	14%
NYPD	-46%
DPR	-39%
DOITT	-29%
LPC	29%
BIC	-43%

*2Q CY2014 (Apr-Jun 2014); 3Q CY2014 (Jul-Sept 2014); 4Q CY2014 (Oct-Dec 2014); 1Q CY2015 (Jan-Mar 2015); % change = 4Q CY2014 vs 1Q CY2015

Violations Received by ECB Quarterly Comparisons

Violations Received	1Q CY2014 (Jan, Feb & Mar 2014)	1Q CY2015 (Jan, Feb & Mar 2015)
DSNY	78,425	93,071
DOB	11,391	13,457
FDNY	12,019	10,833
DOT	7,819	7,277
DOHMH	4,442	4,590
DEP	3,062	3,637
NYPD	4,726	2,268
DPR	1,356	740
DOITT	254	240
LPC	61	54
BIC	8	4
Agency Code Missing	133	104
Misc	24	62
Total	123,720	136,337

Total Violations Heard *Quarterly Comparisons*

Agency	1Q CY2014 (Jan, Feb & Mar 2014)	1Q CY2015 (Jan, Feb & Mar 2015)
DSNY	13,983	16,272
DOB	11,445	11,598
FDNY	4,840	4,473
DEP	3,546	3,482
DOHMH	3,160	3,230
DOT	1,889	2,408
NYPD	3,976	2,042
DOITT	909	400
DPR	333	171
LPC	13	22
BIC	1	8
Agency Code Missing	64	35
Misc	343	251
TOTAL	44,502	44,392

Decisions Rendered *Quarterly Comparisons*

Agency	1Q CY2014 (Jan, Feb & Mar 2014)	1Q CY2015 (Jan, Feb & Mar 2015)
DSNY	11,091	13,933
DOB	6,201	7,563
FDNY	3,744	3,808
DOHMH	2,631	2,769
DEP	1,937	2,127
NYPD	2,905	1,840
DOT	1,338	1,822
DPR	253	158
DOITT	244	114
LPC	9	18
BIC	1	5
Agency Code Missing or Invalid	52	32
Misc	16	12
TOTAL	30,422	34,201

Hearing to Decision

(Elapsed Time from Last Hearing to Decision Date) 1Q CY2015

	2Q CY2014 (Apr-Jun 2014)	3Q CY2014 (Jul-Sept 2014)	4Q CY2014 (Oct-Dec 2014)	1Q CY2015 (Jan-Mar 2015)
< 10 days	90%	84%	82%	85%
11 to 20 days	9%	14%	16%	13%
21 to 30 days	1%	1%	1%	2%

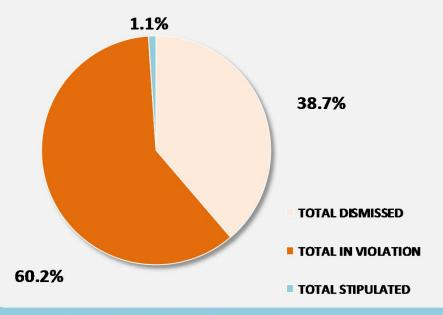
	3Q CY2014 (Jul-Sept 2014)	4Q CY2014 (Oct-Dec 2014)	1Q CY2014 (Jan-Mar 2015)
< 20 days	98.3%	98.4%	98.0%
21 to 30 days	1.3%	1.2%	1.8%
31 to 40 days	0.3%	0.3%	0.1%

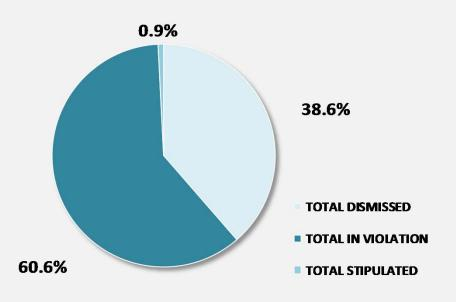
Decisions Rendered after Hearings 1Q CY2014 vs 1Q CY2015

(In Violation/Dismissed/Stipulated)

	1Q CY2014 (Jan, Feb & Mar 2014)
DISMISSED	11,784
IN VIOLATION	18,315
STIPULATED	323
TOTAL	30,422

	1Q CY2015 (Jan, Feb & Mar 2015)
DISMISSED	13,211
IN VIOLATION	20,727
STIPULATED	263
TOTAL	34,201

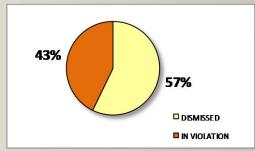




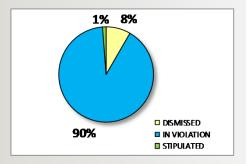
Decisions Rendered after Hearings

(By Agency – 1Q CY2015)

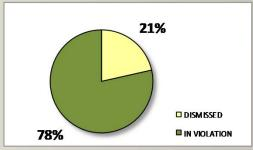
D 0 1 1 1 1	1Q
DSNY	CY2015
DISMISSED	7,966
IN VIOLATION	5,966
STIPULATED	1
TOTAL	13,933



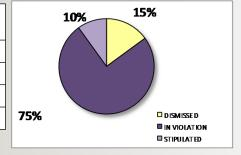
	1Q
FDNY	CY2015
DISMISSED	317
IN VIOLATION	3,445
STIPULATED	46
TOTAL	3,808



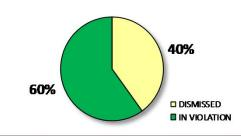
DOB	1Q CY2015
DISMISSED	1,624
IN VIOLATION	5,935
STIPULATED	4
TOTAL	7,563



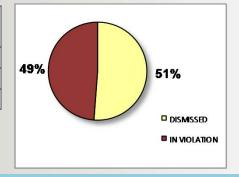
1Q
CY2015
318
1,597
212
2,127



DOT	1Q CY2015
DISMISSED	731
IN VIOLATION	1,091
TOTAL	1,822



1Q Y2015
942
898
1,840

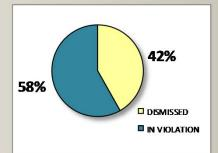


^{*}January, February and March 2015

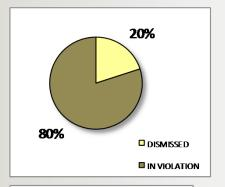
Decisions Rendered after Hearings

(By Agency – 1Q CY2015)

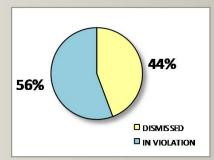
DOHMH	1Q CY2015
DISMISSED	1,158
IN VIOLATION	1,611
TOTAL	2,769



BIC	1Q CY2015
DISMISSED	1
IN VIOLATION	4
TOTAL	5



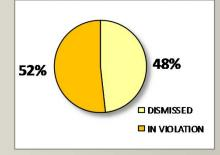
DPR	1Q CY2015
DISMISSED	70
IN VIOLATION	88
TOTAL	158



LPC	1Q CY2015
DISMISSED	0
IN VIOLATION	18
TOTAL	18



	1Q
DOITT	CY2015
DISMISSED	55
IN VIOLATION	59
TOTAL	114



^{*}January, February and March 2015

Most Commonly Issued Violations By Agency (1Q CY2015)

DOT

USE/OPENING OF STREET W/O PERMIT

FAILURE TO PERMANENTLY RESTORE CUT WITHIN REQUIRED TIME

FAILURE TO COMPLY WITH THE TERMS AND CONDITIONS OF DOT PERMITS

DOB

UNLAWFUL ACTS.FAILURE TO COMPLY WITH AN ORDER OF THE COMMISSIONER

FAIL TO COMPLY W/COMMISSIONER ORDER TO FILE CERT OF CORRECTION W/DOB

MISCELLANEOUS VIOLATIONS

NYPD

VEND IN BUS STOP, NEXT TO HOSPITAL/10 FT OF DRIVE, SUBWAY, CROSSWALK

FAIL TO DISPLAY LICENSE AND/OR PLATE

ITEMS NOT IN OR UNDER CART (EXCEPT WASTE CONTAINER)

DSNY

SNOW, ICE & DIRT ON SIDEWALKS

DIRTY SIDEWALK/DIRTY AREA

DIRTY AREA

^{*}January, February and March 2015

Most Commonly Issued Violations By Agency (1Q CY2015)

DEP

FAILED TO SUBMIT AN ANNUAL TEST REPORT FOR A BACKFLOW PREVENTER

OPERATING WITHOUT RENEWING OF EXPIRED OPERATING CERTIFICATE

FAILED TO INSTALL A BACKFLOW PREVENTER

DOHMH

FAIL TO ELIMINATE RODENT INFESTATION SHOWN BY ACTIVE RODENT SIGNS 1ST

FAIL TO ELIMINATE CONDITIONS CONDUCIVE TO RODENT-DEBRIS, VEGETATION 1ST

FAIL TO ELIMINATE CONDITIONS CONDUCIVE TO PESTS, GARBAGE CANS/SPILLAGE

FDNY

INSPECTION AND TESTING

FIRE PROTECTION SYSTEMS:FAIL TO PREVENT UNNECESSARY/UNWARRANTED ALARMS

POSTING OF PERMITS AND RECORD KEEPING

LPC

WORK W/O OR VIOL.OF CERT.OF APPROP/NO EFFECT(TYPE C)MISC.VIOLATION

WORK W/O OR VIOL OF CERT.OF APPROP/NO EFFCT(TYPE C)FLAG,SIGN,BANR,AWNG

WORK W/O OR VIOL.OF CERT.OF APPROP/NO EFFECT-ALT EXT ARCHIT FEAT.TYPEA

^{*}January, February and March 2015

Most Commonly Issued Violations By Agency (1Q CY2015)

DOITT

FAILURE TO PROVIDE WORKING PUBLIC PAY TELEPHONE & OPERATOR SERVICES

FAILED TO CLEAN/MAINTAIN PUBLIC PAY TELEPHONE AS PER REQMNTS OF SUBSEC

INSTALL/OPERATE/MAINTAIN PUBLIC PAY TELEPHONE WITHOUT PERMIT

BIC

IDLING OF MOTOR VEHICLE ENGINE OVER THREE MINUTES (DIESEL FUEL)

OPERATED WHOLESALE SEAFOOD/SEAFOOD DELIVERY BUSINESS W/O REGISTRATION

DPR

UNLEASHED OR UNCONTROLLED ANIMALS IN PARK

FAILURE TO COMPLY WITH DIRECTIONS/PROHIBITIONS ON SIGNS

FAILURE TO COMPLY WITH PEDICAB RESTRICTIONS

^{*}January, February and March 2015

Appealed Violations by Issuing Agency (1Q CY2015)

	# of
Agency	Violations
DSNY	384
DOB	257
DOT	111
FDNY	82
DOHMH	45
DEP	41
NYPD	22
DPR	11
Total	953

^{*}January, February and March 2015

Defaults (1Q CY2015)

Total # of Defaults (Jan, Feb, Mar 2015) =

67,833

Issuing Agency	# of Defaults 4Q CY2014	% out of Total Defaults
DSNY	47,497	70%
DOT	6,176	9%
DOB	4,873	7%