FIRE DEPARTMENT • CITY OF NEW YORK



STUDY MATERIAL FOR THE CERTIFICATE OF FITNESS EXAMINATION

P-15

HANDLE MOTOR FUEL-GAS STATION AND FLEET SERVICE STATION

This book is provided to the public for free by the FDNY.

All applicants are required to apply and pay for an exam online before arriving at the FDNY. It can take about 30 minutes to complete.

Simplified instructions for online application and payment can be found here:

http://www1.nyc.gov/assets/fdny/downloads/pdf/business/fdny-business-cof-individuals-short.pdf

Create an Account and Log in to:

http://fires.fdnycloud.org/CitizenAccess

© 10/2011 New York City Fire Department - All rights reserved

CONTENT

EXAM S	SPECIFIC INFORMATION FOR P-15 CERTIFICAT	E OF
FITNES	S	I
FIRE ST	TATISTICS AND FACTS	1
	INTRODUCTION	
	ermit	
	ertificate of Fitness	
PART 2	. MOTOR FUEL-DISPENSING FACILITIES	3
	Iotor Fuel Service Station	
2.1.1	Automotive Service Station	
2.1.2	Marine Service Station	
2.1.3	Service Stations Located Inside Buildings	3
	anks and Tank Trucks	
2.2.1	Transfer of motor fuel from tank truck to storage tank	
	ispensing Motor Fuel	
2.3.1		
	. SUPERVISION, RECORDS AND REPORT	
	elf-Service Motor Fuel-Dispensing Facilities	
	leet Motor Fuel-Dispensing Facilities	
	nventory Control for Underground Tanks	
	le of the maintenance log book	
	nspections and Tests Records	
	eporting of Spills and Discharges	
PART 4.	. SAFETY REGULATIONS AND FIRE CONTROL	14
	abeling and Signage	
4.1.1	Color coding and symbols of fill ports	
4.1.2	Warning signs	
4.1.3	No-Smoking sign	
	ontrol of Ignition, Brush and Debris	
	mergency Procedure	
	ire Extinguishers	
4.4.1	Different types of fire extinguishers	
4.4.2 4.4.3	Fire extinguisher inspections	
	ire Extinguishing System	
	LITHIUM-ION BATTERY SAFETY	
TARI 3	. DITIIUM-IUN DATIERI SAFETI	

EXAM SPECIFIC INFORMATION FOR P-15 CERTIFICATE OF FITNESS

Save time and submit application online!

All applicants are required to apply and pay for an exam online before arriving at the FDNY. It can take about 30 minutes to complete.

Simplified instructions for online application and payment can be found here:

http://www1.nyc.gov/assets/fdny/downloads/pdf/business/fdny-business-cof-individuals-short.pdf

Create an Account and Log in to:

http://fires.fdnycloud.org/CitizenAccess

REQUIREMENTS FOR CERTIFICATE OF FITNESS APPLICATION General requirements:

Review the General Notice of Exam:

http://www1.nyc.gov/assets/fdny/downloads/pdf/business/general-notice-of-exam-cof.pdf

Special requirements for the P-15 Certificate of Fitness: None

Application fee (Cash is NO LONGER ACCEPTED):

Pay the **\$25** application fee online or in person by one of the following methods:

- Credit card (American Express, Discover, MasterCard, or Visa)
- Debit card (MasterCard or Visa)
- In person: Personal or company check or money order (*made payable to the New York City Fire Department*)

A convenience fee of 2% will be applied to all credit card payments.

For fee waivers submit: (Only government employees who will use their COF for their work-related responsibilities are eligible for fee waivers.)

- A letter requesting fee waiver on the Agency's official letterhead stating applicant full name, exam type and address of premises; *AND*
- Copy of identification card issued by the agency

REQUIREMENTS FOR ALTERNATIVE ISSUANCE PROCEDURE (AIP)

No AIP available. This certificate of fitness can only be obtained by passing the computer exam at the FDNY Headquarters.

EXAM INFORMATION

The **P-15** exam will consist of **25** multiple-choice questions, administered on a "touch screen" computer monitor. It is a time-limit exam. Based on the amount of the questions, you will have 38 minutes to complete the test. A passing score of at least 70% is required in order to secure a Certificate of Fitness. Read each question carefully before marking your answer. There is no penalty for guessing.

Call (718) 999-1988 for additional information and forms.

Please always check for the latest revised booklet at FDNY website before you take the exam.

http://www1.nyc.gov/assets/fdny/downloads/pdf/business/cof-p15-study-guide.pdf

EXAM SITE: FDNY Headquarters, 9 MetroTech Center, Brooklyn, NY. Enter through the Flatbush Avenue entrance (between Myrtle Avenue and Tech Place).



RENEWAL REQUIREMENTS

General renewal requirements:

Review the General Notice of Exam:

http://www1.nyc.gov/assets/fdny/downloads/pdf/business/general-notice-of-exam-cof.pdf

Special renewal requirements for P-15 COF: None

The FDNY strongly recommends the P-15 COF holders to renew the COF on-line. To learn the simplified on-line renewal:

http://www1.nyc.gov/assets/fdny/downloads/pdf/business/cof-simplified-renewal-short.pdf

QUESTIONS?

FDNY Business Support Team: For questions, call 311 and ask for the FDNY Customer Service Center or send an email to FDNY.BusinessSupport@fdny.nyc.gov

STUDY MATERIAL AND TEST DECRIPTION

This study material contains the information you will need to prepare for the examination for the Certificate of Fitness for Dispensing Motor Fuel (Automotive Service Stations). It will not be provided to you during the test. It is critical that you read and understand this booklet to help increase your chance of passing this exam. The study material does not contain all of the information you need to know to supervise automotive service stations. It is your responsibility to become familiar with all applicable rules and regulations of the City of New York, even if they are not covered in this study material. You need to be familiar with the 2022 Fire Code Chapter 23, Chapter 57, and 2008 Fire Rule Chapter 22, 2008 Fire Rule Section §4834-01 and §4838-01 which regulate the motor fuel storage and dispensing system in order to adequately prepare for the exam.

Since this Certificate is premise related, Certificate of Fitness must be registered to a given address. Multiple Certificates may be obtained for different stations.

2022 FIRE CODE ENACTED

The amended New York City Fire Code, to be known as the 2022 Fire Code, takes effect on April 15, 2022. It may not have been updated in this study material and the exam will be mainly based on this booklet, not the 2022 Fire Code. However, as the Certificate of Fitness holder, it is your responsibility to become familiar with the applicable sections of the new 2022 Fire Code.

Design and installation provisions.

The design and installation provisions of the 2022 Fire Code shall apply to:

- Facilities established and conditions arising on or after 04/15/2022.
- Facilities and conditions not lawfully existing prior to 04/15/2022.

The facilities and conditions lawfully existing prior to the 04/15/2022 can be continued in compliance with the requirements of the former Fire Code/Fire Rule except as otherwise provided in the New Fire Code 102.5.

Operational and maintenance provisions.

The operational and maintenance provisions of the 2022 Fire Code, including permit and certification requirements, shall apply to all facilities, operations, conditions, uses and occupancies, regardless of when they were established or arose.

Whenever this code is amended or a rule is promulgated to require a permit or certificate for a facility, operation, condition, use or occupancy, and no permit or certificate was previously required therefor pursuant to this code or the rules, such facility, operation, condition, use or occupancy may be continued without such permit or certificate until 04/15/2023, except as may otherwise be provided by such amendment or rule.

The 2022 Fire Code can be obtained via the following website: http://www1.nyc.gov/site/fdny/codes/fire-code/fire-code.page

The 2014/2022 New York City Fire Code Cross-Reference Table can be referred to the following website:

http://www1.nyc.gov/assets/fdny/downloads/pdf/codes/fire-code-cross-reference.pdf

SAMPLE EXAM QUESTIONS

The following questions represent the "format" of the exam questions, not the content of the real exam.

1. Which of the following are allowed to be used while taking a Certificate of Fitness examination at 9 Metro Tech Center?

- I. cellular phone
- II. study material booklet
- III. reference material provided by the FDNY
- IV. mp3 player
- A. III only
- B. I, II, and III
- C. II and IV
- D. I only

Only reference material provided by the FDNY is allowed to be used during Certificate of Fitness examinations. Therefore, the correct answer would be A. You would touch "A" on the computer terminal screen.

2. If the screen on your computer terminal freezes during your examination, who should you ask for help?

- A. the person next to you
- B. the firefighters
- C. the examiner in the testing room
- D. the computer help desk

If you have a computer related question, you should ask the examiner in the testing room. Therefore, the correct answer would be C. You would touch "C" on the computer terminal screen.

3. If you do not know the answer to a question while taking an examination, who should you ask for help?

- A. the person next to you
- B. the firefighters
- C. the examiner in the testing room
- D. you should not ask about test questions since FDNY staff can not assist applicants

You should not ask about examination questions or answers since FDNY staff cannot assist applicants with their tests. Therefore, the correct answer would be D. You would touch "D" on the computer terminal screen.

FIRE STATISTICS AND FACTS

According to the *Fires at U.S. Service Stations* report published by *the Fire Analysis* and *Research Division* of *the National Fire Protection Association (NFPA)* in April, 2011, an estimated 5,020 fires and explosions occurred at public service stations per year from 2004-2008. That means that, on average, one in every 13 service stations experienced a fire. These fires caused an annual average of two civilian deaths, 48 civilian injuries and \$20 million in property damage.

Fires in these occupancies represent a variety of incidents, including structure fires, vehicle fires, outdoor fires and other fires. The majority of incidents are vehicle fires (61%), but the majority of the property damage (59%), results from structure fires. In structure fires, heating equipment was the leading cause, followed by **electrical distribution** and **lighting equipment**. The top three leading items first ignited in structure fires at service stations are flammable or combustible liquids, gases, and associated piping or filter (22%); rubbish, trash, or waste (18%) and electrical cable or insulation (13%).

The leading factors contributing to the ignition of different fires: Structure Fires:

- (1) Electrical failures or malfunctions
- (2) Abandoned materials

Vehicle Fires:

- (1) Mechanical failures or malfunctions
- (2) Electrical failure or malfunction
- (3) A flammable liquid or gas being spilled

Outdoor and unclassified fires:

- (1) Abandoned or discarded materials or products
- (2) electrical failures or malfunctions



PART 1. INTRODUCTION

1.1 Permit

An FDNY Site-specific permit is required in order to operate a motor fuel dispensing facility. This permit is issued by the Fire Department Bureau of Fire Prevention. It is illegal to operate a motor fuel dispensing facility without a valid permit. Fines will be issued to service station's owner who does not have a valid permit. The site-specific permit is valid for 12 months only. Every permit renewal shall require an inspection.

FDNY permits are not transferable, and any change in occupancy, operation, tenancy or ownership requires that a new permit be issued. Appropriate and legal proof of these changes must be submitted to the FDNY. The Certificate of Fitness holder is responsible for making sure that all fire safety regulations and procedures are obeyed on the premises. Permits shall be readily available on the premise for inspection by Fire Department representatives.

1.2 Certificate of Fitness

At least one P-15 Certificate of Fitness holder must be on the premises while a service station is open for business. A certificate holder shall be responsible for:

- 1. The safe storage, handling, use, operation, maintenance, inspection, testing, repair and/or supervision of the operation or facility for which the certificate is required, in accordance with this code, the rules, and any other applicable laws, rules and regulations.
- 2. Notifying the Fire Department/911 of any explosion, fire, reportable leak or other release of hazardous material, or other emergency related to the duties of his or her certificate.
- 3. Keeping such certificate upon his or her person or otherwise readily available for inspection by any representative of the department, at all times while conducting or supervising the material, operation or facility for which the certificate is required.

P-15 Certificate of Fitness (C of F)

The dispensing of liquid motor fuel at motor fuel dispensing facilities shall be conducted by or under the supervision of a P-15 C of F holder, who shall be responsible to ensure that dispensing operations are conducted and the facility is maintained in accordance with this chapter, as follows:

- 1. Dispensing operations shall be conducted by or under the personal supervision of a P-15 C of F holder at <u>self service</u> automotive liquid motor fuel-dispensing facilities.
- 2. Dispensing operations shall be conducted by or under the personal supervision of a P-15 C of F holder at <u>fleet</u> automotive liquid motor fuel-dispensing facilities.
- 3. Dispensing operations shall be conducted by or under the personal supervision of a P-15 C of F holder at <u>full service</u> automotive liquid motor fuel-dispensing facilities.

All Permits and Certificates of Fitness shall be readily available on the premises for inspection by Fire Department representatives. No P-15 C of F holder on duty for supervising the dispensing of liquid motor fuel may cause the issuance of a summons by the fire department inspector.

PART 2. MOTOR FUEL-DISPENSING FACILITIES

2.1 Motor Fuel Service Station

A service station is a location used to store and dispense motor fuels. There are three different types of service stations. The different types are automotive, marine, and stations located inside buildings. Each of these stations is described below.

2.1.1 Automotive Service Station

These stations are designed to safely dispense fuel into motor vehicles. The fuels dispensed include gasoline and diesel fuel. The motor fuels are usually stored in underground storage tanks. Fuel tanks of trucks, cars, and motorcycles are filled at these locations. These service stations may also sell batteries, tires and other vehicle accessories, however, the viewing of the dispensing area from the control booth must be unobstructed and the tank area must be clear and free. Vehicle maintenance and minor repairs may also be performed at these stations.

- (A) FLEET AUTOMOTIVE LIQUID MOTOR FUEL-DISPENSING FACILITY. An automotive liquid motor fuel-dispensing facility wherein liquid motor fuel is stored and/or dispensed into the fuel tank of motor vehicles or motorcycles owned or operated by or on behalf of the owner of the facility, and where dispensing operations are conducted by persons employed by or otherwise working for the owner of the facility.
- (B) FULL SERVICE AUTOMOTIVE LIQUID MOTOR FUEL-DISPENSING FACILITY. An automotive liquid motor fuel-dispensing facility wherein liquid motor fuel is dispensed into the fuel tank of motor vehicles or motorcycles by a certified attendant or, when under the personal supervision of a certified attendant, by persons employed by or otherwise working for the owner of the facility.
- (C) SELF-SERVICE AUTOMOTIVE LIQUID MOTOR FUEL-DISPENSING FACILITY. An automotive liquid motor fuel-dispensing facility where liquid motor fuel is dispensed from a liquid motor fuel storage and dispensing system into the fuel tank of motor vehicles or motorcycles by customers of the facility.

2.1.2 Marine Service Station

This station is usually located on a pier, a wharf or a floating dock. This station is designed to safely dispense fuel into self-propelled water craft. All boats, yachts and other recreational vehicles have their fuel tanks filled at these stations. The fuels dispensed include gasoline and diesel fuel. The motor fuels may be stored in above ground or underground storage tanks. Repair and maintenance services may also be performed at these stations.

2.1.3 Service Stations Located Inside Buildings

These stations are located within a building structure that contains other occupancies. The station is designed to safely dispense fuels into motor vehicles. The motor fuels are stored in above ground or underground storage tanks.

2.2 Tanks and Tank Trucks

Only approved tanks may be used to store motor fuel. Approved tanks are those tanks that meet the design and safety specifications of the Fire Commissioner's Office. An accurate log of the contents of the tanks must be recorded. This log must be completed by the Certificate of Fitness holder. This record should include the amount of fuel sold each day and the amount of fuel in the tank. The tanks must be inspected daily. They should be checked for defective equipment and leaks. If any leaks or defects are discovered, the P-15 C of F holder must notify the licensed maintenance company immediately. A record of each inspection and all repairs must also be recorded in the log. Depending on the location and the product, the tank may be installed above or below ground level. Each single wall steel tank must be precision tested every 5 years, before a Fire Department representative. A functionality test of the motor fuel leak detection system must be conducted every two years under the supervision of a W-16 certificate of license holder. Fire extinguishing systems must be tested at least once every 5 years.

Individual underground storage tanks shall not exceed a capacity of 12,000 gallons. The capacity of an aboveground tank shall not exceed 4,000 gallons. The aggregate capacity at a facility in both aboveground and underground tanks shall not exceed 40,000 gallons.

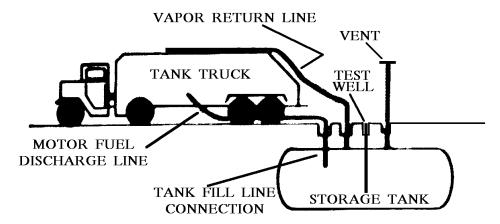
Tank trucks are used to transfer motor fuel into the storage tanks. The motor fuel might be transferred by gravity and/or by pump pressure (diesel only) from the tank truck into the storage tank. The Certificate of Fitness holder should observe the filling of the storage tanks on the premises. The Certificate of Fitness holder must ensure the fill boxes are free of products after the delivery is completed. The motor of the tank truck should be shut off while making the transfer, unless the transfer pump is in use.



Chock blocks should be placed under the wheels of the truck. The chock blocks prevent the truck from moving.

The Certificate of Fitness holder make sure that the vapor return line (vapor recovery stage I) is securely connected to the storage tank and the tank truck. The vapor return line prevents the flammable vapors from escaping into the atmosphere. The motor fuel discharge line must also be checked to make sure that it is securely connected to the tank truck and the storage tank. If any leaks are noticed the transfer

should be stopped immediately. The defects or the leaks must be repaired before transferring any more motor fuel into the storage tank. The transfer of motor fuel from a tank truck to a storage tank is shown below.



It is the Certificate of Fitness holder's responsibility to ensure that the fill boxes are clear of product and the covers are properly closed and secured.

2.2.1 Transfer of motor fuel from tank truck to storage tank

A test well or gauge line on the storage tank allows the attendant to determine how much fuel is in the storage tank. The Certificate of Fitness holder and the driver making the delivery are both responsible to be sure that the test well connection is closed while filling the tanks. The test well may not be opened to speed up the filling of the storage tank. It must remain closed to make sure that no flammable vapors escape into the atmosphere. The test well may only be used to determine the amount of motor fuel in the storage tank.

The Certificate of Fitness holder must know the layout of the fuel storage system. The location of the test well, the fill line, the vent line, and the product line to the dispensers must be known. The Certificate of Fitness holder should know how to use the test well and measuring stick to determine the amount of motor fuel in a storage tank. The measuring stick is used in the same way a dipstick is used to determine the level of oil in an automobile engine. First, the measuring stick must be wiped clean. The stick is then inserted into the test well. The measuring stick is then removed and read. The stick is read by comparing the level of fuel on the stick to the measurement marks on the stick. This method allows the Certificate of Fitness holder to estimate the amount of fuel in the tank. The Certificate of Fitness holder must know this information to make sure that the tank is not overfilled accidentally. An operating manual containing emergency procedures, and operating procedures (including the operation of the suppression systems) must be maintained in the control booth. All tanks servicing the fire suppression system must have gauges, which shall be positioned so as to be easily read from grade.

2.3 Dispensing Motor Fuel

Fuel is dispensed into a customer's vehicle using a fuel pump. These pumps are usually powered by electricity. All of the pumps are connected to an electrical circuit breaker. The breaker allows the pumps to be quickly shut off in case of an emergency. The fuel is pumped through a hose when filling the vehicle. The maximum acceptable length of the dispensing hose for automotive service stations is 18 feet. Never attempt to use a longer hose. Instead move the vehicle closer to the dispenser. Marinas may have longer hoses if they are approved by the Fire Commissioner.

The pump has a dispensing control device installed. The control device is usually a lever installed next to a nozzle holding bracket. The control device may be turned on only when the dispensing nozzle is taken out of its holding bracket. It may be shut off when the dispensing nozzle is placed back into the holding bracket. No attempt should be made to bypass this control device.



The nozzle must be placed back into holding bracket after use. **The hose and nozzle must never be left laying on the ground**. If the hose and nozzle are on the ground they are exposed to physical damage. This damage may result in leaks and malfunctions of the system. Keeping the nozzle in the holding bracket reduces the risk of the hose being damaged. The hose and nozzle must always be replaced in the holding bracket when not in use. The length of the dispensing hose shall be such that at least 1 inch clearance between the hose and the ground is maintained when the nozzle is rested on its bracket.

Before pumping motor fuel into a vehicle the nozzle must be grounded. This is done by touching the nozzle against the steel bumper or chassis of the car. Grounding eliminates static electricity. Static electricity has the potential to cause a spark when pumping the motor fuel. A single spark may ignite the gasoline vapors. Grounding makes sure that a fire or explosion does not occur while dispensing the motor fuel. The vehicle's motor must always be turned off before fuel is pumped into the vehicle's tank.

In some service stations a vapor recovery system is installed. This system is designed to capture the vapors that escape when dispensing motor fuel. These vapors are potentially dangerous. They may be ignited by sparks or open flames. A shroud is installed over the nozzle. This shroud draws the vapors into a hose. The hose is connected to the storage tank. If the vapor recovery system is installed the Certificate of Fitness holder must make sure that it is working correctly.

When the service station is located inside a building fuel vapors may accumulate. If the vapors are ignited they may cause an explosion. In order to prevent an explosion the service station must be well ventilated. The Certificate of Fitness holder must make sure that the area is well ventilated. The area may be ventilated using an exhaust system. The system must always be in good working order. The ventilation system is designed to automatically operate before the fuel is pumped into the vehicle. An automatic control device will not allow the pump to function unless the exhaust system is working. No attempt should be made to bypass this control device. Any defects in the system must be repaired as soon as they are noticed. No attempt to pump fuel may be made when the exhaust system is not working.

2.3.1 Approved portable containers

ONLY the P-15 Certificate of Fitness holder is allowed to pump motor fuel into an UL approved portable container. The containers with an individual capacity must not greater than 2½ gallons (for Marine use, a 5½ gallons container is allowed). Motor fuel must never be dispensed into glass or other containers made of unapproved material and construction. The container must have a tight closure with screwed or spring-loaded cover so designed that the contents can be dispensed without spilling. The contents of the container must be clearly marked on the side of the container. A hose nozzle valve used for dispensing liquid motor fuel into a portable container shall be in compliance with the requirements and be manually held open during the dispensing operation.

Permits to transport motor fuel in a portable container larger than 2.5 gallons shall be required. Such permits shall be issued to a particular vehicle or marine vessel for such transportation. The P-15 certified attendant shall not dispense liquid motor fuel into a portable container in quantities requiring a permit unless the P-15 certified attendant verifies that the customer possesses all such permits.

Liquids shall not be dispensed into portable tanks or cargo tanks. Portable containers shall not be filled while located inside the trunk, passenger compartment or truck bed of a vehicle or upon a watercraft. This is to make sure that no motor fuel is accidentally spilled into the trunk of the vehicle. No motor vehicle, motorcycle or watercraft shall be fueled from a portable container while inside a building or structure.

Examples of an approved gasoline container is shown below:





PART 3. SUPERVISION, RECORDS AND REPORT

The dispensing of liquid motor fuel at an automotive liquid motor fuel-dispensing facility shall be conducted under the supervision of a P-15 Certificate of Fitness (C of F) holder. The function of this person while motor fuels are being dispensed shall be to supervise, observe and control the dispensing of motor fuel into vehicles; provided, however, that nothing in this section shall be interpreted or construed to prohibit this attendant from engaging in activities directly related to the sale of motor fuel, such as the collection of money or processing of credit cards.

Persons dispensing motor fuel at a self-service motor fuel-dispensing facility shall hold a valid driver's license or be at least 18 years of age. The P-15 certified attendant or other facility personnel may require any member of the public to produce evidence of same.

It shall be unlawful to smoke, use or maintain an open flame in areas where fuel is dispensed. The engines of vehicles being fueled shall be shut off during fueling. Electrical equipment shall be installed, operated and maintained in accordance with the Electrical Code.

Approved emergency controls shall be provided. Dispenser operating instructions shall be conspicuously posted in approved locations on every dispenser and shall indicate the location of the emergency controls. An approved emergency procedures sign shall be provided and posted.

3.1 Self-Service Motor Fuel-Dispensing Facilities

In these service stations the customers pump motor fuel into their fuel tanks. Although the Certificate of Fitness holder does not pump the fuel for the customer, he/she must be on the premises while the self service station is open for business. The Certificate of Fitness holder must observe the dispensing of motor fuel into the customers' tanks. Any unsafe dispensing procedures must be stopped immediately. For example, motor fuel should be pumped only into approved containers by the Certificate of Fitness holder. The Certificate of Fitness holder must know how to operate the emergency pump shut off breaker. This breaker is designed to shut down the power supply to the fuel pumps. This is the first thing the Certificate of Fitness holder should do in the case of a fire.

The P-15 C of F holder's primary function shall be to supervise, observe and monitor the dispensing of fuel. The P-15 C of F holder shall:

- (a) prevent the dispensing of fuel into containers that do not comply with the requirements of FDNY,
- (b) control sources of ignition,
- (c) take immediate action upon an accidental spill or release,
- (d) be ready to use a portable fire extinguisher,
- (e) activate the fixed fire extinguishing system.

Approved self-service devices, equipment and systems such as, but not limited to, card- operated and remote-preset types, are allowed at automotive liquid motor fuel-dispensing facilities. The P-15 C of F holder shall set the dispensing devices in the "off"

position when not in use if such dispensing device can be activated without the P-15 C of F holder's knowledge.



The nozzle must be provided WITHOUT a latch-open device in a self-serving motor fuel station.

(1) Control area (control booth)

A control area shall be located on the premises of every self-service automotive liquid motor fuel-dispensing facility. The control area shall be an interior or exterior enclosure to which the public has no access.

The P-15 C of F holder shall be present within the control area (kiosk) while dispensing operations are conducted. The control booth shall be kept clean and orderly. The glass panels of the control booth shall be kept clean and unobstructed at all times. The P-15 C of F holder stationed therein shall have a full, unobstructed clear view of dispensing operations by using mirrors and/or an approved closed-circuit television. The "clear" view provided by a closed-circuit television installation shall mean that the image on the monitor shall be of such brightness and resolution as to allow ready identification of individuals and easy observation of activities at all times of day. The P-15 C of F holder must know how to use the two-way voice communication system to provide contact between the control area and each self-service dispensing island. Constant communication must occur between the attendant in the control booth and the dispensing islands by the communication system.

An example of the closed-circuit television



3.2 Fleet Motor Fuel-Dispensing Facilities

The owner of fleet automotive liquid motor fuel-dispensing facilities shall provide, and be accountable for, daily site visits, regular equipment inspection, and maintenance. Dispenser operating instructions shall be conspicuously posted in approved locations on every dispenser and shall indicate the location of the emergency controls.

An approved emergency procedures sign, shall be posted in a conspicuous location and shall read:

IN CASE OF FIRE, SPILL OR RELEASE

- 1. USE EMERGENCY PUMP SHUTOFF
- 2. ACTIVATE THE FIRE EXTINGUISHING SYSTEM PROTECTING THE FLAMMABLE LIQUID MOTOR FUEL DISPENSING AREA. (where applicable) FIRE SUPPRESSION EMERGENCY CONTROL LOCATED (indicate location)
- 3. NOTIFY THE FIRE DEPARTMENT (CALL 911)

FACILITY ADDRESS (indicate address, with cross street reference).

A telephone not requiring a coin to operate or other approved, clearly identified means to notify the department shall be provided at the facility in an approved location.

Dispensing equipment used at fleet automotive liquid motor fuel-dispensing facilities shall comply with one of the following:

- 1. Dispensing devices shall be programmed or set to limit uninterrupted liquid motor fuel delivery to not more than 25 gallons and require a manual action to resume delivery.
- 2. For other than flammable liquid motor fuel, the amount of liquid motor fuel being dispensed shall be limited in quantity by a preprogrammed card as approved.

3.3 Inventory Control for Underground Tanks

(1) Daily inventory records

Accurate daily inventory records shall be maintained and reconciled for underground liquid motor fuel storage tanks for indication of possible leakage from tanks and piping. Inventory reconciliation shall be in accordance with the regulations of the New York State Department of Environmental Conservation as set forth in 6 NYCRR Part 613. The records shall be kept at the premises and be made available for inspection by any representative of the department. Records shall include daily reconciliation between sales, use, receipts and inventory on hand. Where there is more than one system consisting of tanks serving separate pumps or dispensers for a product, the reconciliation shall be maintained separately for each tank system. A consistent or accidental loss of product shall be immediately reported to the commissioner.

(2) Maintenance log book.

A maintenance log shall be kept on the premises for inspection by any Department representative. Such log shall list all P-15 certified attendants and other persons on the premises who hold certificates of fitness, with their numbers and expiration dates. Entries shall be made in such log book of the daily inspections required by this section, any maintenance or repair of any system, and any fires, spills or other unusual occurrences.

(3) Daily inspections.

The P-15 C of F holder shall conduct an inspection of the facility **at least on a daily basis**, and document such inspection in the maintenance log book. The inspection shall verify that:

- (A) The fire extinguishing system is properly pressurized, nozzles are clear and unobstructed, and heat detectors are undamaged and unobstructed.
- (B) Portable fire extinguishers have been serviced and have adequate pressure.
- (C) The fire extinguishing system remote manual pull station and the pump shutdown are clear of obstructions.
- (D) Leak detection systems and other alarms are in good working order.
- (E) Emergency procedures signage is posted, unobstructed and legible.
- (F) Required lighting is in good working order.
- (G) Any mirrors and/or approved closed-circuit television used to monitor dispensing operations are in good working order.
- (H) The voice communications system is in good working order.

Example of the maintenance log book

NYC Daily Inspection Log	Address	Month
--------------------------	---------	-------

DATE	FSS CYLINDERS PRESSURE	EMERGENCY SHUT-OFF SWITCHES & BEACON LIGHT	SENSORS & NOZZLES	EMERGENCY RESPONSE SIGNAGES	ILLUMINATION LIGHTS	PORTABLE EXTINGUISHERS	INTERCOM	MIRRORS /CCTV	COMMENTS
1									
2									
3									
4									
5									
6									
7									
8									
9									
10									
11									
12									
13									
14									
15									
16									
17									
18									
19									
20									
21									
22									
23									
24									
25									
26									
27									
28									
29									
30									
31									

3.4 Inspections and Tests Records

Records of all inspections and testing shall be kept in a bound log book or other approved recordkeeping, maintained on the premises for a minimum of 5 years, and made available for inspection by a representative of the department.

Automatic-closing emergency shutoff valves (shear valves) shall be checked not less than once per year by manually tripping the hold-open linkage. In addition, the leak detection system shall be inspected daily for proper operation and tested at least once every 2 years by a person holding a certificate of license. Such test shall confirm that all leak detection equipment and associated alarms are in good working order.

3.5 Reporting of Spills and Discharges

The results of any inventory record, test or inspection which shows a facility is leaking must be reported to Bulk Fuel Safety Unit of FDNY and Department of Environmental Conservation (DEC) within 2 hours of the discovery.

All petroleum spills that occur within New York State (NYS) must be reported to the NYS Spill Hotline (1-800-457-7362) within 2 hours of discovery, except spills which meet **ALL of the following criteria**:

- 1. The quantity is known to be less than 5 gallons; and
- 2. The spill is contained and under the control of the spiller; and
- 3. The spill has not and will not reach the State's water or any land; and
- 4. The spill is cleaned up within 2 hours of discovery.

A spill is considered to have not impacted land if it occurs on a paved surface such as asphalt or concrete. A spill in a dirt or gravel parking lot is considered to have impacted land and is reportable.

More details on notification and reporting requirements can be found in the document posted by the Department of Environmental Conservation (http://www.dec.ny.gov/docs/remediation_hudson_pdf/1x1.pdf). (The spill responses can be referred to http://www.dec.ny.gov/chemical/8692.html)

PART 4. SAFETY REGULATIONS AND FIRE CONTROL

4.1 Labeling and Signage


4.1.1 Color coding and symbols of fill ports (DEC613.3(b)(2), DEC613.3(b)(3))

The owner or operator must permanently mark all fill ports to identify the product inside the tank. These markings must be consistent with the color and symbol code of the American Petroleum Institute which follows. The colors to be used are:

(i)	High gasoline	Red		
(ii)	Middle gasoline	Blue		
(iii)	Lower gasoline	White		
(iv)	High unleaded gasoline	Red w/white cross		
(v)	Middle unleaded gasoline	Blue w/white cross		
(vi)	Lower unleaded gasoline	White w/black cross		
(vii)	Vapor recovery	Orange		
(viii)	Diesel	Yellow		
(ix)	#1 fuel oil	Purple w/yellow bar		
(x)	#2 fuel oil	Green		
(xi)	Kerosene	Brown		

The symbols to be used are:

- (ii) a circle for gasoline products and vapor recovery lines;
- (iii) hexagon for other distillates; and
- (iv) a border must be painted around fuel products containing extenders such as alcohol. The border will be black around a white symbol and white around all other colors.



4.1.2 Warning signs

(1) Control area sign.

A durable metal sign that reads as follows shall be posted in plain view within the control area:

Emergency Procedures:
Shut off product pumps.
Direct vehicle occupants to exit vehicles and leave area immediately.

Keep all persons away from the area. Manually activate fire extinguishing system. Notify the Fire Department (Call 911).



The view of the sign should not be obstructed.

(2) Dispensing area signs and instructions.

Durable warning signs shall be conspicuously posted on or immediately adjacent to each dispenser in the fuel-dispensing area and shall state the following:

- 1. It is illegal and dangerous to fill unapproved containers with fuel.
- 2. Smoking is prohibited.
- 3. The engine shall be shut off during the refueling process.
- 4. Portable containers shall not be filled while located inside the trunk, passenger compartment, or truck bed of a vehicle.
- 5. It is unlawful for customers to fill portable containers. See attendant for assistance.

Dispenser operating instructions shall be conspicuously posted in approved locations on every dispenser and shall indicate the location of the emergency controls.



4.1.3 No-Smoking sign

Motor fuels are flammable and easily ignited. For this reason no smoking is permitted anywhere on the premises. This applies to customers as well as employees.

The material should be made of heavy cardboard stock or other approved durable material for indoor locations. For outdoor locations, or indoor locations where the signs may be exposed to conditions that will accelerate deterioration, metal or other approved durable material that is water-resistant. The signs must be posted indicating that no smoking is permitted on the premises and must include procedures to be followed in case of a fire emergency. An example of a No Smoking sign is shown below:



There will be no servicing or repair of motor vehicles in areas used for dispensing. Safety regulations must be posted in visible locations in the gas station. A sign displaying the name and address of the owner of service station must be displayed in a visible location. This sign must also give the name of the person responsible for testing the fuel dispensing system. Phone numbers where these people can be reached 24 hours a day, 7 days a week must be included on the sign. The Certificate of Fitness holder must make sure that this sign is visible at all times.

4.2 Control of Ignition, Brush and Debris

Motor fuel should never be used to wash or clean automobile engines. This is extremely dangerous as the motor fuels are easily ignited by the heat generated by the engine.

Oily rags are also a potential fire hazard. The oily rags may be easily ignited by a spark or an open flame. Oily rags used in the service station should be stored in a listed disposal container. This container should have a self-closing lid. Oily rags should be replaced daily with clean rags. This container should not be stored close to any possible sources of ignition. All oil drained from vehicles must be stored in tanks or drums. These tanks and drums should be stored outdoors. The oils are combustible and should not be exposed to sparks or open flames. They must be removed only by an approved liquid waste removal agency. Never dump any of these oils into a sewer, stream or anywhere on the property. Severe penalties will be levied against anyone who illegally dumps waste oil. The booth and dispensing islands must be kept clean

and orderly access to the controls in the booth and pumps on the islands must be kept clear and unobstructed by equipment, merchandise or litter.

Smoking materials, including matches and lighters, must not be used within 20 ft of areas used for fueling, servicing fuel system of internal combustion engines, or receiving or dispensing of motor fuel liquids. The P-15 must prevent the dispensing of gasoline, diesel or other motor vehicle fuel into any fuel tank of a vehicle which has not have had the engine shut off or into any fuel tank, or other means of dispensing if the customer is smoking. The motors of all equipment being fueled must be shut off during the fueling operation except for emergency generators, pumps and so forth, where continuing operation is essential.

Brush, grass, vines or other vegetation and combustible waste shall be kept not less than 10 feet from the tank and dispensing location.

4.3 Emergency Procedure

The Certificate of Fitness holder must know where all control devices and fire extinguishers are located in the station. The Certificate of Fitness holder should know how to operate the control devices and extinguishers in emergency situations.

An approved, clearly identified and readily accessible emergency disconnect switch shall be provided at an approved location, to immediately shut down the transfer of fuel to the fuel dispensers in the event of a fuel spill or other emergency. An emergency disconnect switch for exterior fuel dispensers shall be located within 100 feet of, but not less than 20 feet from, the fuel dispensers. For interior fuel-dispensing operations, the emergency disconnect switch shall be installed at an approved location. An approved sign shall be posted on or immediately adjacent to such devices and shall read: EMERGENCY FUEL SHUTOFF. Such emergency disconnect switches shall be of a type that is reset manually.

If a fire occurs within the service station, the Certificate of Fitness holder must activate the fire suppression system FIRST and then the pump will be also automatically shut off to stop the dispensing of motor fuel. The Fire department/911 should be notified immediately. Efforts should be made to extinguish the fire with the approved fire extinguishing materials. Approved materials include sand pails, ansul powder and CO_2 fire extinguishers. These steps may prevent a major explosion.

The Certificate of Fitness holder should know how to operate the fire extinguishing systems for the fuel pumps. The system is designed to activate automatically in case of emergency. The system can also be operated manually. The primary method is to pull the lever on the **Manual Control Box**. If the manual pull lever does not function, the attendant should **pull the pin on the nitrogen cylinders** that are located in or near the booth.



A telephone call to the Fire Department shall be followed upon noticing an emergency. The Fire Department should always be notified in case of a fire and a large spill of fuel (e.g. equal to or more than 5 gallons).

The Certificate of Fitness holder should pour sand or other absorbing material on a motor fuel spill to stop the flow and soak up the fuel on pavement. "Speedy Dry" (like cat litter) is commonly used to contain and soak up motor fuel spills. Not all absorbents can make petroleum nonflammable. The area should then be cleaned up using approved materials. Brooms can be used to sweep up the absorbent material and put it into buckets, garbage cans or barrels. Remember to control ignition sources. If a large spill or leak occurs (e.g. more than 5 gallons), the local Fire Department must be notified immediately. If the fire suppression system or portion of the fire suppression system has been discharge or is inoperative, it must be the responsibility of the attendant to ensure that the Fire Department is notified.



4.4 Fire Extinguishers

Approved portable fire extinguishers with a minimum rating of 40-B:C shall be provided and located such that an extinguisher is not less than 20 feet but not more than 75 feet from pumps, dispensers or storage tank fill-pipe openings. In addition to the portable fire extinguishers required to be provided in the dispensing area, 2 portable fire extinguishers with at least a 40-B:C rating shall be provided within the control booth.

Fire extinguishers must be used in accordance with the instructions painted on the side of the extinguisher. They clearly describe how to use the extinguisher in case of an emergency. The Certificate of Fitness holder should become familiar with the instructions for the extinguisher at his/her work site. When it comes to using a fire-extinguisher just remember the acronym P.A.S.S. to help make sure you use it properly. P.A.S.S. stands for Pull, Aim, Squeeze, Sweep. An example of these instructions is depicted in the picture.

All fire extinguishers must be installed so that the top of the extinguisher is not more than 5 ft above the floor and the clearance between the bottom of the extinguisher and the floor is not less than 4 in. In other words, **no fire extinguisher is allowed to be**

on the floor.



- (1) The top of the fire extinguishers must not be more than 5 ft above the floor.
- (2) The fire extinguishers must be accessible and unobstructed.



The bottom of the extinguisher must be at least 4 in above the floor.

4.4.1 <u>Different types of fire extinguishers</u>

The Certificate of Fitness holder must be familiar with the different types of fire extinguishers available at the work site. The Certificate of Fitness holder must know how to operate the extinguishers in a safe and efficient manner. The Certificate of Fitness holder must also know the difference between the various types of extinguishers and when they may be used. A description of the classes of fires and the appropriate extinguishers are described below.

Class A fires are caused by ordinary combustible materials (such as wood, paper, and cloth). To extinguish a Class A fire, these extinguishers utilize either the heat-absorbing effects of water or the coating effects of certain dry chemicals.

Class B fires are caused by flammable or combustible liquids and gases such as oil, gasoline, etc. To extinguish a Class B fire, the blanketing-smothering effect of oxygen-excluding media such as CO₂, dry chemical or foam is most effective.


Class C fires involve electrical equipment. These fires must be fought with fire extinguishers that do not conduct electricity. Foam and water type extinguishers must not be used to extinguish electrical fires. After shutting off the electrical equipment, extinguishers for Class A or B fires may be used.

Class D fires are caused by ignitable metals, such as magnesium, titanium, and metallic sodium, or metals that are combustible under certain conditions, such as calcium, zinc, and aluminum. Generally, water should not be used to extinguish these fires.

A multi-purpose dry chemical fire extinguisher may be used to extinguish more than 2 Classes fires. Examples of some fire extinguishers are shown below.



Symbols may also be painted on the extinguisher. The symbols indicate what kind of fires the extinguisher may be used on. Examples of these symbols are shown below.



Fire Extinguisher Identification Symbols

The symbol with the shaded background and the slash indicates when the extinguisher must not be used. The C of F holder must understand these symbols. All fire extinguishers should be kept in good working order at all times.

4.4.2 Fire extinguisher inspections

MONTHLY

The portable fire extinguishers are required to be <u>checked monthly</u>. The owner of the business is responsible to select a person to do a monthly inspection. This monthly inspection is called a "quick check".

The **QUICK CHECK** should check if:

- (1) the fire extinguisher is fully charged;
- (2) it is in its designated place;
- (3) it has not been actuated or tampered with;
- (4) there is no obvious or physical damage or condition to prevent its operation.

The information of the monthly inspection record must include the date of the inspection, the name/initials of the person who did the inspection. This monthly quick check record must be kept on the back of the PFE tag or by an approved electronic method that provides a permanent record.

ANNUALLY

At least <u>annually</u> all Portable Fire Extinguishers must be checked by a W-96 Certificate of Fitness holder from FDNY approved company. After each annual inspection W-96 COF holder will replace the PFE tag. The information of the annual inspection record must be indicated on the new PFE tag.

4.4.3 Portable fire extinguisher tags

Installed portable fire extinguishers must have an FDNY standard PFE tag affixed. This tag will have important information about the extinguisher. By November 15, 2019, all portable fire extinguishers must have the new PFE tags. The FDNY will only recognize new PFE tags and will be issuing violations to business that have PFE installed without a proper tag.

The color of the fire extinguishers may be changed by the FDNY every few years. The FDNY recommends two ways to verify the tag's legitimacy:

1. Hologram:

A real hologram strip shown on the tag is 3 inches long by ¼ inch wide. Counterfeit tags will NOT have a high quality silver hologram. The hologram on a counterfeit tag will NOT change color as it is moved against the light.

2. QR code

IF you scan the QR code, it should direct you to the updated FDNY approved fire extinguisher company list. You can use the company list to verify if the company printed on the list is currently approved by the FDNY.

If your PFE tags cannot be verified via these two methods, contact your supervisor. If you suspect your PFE is a counterfeit, contact FDNY immediately by e-mail: Tags.Decal@fdny.nyc.gov



PFE tag (This tag is released for 2021-2023)

Fire Department also issues standard outdoor fire extinguisher tags. If the fire extinguishers may be placed outdoors, the COF holder should ask the fire extinguisher suppliers to provide the outdoor fire extinguisher tags for the fire extinguishers.

The special features of the outdoor tags:

- 1. The material is durable and tear-resistant
- 2. Different printings:
 - On the back of the tag, the series number will contain a "D" letter; AND/OR
 - On the front of the tag, an "O" is printed on the top of the tag (this feature may not be on ALL outdoor tags)



Outdoor PFE tags

4.5 Fire Extinguishing System

Where flammable liquid motor fuel is dispensed at an automotive liquid motor fueldispensing facility, the dispensing area shall be provided with a dry chemical fire extinguishing system designed, and the following requirements must be met:

- 1. The fire extinguishing system shall be designed to provide overhead protection of the dispenser area encompassed by a circle formed by the fully extended hose and nozzle on each fuel dispenser and both ends of the dispenser island.
- 2. The extinguishing agent containers shall be equipped with indicators to show whether the system is fully charged. Indicators shall be positioned to be easily read from grade.
- 3. The installation, alteration, testing and repair of the fire extinguishing system, including any maintenance or modification of the system, shall be performed by a person possessing a master fire suppression piping contractor license issued by the New York City Department of Buildings and certified in the installation, operation and maintenance of the specific fire extinguishing system.
- 4. Dispensers shall not be operated when the fire extinguishing system has discharged or is inoperative, except as authorized in writing by the department. The motor fuel-dispensing facility P-15 C of F holder shall immediately notify the department of system discharge or inoperability.
- 5. A performance test of the fire extinguishing system shall be performed at the time of installation in accordance with the approved design and installation documents, and such procedures as may be prescribed by the commissioner. Fire extinguishing systems shall be tested at least once every 5 years from the date of the first test of the initial installation. The test shall be in accordance with procedures prescribed by the commissioner.
- 6. Fire extinguishing systems at fleet vehicle automotive liquid motor fueldispensing facilities shall be monitored by an approved central station company.

PART 5: LITHIUM-ION BATTERY SAFETY

Lithium-ion safety

Lithium-ion batteries are rechargeable batteries found in electric bikes, scooters, cars, laptops, tablets, phones, and many other common household devices.

Lithium-ion battery fires have caused deaths, serious injuries, and devastating damage to property around the city. It's important to follow rules for safe storage, charging, and disposal for these types of batteries.

If you own a lithium-ion powered device or plan to buy one, the FDNY has important safety tips that you should follow. These tips apply to all devices powered by lithium-ion batteries, including phones, tablets, laptops, ecigarettes, toys, high-tech luggage, and even robotic vacuum cleaners.

Immediately stop using or charging battery and call 911 if you notice:

- Fire or Smoke
- Overheating
- Odd noises
- Leaking
- Change in color or shape
- Strange smell

ALWAYS:

purchase and use devices certified by a Nationally Recognized Testing

Laboratory (NRTL).



- follow the manufacturer's instructions for:
 - charging and storage.
 - correct battery, cord, and power adapter
- keep exit path clear at all times.
- plug directly into a wall electrical outlet for charging.
- keep batteries and devices at room temperature.
- store and/or charge batteries away from anything flammable.
- keep away from heat sources.
- bring batteries to a **NYC Battery** Recycling Center. Visit nyc.gov/batteries for more information.

In the event of a Fire, Leave and CLOSE the door. Call 911 once you are in a safe location.
This book is provided to the public for free by the FDNY.

NEVER:

- use aftermarket batteries or chargers.
- use damaged or altered batteries
- plug into a power strip or overload an outlet.
- overcharge or leave battery charging overnight.
- charge a battery or device under your pillow, on your bed, or near a couch.
- leave e-bikes or e-scooters unattended while charging.
- block your primary way in or out of a room/space with e-bikes, escooters, wheelchairs, etc.
- place batteries in Trash or Recycling bin. It is ILLEGAL. Visit nyc.gov/batteries for disposal locations and information.

Charging Lithium Ion

Lithium-ion batteries do not have to be fully charged; partial charge is the most suitable.

When **charging more than five (5)** personal mobility devices or their removable batteries, it must be in a **dedicated room with ventilation** and a self-closing door.

For a total battery capacity of 20 kilowatt-hours (kWh), a 2-foot separation between charging batteries is required. For a total battery capacity up to 50 kWh, a 3-foot separation is needed.

Chargers must only be used with a compatible battery pack. The original equipment manufacturer (OEM) charger interplays with the battery pack using the battery management system (BMS). The wrong battery/charger combination may not work safely. For example, the 100% cutoff to prevent overcharging, which damages batteries, may not work which can easily create hazardous conditions such as fires, explosions and/or injuries.

Always check with the manufacturer or retailer of the personal mobility device, an authorized repair shop or a testing laboratory such as Underwrites Laboratories (UL) to see if replacement is recommended or listed and safe for use with that device. Using unauthorized parts, including batteries and/or chargers, may cause damage, fire and possibly void your warranty.

Extinguishing Lithium-ion

Water may not prevent a battery from burning and spreading. Battery cells are known to explode and quickly spread to another battery. It can spread to another devices.



Fire Extinguishers
do not work
on lithium-ion batteries fires.

Unexpected Re-ignition.

Reignition is common. Lithium-Ion Batteries are known to unexpectedly reignite (without warning) minutes, hours and even days after all visible fire has been put out.

Lithium-ion batteries can enter an uncontrollable, self-heating state. This can result in the release of gas, cause fire and possible explosion.

These batteries may continue to generate heat even when there is no visible sign of fire. Once heat reaches a certain level fire may reignite on the battery and surrounding area.

