# Community Health Profiles


New York City Department of Health and Mental Hygiene

SECOND EDITION - 2006













### Community Health Profile, Second Edition: Sunset Park

New York City is the most diverse city in the U.S. — a fact reflected in the distinct character of each neighborhood. The second edition of the Community Health Profiles uses **Take Care New York** (TCNY), the city's health policy, to examine preventable causes of illness and death in all of NYC's 42 neighborhoods. This report updates the 2002 profile (available at nyc.gov/health) by providing more recent and time-trend data, and a greater variety of health statistics. Key health issues in Sunset Park include:

- Sunset Park residents are less likely to have a regular doctor than those in New York City overall (page 5).
- More than half of adults in Sunset Park report that they do no physical activity (page 7).
- The percent of adults without health insurance increased by more than 50% in Sunset Park between 2002 and 2004, and foreign-born residents in this community are less likely to be insured than those born in the U.S. (page 14).

**Methods:** While this report provides important information, it is not intended to be an exhaustive examination of the health of Sunset Park residents, as not all health problems and their causes could be covered. Only statistically significant findings are discussed in the text. For complete information on methods, see Technical Notes (page 15).

## Sunset Park at a Glance

Age

### Population

Total number of people living in Sunset Park in 2000: People in Sunset Park are slightly younger than in New York City overall

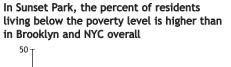
2000:		Sunset Park	Brooklyn	NYC	
420 400	0-17 years	27%	27%	24%	
120,400	18-24 years	12%	10%	10%	
	25-44 years	34%	31%	33%	
	45-64 years	19%	21%	21%	
	65+ years	8%	11%	12%	

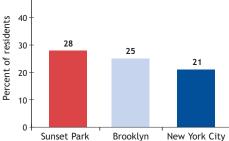
### Education

Sunset Park residents aged 25 and older have completed fewer years of education than those in Brooklyn and NYC overall

	Sunset Park	Brooklyn	NYC
Up to 8th grade	26%	13%	12%
Some high school, no diploma	21%	18%	16%
High school diploma	25%	27%	25%
Some college, no degree	15%	20%	20%
College graduate	13%	22%	27%


#### Poverty

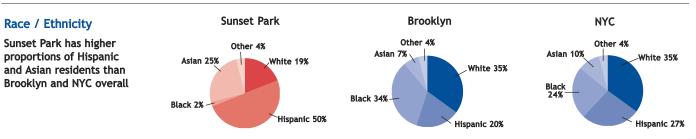




### Foreign-born

The percent of Sunset Park residents born outside the U.S. is higher than in Brooklyn and NYC overall





Data Source: U.S. Census 2000/NYC Department of City Planning

## Take Care Sunset Park



In 2004, the Health Department created a citywide health policy called **Take Care New York** (TCNY) to help improve the health of New Yorkers. TCNY identifies 10 key areas that cause significant illness and death but can be improved through intervention by individuals, health care providers, government agencies, and other organizations.

This report examines how well Sunset Park residents are doing on health indicators for each of the 10 TCNY goals. It examines areas in which the community is a health leader, as well as areas that need improvement. The TCNY report card below shows where Sunset Park ranks among all 42 New York City neighborhoods. (See Technical Notes for information about how neighborhoods were defined and ranked.)

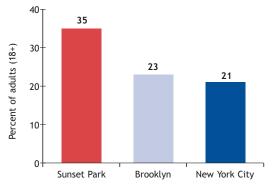
### Take Care New York report card Sunset Park ranks as average on most indicators when compared to the 41 other NYC neighborhoods

		Below Average (bottom 10)	Average (middle 22)	Above Average (top 10)
Та	ke Care New York Goals			
1	Have a regular doctor	$\checkmark$		
2	Be tobacco-free		$\checkmark$	
3	Keep your heart healthy		$\checkmark$	
4	Know your HIV status		$\checkmark$	
5	Get help for depression		$\checkmark$	
6	Live free of alcohol and drugs		$\checkmark$	
7	Get checked for cancer	$\checkmark$		
8	Get the immunizations you need	i 🗸		
9	Make your home safe and health	ıy	$\checkmark$	
10	Have a healthy baby		$\checkmark$	

### How Residents Rate Their Own Health

### **Overall health**

More than 1 in 3 adults in Sunset Park report being in fair or poor health



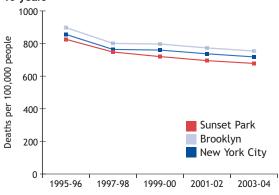
Percents are age-adjusted. Data Source: NYC Community Health Survey 2002-03-04 People are good at rating their own health. In general, when asked to rate their general health as excellent, very good, good, fair, or poor, those who say "fair" or "poor" are more likely to have health problems than those who report better health.

In Sunset Park, residents are more likely to consider themselves in fair or poor health (35%) than those in Brooklyn (23%) and in New York City overall (21%).

## **Overall Death Rates in Sunset Park**

### **Death rates**

In Sunset Park, death rates have decreased in the past 10 years  $% \left( {{{\mathbf{x}}_{i}}} \right)$ 



Rates are age-adjusted.

Data Sources: Bureau of Vital Statistics, NYC DOHMH, 1995-2004; U.S. Census 1990 and 2000/NYC Department of City Planning

The death rate in Sunset Park has decreased by more than 15% in the past decade, mirroring the rate drop in New York City overall.

In 2003-2004, the average annual death rate in Sunset Park was 10% lower than in Brooklyn and similar to the rate in New York City overall (678/100,000 vs. 754/100,000 in Brooklyn and 718/100,000 in NYC). Throughout this profile, cause-specific death rates are provided for TCNY goals.

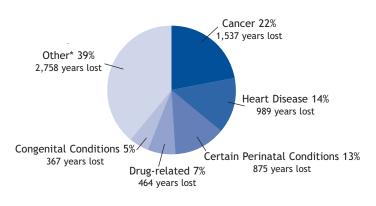
**Line graphs.** All time-trend data are presented as annual averages with 2 or 3 years of data combined. For example, in this graph, the first point on each line represents the average annual death rate for 1995 and 1996 combined.

### Premature death

People who die before age 75 can be thought of as dying early, or prematurely. If a person dies early, their years of potential life lost (YPLLs) can be calculated by subtracting their age at death from 75 years to get a measure of premature death.

The causes of premature death differ across communities. The primary cause of premature death in Sunset Park is cancer, as well as in both Brooklyn and New York City overall.

### Top 5 causes of years of potential life lost



Cancer causes the most years of potential life lost in Sunset Park

\*Other includes HIV-related (4%), Homicide (4%), Accidents (3%), Pneumonia and Influenza (2%), Suicide (2%), and Other (24%).

Data Source: Bureau of Vital Statistics, NYC DOHMH, 2002-04

### Death before age 75

The 2003-2004 average annual death rate for people younger than 75 years in Sunset Park ranks 19th among 42 NYC neighborhoods



Data Sources: Bureau of Vital Statistics, NYC DOHMH, 2003-04; U.S. Census 2000/NYC Department of City Planning

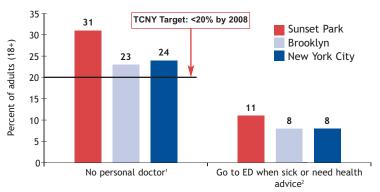
### TAKE CARE GOAL 1 Have a Regular Doctor or Other Health Care Provider

Access to good medical care helps people prevent illnesses, identify health conditions early, and treat health problems. Some conditions can and should be managed regularly outside the hospital. Higher rates of these avoidable hospitalizations can indicate reduced access to health care in a community.

Having a "medical home"— a personal doctor or other health care provider and a regular place of care other than the emergency department (ED) — is a critical component of good health care access. In Sunset Park, residents are more likely to be without a regular doctor (31%) than those in Brooklyn (23%) and NYC overall (24%). In addition, more than 1 in 10 Sunset Park residents go to the ED when they are sick or need health advice (11%).

### Access to care

Without a primary provider, people may seek routine health care in the emergency department (ED)



Percents are age-adjusted.

Data Sources: "NYC Community Health Survey 2002-03-04, "NYC Community Health Survey 2003-04

### Health insurance

More than 4 in 10 adults in Sunset Park are uninsured or went without health insurance during the past year



Insurance rates are calculated for adults aged 18-64 and age-adjusted. Data Source: NYC Community Health Survey 2002-03-04

### Avoidable hospitalizations

The 2004 avoidable hospitalization rate in Sunset Park ranks as average (24th) among 42 NYC neighborhoods



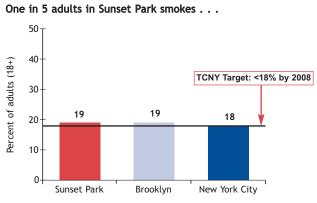
Data Sources: New York State Department of Health Statewide Planning and Research Cooperative System, 2004; U.S. Census 2000/NYC Department of City Planning

Health insurance is important for access to health care. Residents in Sunset Park are more likely to be currently uninsured than those in Brooklyn and New York City overall (26% vs. 18% in Brooklyn and NYC). In addition, another 16% of residents in this community went without health insurance at some time during the past year, compared to 11% in NYC overall.

# GOAL 2 Be Tobacco-Free

Smoking is the leading cause of preventable death in New York City and the cause of many illnesses, including heart disease, stroke, emphysema, and lung cancer. One fifth of Sunset Park residents currently smoke (19%). Many methods to quit smoking are available, and just over half of smokers in Sunset Park (51%) are trying to kick the habit.

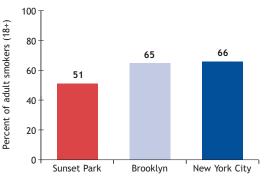
### Residents who smoke



Percents are age-adjusted. Data Source: NYC Community Health Survey 2004

### Attempts to quit smoking in the past year

 $\ldots$  but most smokers are trying to quit



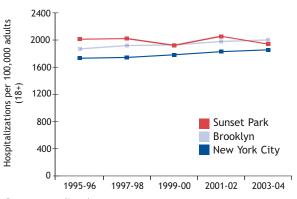
Percents are age-adjusted. Data Source: NYC Community Health Survey 2004

# GOAL 3 Keep Your Heart Healthy

Heart disease can cause severe illness and death. Sunset Park residents had an average annual heart disease hospitalization rate in 2003-2004 that was similar to the Brooklyn rate but slightly higher than the rate in NYC overall (1,940/100,000 vs. 2,001/100,000 in Brooklyn and 1,856/100,000 in NYC). The heart disease death rate in 2003-2004 (293/100,000) was lower than the rate in Brooklyn (326/100,000) and similar to the NYC overall rate (297/100,000).

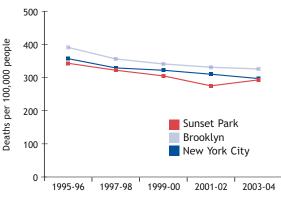
### Heart disease hospitalizations

The heart disease hospitalization rate is slightly higher in Sunset Park than in NYC overall



### Deaths due to heart disease



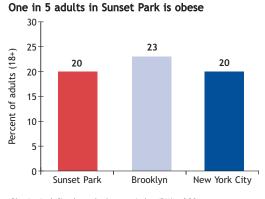


Rates are age-adjusted.

Data Sources: New York State Department of Health Statewide Planning and Research Cooperative System, 1995-2004; U.S. Census 1990 and 2000/NYC Department of City Planning Rates are age-adjusted. Data Sources: Bureau of Vital Statistics, NYC DOHMH, 1995-2004; U.S. Census 1990 and 2000/NYC Department of City Planning

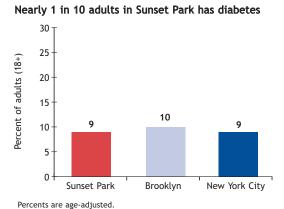
**High blood pressure and high cholesterol.** Both of these conditions contribute to heart disease. In Sunset Park, 24% of adults were told by a health care professional that they have high blood pressure (similar to 28% in Brooklyn and 26% in NYC overall), and about one fifth (21%) were told that they have high cholesterol (similar to 26% in Brooklyn and NYC overall). Percents are age-adjusted. *Data Source: NYC Community Health Survey 2002* 

### Obesity



Obesity is defined as a body-mass-index (BMI) of 30 or greater. Percents are age-adjusted. Data Source: NYC Community Health Survey 2002-03-04

#### **Diabetes**



In addition to smoking, high blood cholesterol and high blood pressure, other factors that put people at risk for heart disease — lack of physical activity and obesity — can be prevented or controlled.

Obesity can lead to a variety of health problems, including heart disease and diabetes. Rates of obesity are increasing rapidly in New York City and across the U.S., making it a major public health concern. In Sunset Park, one fifth of adults (20%) are obese.

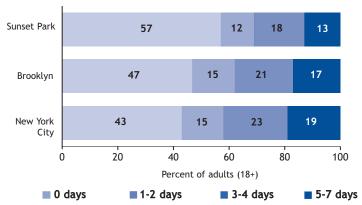
The increasing prevalence of obesity in the U.S. has contributed to an epidemic of diabetes. About 95% of diabetes cases are type 2 diabetes, which is strongly associated with obesity. Uncontrolled diabetes can worsen the harmful effects of high blood pressure, high cholesterol, and other risk factors for heart disease.

In Sunset Park, 9% of adults have diabetes.

# Days per week of recreational exercise

Data Source: NYC Community Health Survey 2002-03-04

Exercise habits in Sunset Park are less healthy compared to New York City overall



Survey Question: On average, how many days per week do you exercise for at least 30 minutes? Percents are age-adjusted. Data Source: NYC Community Health Survey 2003 Physical activity helps people maintain a healthy weight and strengthens the cardiovascular system. More than half of Sunset Park residents (57%) report not exercising at all, compared to 43% of New York City residents. Less than one third of residents in Sunset Park (31%) report exercising at least 3 days a week.

## Centers for Disease Control and Prevention Recommendations

Adults should do either 20 minutes of vigorous exercise 3 times per week or 30 minutes of moderate exercise 5 times per week.

# **GOAL 4** Know Your HIV Status

Wide disparities exist in HIV across New York City communities. In Sunset Park, the rate of HIV diagnoses (29/100,000) and the rate of people living with HIV/AIDS (730/100,000) are both about half the rates in NYC overall.

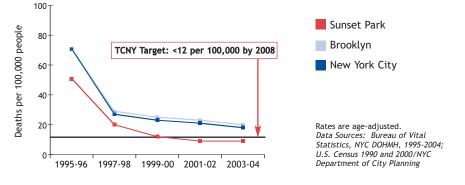
The death rate due to HIV disease has dropped by more than 80% during the past decade in this community. In 2003-2004, the average annual HIV-related death rate in Sunset Park was about half the rates in Brooklyn and NYC overall (9/100,000 vs. 20/100,000 in Brooklyn and 18/100,000 in NYC).

### HIV/AIDS in 2004

Total HIV diagnoses	
per 100,000 people* (13+,	)
Sunset Park	29
Brooklyn	50
New York City	55
% HIV diagnosed concurre with AIDS** (13+)	ontly
Sunset Park	34%
Brooklyn	31%
New York City	<b>29</b> %
People living with HIV/AI per 100,000 people* (13+,	
Sunset Park	730
Brooklyn	1,183
New York City	1,419
*Rates are age-adjusted. **Within 31 days of HIV diagnosis — cru Data Source and Analysis: HIV Epiden Program, NYC DOHMH, 2004	

### Death rate due to HIV

 $\operatorname{HIV}$  related death rates have decreased dramatically in the past 10 years and remain lower in Sunset Park

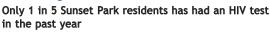


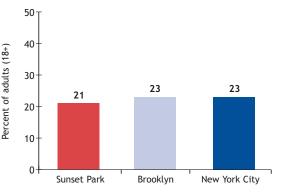
### HIV/AIDS testing and prevention

Everyone should know their HIV status. However, an estimated one quarter of New Yorkers living with HIV do not know they are infected, delaying treatment and increasing the risk that they will transmit the disease to others. Only about one fifth of Sunset Park residents (21%) have been tested for HIV in the past year. In addition, more than one third of positive HIV test results (34%) are "late" diagnoses (HIV has already progressed to AIDS) in this community.

The most common way people get HIV is through sexual contact, and having multiple sex partners increases the risk of HIV. Condoms offer protection from HIV when engaging in sexual activities. Less than one third (30%) of Sunset Park adults who had more than 1 sex partner in the past year reported using a condom at their last sexual encounter.

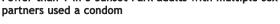
### **HIV testing**

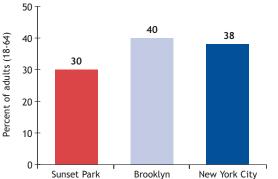




Percents are age-adjusted. Data Source: NYC Community Health Survey 2003

Condom use at last sexual encounter Fewer than 1 in 3 Sunset Park adults with multiple sex





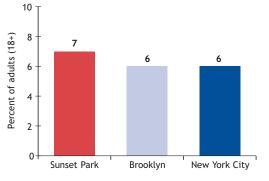
Analysis limited to adults aged 18-64 who reported having >1 sex partner in the past year, excluding women who reported having sex only with women. Percents are age-adjusted.

Data Source: NYC Community Health Survey 2002-03-04



### **Psychological distress**

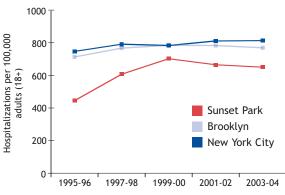
One in 14 adults in Sunset Park suffers from serious psychological distress



Serious psychological distress can be identified in individuals using Kessler's K6 scale, a validated measure consisting of 6 simple questions about mood. Percents are age-adjusted. Data Source: NYC Community Health Survey 2002-03

Mental illness

Hospitalizations for mental illness are lower in Sunset Park



Rates are age-adjusted.

Data Sources: New York State Department of Health Statewide Planning and Research Cooperative System, 1995-2004; U.S. Census 1990 and 2000/NYC Department of City Planning Depression is a serious but treatable health condition that frequently goes undiagnosed. Serious psychological distress is associated with depression and other mental illnesses.

In Sunset Park, 7% of residents experience serious psychological distress.

Hospitalization rates are one way to look at serious mental illness in a neighborhood. Residents in Sunset Park have had a lower mental illness hospitalization rate over the past 10 years (excluding alcohol- or drug-related illness) than those in Brooklyn and in New York City overall. However, the mental illness hospitalization rate in this community has increased by more than 40% during the past decade.

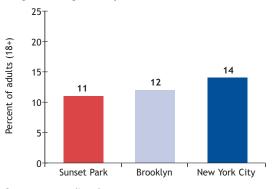
In 2003-2004, Sunset Park's average annual rate of mental illness hospitalizations (650/100,000) was lower than both the Brooklyn rate (769/100,000) and the rate in New York City overall (813/100,000).

**Understanding hospitalizations and access to health care.** Hospitalization data are useful in understanding the burden that certain conditions place on the health care system, but not necessarily in measuring the exact extent of illness in a community. Variations in hospitalization rates may reflect not only differences in rates of illness, but also differences in access to health care. For example, the kinds of health institutions available to residents differ by community, as might the ability of residents to pay for those resources. If a community has a specialized residential institution for a certain type of disease, such as mental illness or stroke, people from outside that neighborhood may come to reside at this institution for care, resulting in an increase in reported hospitalizations for that disease in the community.

## **GOAL 6** Live Free of Dependence on Alcohol and Drugs

### **Binge drinking**

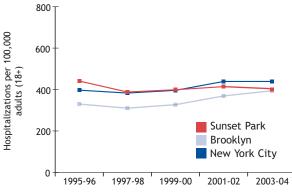
More than 1 in 10 adults in Sunset Park engaged in binge drinking in the past month



Percents are age-adjusted. Data Source: NYC Community Health Survey 2002-03-04

### **Alcohol-related hospitalizations**

The alcohol-related hospitalization rate in Sunset Park is lower than the NYC rate

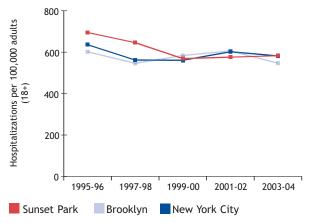


Rates are age-adjusted.

Data Sources: New York State Department of Health Statewide Planning and Research Cooperative System, 1995-2004; U.S. Census 1990 and 2000/NYC Department of City Planning

#### **Drug-related hospitalizations**

The drug-related hospitalization rate in Sunset Park has decreased in the past 10 years



Rates are age-adjusted.

Data Sources: New York State Department of Health Statewide Planning and Research Cooperative System, 1995-2004; U.S. Census 1990 and 2000/NYC Department of City Planning The abuse of alcohol and drugs can lead to many preventable injuries, illnesses, and deaths, including injury in motor-vehicle crashes, liver disease, and violence.

Estimates of binge drinking represent the risk of immediate alcohol-related problems, such as alcohol-poisoning, injury and violence. In Sunset Park, 11% of adults report engaging in at least one episode of binge drinking (defined as consuming 5 or more drinks on one occasion) in the past month.

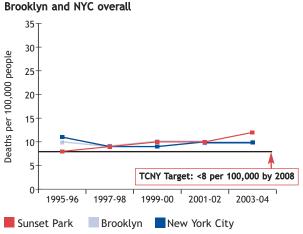
Alcohol-related hospitalizations reflect both acute and chronic (e.g., liver disease) consequences of alcohol abuse. In 2003-2004, the average annual alcohol-related hospitalization rate in this community was similar to the Brooklyn rate and lower than the rate in New York City overall (404/100,000 vs. 394/100,000 in Brooklyn and 439/100,000 in NYC).

The drug-related hospitalization rate has decreased by almost 20% in the past decade, and in 2003-2004, the rate (583/100,000) was similar to the rates in both Brooklyn (547/100,000) and New York City overall (595/100,000).

The death rate due to drugs in 2003-2004 was similar in Sunset Park to both Brooklyn and NYC overall (12/100,000 vs. 10/100,000 in Brooklyn and NYC).

The drug-related death rate is similar in Sunset Park to

#### Drug-related deaths



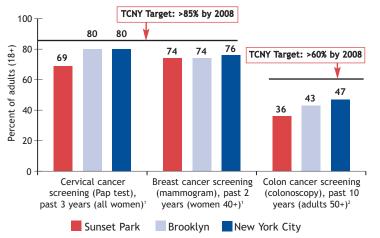
<sup>. . . .</sup> 

Rates are age-adjusted. Data Sources: Bureau of Vital Statistics, NYC DOHMH, 1995-2004; U.S. Census 1990 and 2000/NYC Department of City Planning

# **GOAL 7** Get Checked for Cancer

**Cancer screenings** 

In Sunset Park, cancer screening is much lower than TCNY targets

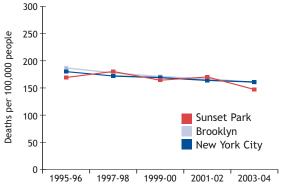


Percents are age-adjusted.

Data Sources: 1NYC Community Health Survey 2002 & 2004, 2NYC Community Health Survey 2003-04

### **Cancer deaths**

The death rate due to cancer is similar in Sunset Park to the NYC overall rate



Rates are age-adjusted.

Data Sources: Bureau of Vital Statistics, NYC DOHMH, 1995-2004; U.S. Census 1990 and 2000/NYC Department of City Planning

Cancer screening can save lives by preventing disease, catching cancer in its early stages and providing opportunities for treatment. TCNY has set specific screening targets for cervical, breast, and colon cancers.

Women in Sunset Park are less likely to get timely Pap tests for cervical cancer than those in Brooklyn and NYC overall. They are also having mammograms for breast cancer in this community at a rate below the TCNY target. In addition, only about one third of adults aged 50 and older in Sunset Park have had a colonoscopy in the past 10 years.

The death rate due to cancer has remained fairly steady in Sunset Park during the past decade. The 2003-2004 average annual cancer death rate was similar to both the Brooklyn and the NYC overall rates (147/100,000 vs. 160/100,000 in Brooklyn and 161/100,000 in NYC).

**Preventing cancer and related deaths.** Individuals can reduce their risk of the most common cancers. Never smoking or quitting the habit greatly reduces the risk of lung and other cancers. High colon and breast cancer death rates highlight the importance of getting recommended screenings so treatment can begin early.

The highest cancer-related death rates among men in Sunset Park are due to lung, colon, and pancreas cancers. Among women, breast, colon, and lung cancers are the top 3 causes of cancer-related death.

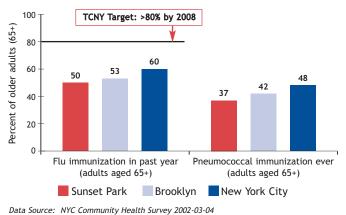
Highest cancer death rates in Sunset Park (2003-2004)					
MEN	Deaths / 100,	/ 100,000 PEOPLE WOMEN		Deaths / 100,000 people	
Type of Cancer	Sunset Park	NYC	Type of Cancer	Sunset Park	NYC
Lung, trachea, bronchus	56	51	Breast	20	26
Colorectal	17	23	Colorectal	19	17
Pancreas	16	12	Lung, trachea, bronchus	17	28
Blood-related	16	18	Stomach	10	5
Prostate	15	25	Blood-related	8	12

Rates are age-adjusted. Data Sources: Bureau of Vital Statistics, NYC DOHMH, 2003-2004; U.S. Census 2000/NYC Department of City Planning

## GOAL 8 Get the Immunizations You Need

### Immunizations

Flu shot rates among older adults fall below the TCNY target and pneumococcal (pneumonia) immunizations are even lower



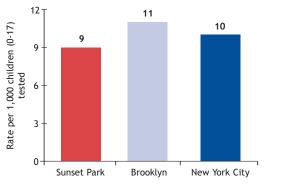
Immunizations are not just for kids. Of all the deaths that could have been prevented by vaccination, 99% occur in adults. **Take Care New York** has set a target that more than 80% of adults aged 65 and older will get an annual flu (influenza) shot by 2008. The Sunset Park flu immunization rate among older adults falls short of the TCNY target by 25%.

Immunization rates for pneumonia are lower than those for flu across NYC. Only about one third of older adults in Sunset Park have ever received the pneumococcal vaccine, which protects against one common cause of pneumonia.

## **GOAL 9** Make Your Home Safe and Healthy

Childhood lead poisoning

Lead poisoning among young children continues to be a problem

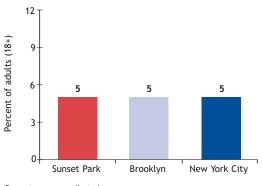


Lead poisoning is defined as a blood lead level ≥10 µg/dL. Data Source and Analysis: Lead Poisoning Prevention Program, NYC DOHMH, 2004

## Asthma in Adults and Children

### Asthma

One in 20 adults in Sunset Park and NYC overall suffers from asthma



Percents are age-adjusted. Data Source: NYC Community Health Survey 2002-03-04 Childhood lead poisoning is a health problem that may be associated with decreased intelligence, learning and behavioral problems, and delayed growth and development. While the number of lead-poisoned children (0-17 years old) in New York City has declined dramatically over the past decade, the Health Department aims to eliminate lead poisoning by preventing children's exposure to lead-based paint and other sources of lead.

In 2004, 71 children in Sunset Park (9/1,000) were newly identified with lead poisoning (defined as a blood lead level greater than or equal to  $10 \mu g/dL$ ).

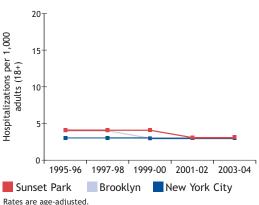
Conditions, or "triggers," in the home environment, such as the presence of second-hand smoke or dust, can cause asthma attacks. Some housing conditions associated with asthma triggers, such as rodent or roach infestation, are more common in some neighborhoods than others.

The percent of adults who report having asthma is the same in Sunset Park, Brooklyn, and New York City overall (5%).

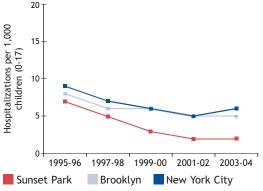
Neighborhood asthma hospitalization rates depend in part on the percent of residents who have asthma. However, good medical management of asthma can prevent many asthma-related hospitalizations, and patients can work with health care providers to better control their asthma. Thus, the asthma hospitalization rate can also indicate poor access to health care.

Asthma hospitalization rates for both adults and children (0-17 years old) in Sunset Park have decreased in the past decade. The average annual hospitalization rate due to adult asthma in 2003-2004 was the same in Sunset Park, Brooklyn, and NYC overall (3/1,000). The 2003-2004 rate among children in Sunset Park (2/1,000) was lower than in Brooklyn (5/1,000) and NYC overall (6/1,000).

### Adult asthma hospitalizations Rates of asthma hospitalization have decreased in Sunset Park



Data Sources: New York State Department of Health Statewide Planning and Research Cooperative System, 1995-2004; U.S. Census 1990 and 2000/NYC Department of City Planning



Child asthma hospitalizations

The child asthma hospitalization rate has

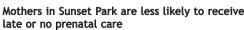
decreased and remains lower in Sunset Park

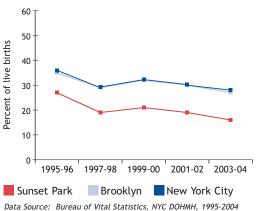
## Goal 10 Have a Healthy Baby

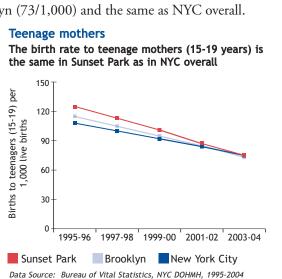
The health of babies depends on the health of mothers. Good health care for pregnant women includes high quality prenatal care beginning in the first trimester of pregnancy. The average annual percent of women who received late or no prenatal care has declined by about 40% in Sunset Park over the past decade. In 2003-2004, the percent (16%) was lower than in Brooklyn (27%) and NYC overall (28%).

Teenage mothers and their babies face a number of risks. Pregnant teens are more likely to be poor and not complete high school than other teens, and they are more likely to have babies born with low birthweight than older women. The birth rate to teenage mothers has decreased over the past 10 years by 20% in Sunset Park. In 2003-2004, the average birth rate to teen moms in this community (75/1,000) was similar to Brooklyn (73/1,000) and the same as NYC overall.

### **Prenatal care**







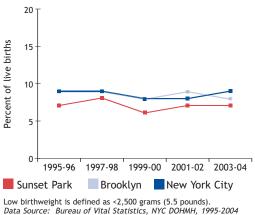
Data Sources: New York State Department of Health Statewide Planning and Research Cooperative System, 1995-2004; U.S. Census 1990 and 2000/NYC Department of City Planning

Babies born with low birthweight tend to have more health problems than others. In 2003-2004, the average percent of babies born with low-birthweight in Sunset Park was 7% — lower than in Brooklyn (8%) and NYC overall (9%).

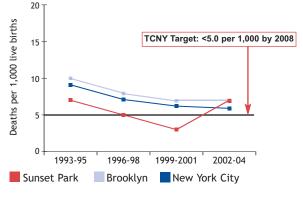
Infant mortality (the death of babies in the first year of life) has declined in the past 10 years in Sunset Park and in NYC overall. The 2002-2004 rate in Sunset Park was 7/1,000, similar to Brooklyn and NYC overall, but still higher than the TCNY target.

### Low birthweight





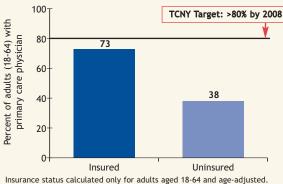
Infant mortality rate (IMR) The IMR in NYC is still higher than the TCNY target



Data Source: Bureau of Vital Statistics, NYC DOHMH, 1993-2004

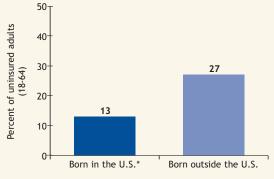
### Neighborhood Health Highlight: The Uninsured

Uninsured residents in Sunset Park are less likely to have a regular doctor



Insurance status calculated only for adults aged 18-64 and age-adjust. Data Source: NYC Community Health Survey 2002-03-04





\*Includes those born in Puerto Rico and other U.S. territories. Insurance status calculated only for adults aged 18-64 and age-adjusted. Data Source: NYC Community Health Survey 2002-03-04 Every New York City neighborhood has different health concerns. Here we highlight the uninsured in Sunset Park.

More than 1 in 5 of Sunset Park adults do not have health insurance (see page 5). The rate of uninsurance in Sunset Park increased by more than 50% between 2002 and 2004. Although the size of this increase cannot be precisely estimated because of small sample size, the percent of adults without health insurance in this community has clearly gone up.

Lack of health insurance can lead to poor access to care, which can threaten good health. In fact, those without insurance in Sunset Park are significantly less likely to have a primary care physician than those with insurance (38% vs. 73%). In Sunset Park, individuals born outside the U.S. are more than twice as likely to be uninsured as those born in the U.S. (27% vs. 13%). Half of the residents in Sunset Park are foreign born (49%), and the increase in the uninsured is likely in part because most recent immigrants are not eligible for public health insurance because of their immigration status.

### TAKING ACTION

Free and low cost health insurance is available through Medicaid and Family Health Plus for eligible low-income groups. Despite this, 30% of Sunset Park residents living below the poverty level are uninsured.

For information on finding **affordable or free health insurance**, call 311.

### **Technical notes**

### Analyses

All analyses were conducted by the Bureau of Epidemiology Services, NYC DOHMH, unless otherwise indicated. All estimates in this report were age standardized to the Year 2000 Standard Population, except for age-specific data and mother-child health indicators. All CHS analyses were done in SUDAAN to account for complex survey design and were weighted to the New York City population according to the U.S. Census 2000.

#### Data sources

*NYS DOH hospitalization data:* Includes hospitalizations of NYC residents that occurred anywhere in New York State. Patient zip code was used to classify hospitalizations into 42 neighborhoods. Data from 1995-2003 updated in April 2005; 2004 data updated in July 2005.

*Vital Statistics data:* Includes births and deaths of NYC residents that occurred within New York City. Data were combined across years to increase statistical stability and average annual rates are presented. In addition, infant mortality rates (IMR) were calculated as 3-year annual averages, and this statistic and others may differ from the presentation in "Summary of Vital Statistics" reports from the Bureau of Vital Statistics, NYC DOHMH.

*Community Health Survey data:* The NYC Community Health Survey (CHS) is an annual random-digit-dial telephone survey of approximately 10,000 adults in New York City. This profile uses the following datasets from this survey: NYC CHS 2002, NYC CHS 2003, NYC CHS 2004, NYC CHS 2002-03-04, NYC CHS 2002-03, NYC CHS 2002 & 2004, and NYC CHS 2003-04. The combined-year datasets increase statistical power, allowing for more stable analyses at the neighborhood level.

#### **Neighborhood Definitions**

The 42 NYC neighborhoods are based on the United Hospital Fund definitions of neighborhood, which are specified by zip code. For a complete listing of all 42 neighborhoods and their zip codes, go to nyc.gov/health. The zip codes included in analyses of Sunset Park are 11220 and 11232. Please note that some neighborhoods were combined for statistical purposes in the CHS 2002, CHS 2003 and CHS 2004 datasets to make a total of 33 (2002) or 34 (2003, 2004) neighborhoods.

### Avoidable Hospitalizations

Data based on Ambulatory Care Sensitive Conditions (called "avoidable hospitalizations" in this report) were calculated using the Agency for Healthcare Research and Quality (AHRQ) classification of inpatient hospitalization data. Conditions in the overall measure include: Diabetes Short-term Complications Admission Rate, Diabetes Long-term Complications Admission Rate, Pediatric Asthma Admission Rate, Chronic Obstructive Pulmonary Disease Admission Rate, Pediatric Gastroenteritis Admission Rate, Hypertension Admission Rate, Congestive Heart Failure Admission Rate, Dehydration Admission Rate, Bacterial Pneumonia Admission Rate, Urinary Tract Infection Admission Rate, Angina without Procedure Admission Rate, Uncontrolled Diabetes Admission Rate, Adult Asthma Admission Rate, and Rate of Lower-extremity Amputation among Patients with Diabetes.

#### Significance Testing

For all data, 95% confidence limits were calculated for neighborhood, borough, and NYC estimates. If these ranges did not overlap, a significant difference was inferred. This is a conservative measure of statistical difference. This methodology also was used to examine differences between years in neighborhood trend data. *Only robust findings found to be statistically significant are discussed in the text.* In addition, all NYC CHS estimates were evaluated for statistical stability using the relative standard error (RSE). Those estimates with an RSE > .30 are flagged in graphs, "Estimate is unstable due to small sample size and should be interpreted with caution."

#### TCNY report card

The neighborhood was classified according to where it ranked in comparison to the other 41 NYC neighborhoods with Above Average = rankings 1-10, Average = rankings 11-32, and Below Average = rankings 33-42 where 1 = the best neighborhood score. Rankings were computed by combining (or in some cases, using only one indicator) standardized measures (z-scores) of the following health indicators for each TCNY goal: TCNY#1 - primary care provider, insurance, ED visits; TCNY#2 - current smokers; TCNY#3 - diabetes, obesity, exercise, heart disease hospitalizations, heart disease mortality; TCNY#4 - HIV testing, AIDS mortality; TCNY#5 - serious psychological distress, mental illness hospitalizations; TCNY#6 - binge drinking, alcohol-related hospitalizations, drug-related hospitalizations, drug-related mortality; TCNY#7 - cervical cancer screening, breast cancer screening, colon cancer screening, cancer mortality; TCNY#8 - flu immunization; TCNY#9 - child lead poisoning, adult asthma rates; TCNY#10 - prenatal care, teenage mothers, low birthweight, infant mortality.

Cover Photograph: Greenwood Cemetery, Brooklyn. Photo by S. Kaye Klein. Maps by Susan Resnick.

Thank you to all the individuals who contributed to these reports: Sonia Angell, Fatima Ashraf, Birgit Bogler, Shadi Chamany, Louise Cohen, Lorna Davis, Erica Desai, Tamara Dumanovsky, Donna Eisenhower, Jennifer Ellis, Tim Frasca, Stephen Friedman, Renu Garg, Chris Goranson, Leena Gupta, Charon Gwynn, David Hanna, Kelly Henning, Mary Huynh, John Jasek, Qun Jiang, Deborah Kaplan, Adam Karpati, Elizabeth Kilgore, Marty Kim, Vani Kurup, Brooke Levinson, Cortnie Lowe, Jingsong Lu, Xiaowu Lu, Jenna Mandel-Ricci, Thomas Matte, Tina McVeigh, Rachel Miller, Trang Nguyen, Leze Nicaj, Preeti Pathela, Robyn Philburn, Jane Plapinger, Chitra Ramaswamy, Judy Sackoff, Julia Schillinger, Tejinder Singh, Sally Slavinski, Catherine Stayton, Parisa Tehranifar, William Vaughn, Joshua Volle, Joyce Weinstein, Kellee White, Candace Young, and Regina Zimmerman.

### **Community Health Profile for Sunset Park**

This report is an updated, expanded second edition of the 2002 Community Health Profile for Sunset Park.

### **NEW IN THE SECOND EDITION:**

- Take Care New York report card
- Time-trend data on births, hospitalizations, and deaths
- More neighborhood-specific health statistics
- Robust estimates from data through 2004

First and second edition reports on all 42 New York City neighborhoods are available from the New York City Department of Health and Mental Hygiene online or by mail.

Web: nyc.gov/health Click on "My Community's Health"

Email: profiles@health.nyc.gov

Mail: Community Health Profiles New York City Department of Health and Mental Hygiene Division of Epidemiology 125 Worth Street, Room 315, CN-6 New York, NY 10013

For more information about health issues in this report, please call 311.

## Inside

## Community-specific information on . . .

Census Data	2
TCNY Report Card	3
Death Rates	4

### **Take Care New York**

Have a Regular Doctor	5
Be Tobacco Free	6
Keep Your Heart Healthy	6
Know Your HIV Status	8
Get Help for Depression	9
Live Free of Dependence on Alcohol and Drugs	10
Get Checked for Cancer	11
Get the Immunizations You Need Make Your Home Safe	12
and Healthy	12
Have a Healthy Baby	13

Neighborhood Health Highlight

14

### NYC Health nyc.gov/health NYC Community Health Profiles

New York City Department of Health and Mental Hygiene

Division of Epidemiology, Bureau of Epidemiology Services, 125 Worth Street, CN-6, New York, NY 10013

Michael R. Bloomberg Mayor

Thomas R. Frieden, MD, MPH Commissioner of Health and Mental Hygiene

Copyright©2006

The New York City Department of Health and Mental Hygiene

NYC Community Health Profiles, Second Edition feature information about 42 neighborhoods in New York City.

York City. *Suggested citation:* Olson EC, Van Wye G, Kerker B, Thorpe L, Frieden TR. Take Care Sunset Park. PRST STD U.S. POSTAGE PAID NEW YORK, N.Y. PERMIT NO. 6174