

NYC Department of Correction at a Glance Information for the first 6 months of FY 2020 (July – December)



Average Daily Population 6,988

Average Number of Detainees Transported to Court Daily 593

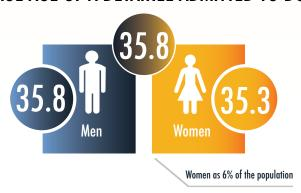
Average Daily Visitors 659

Total admissions 15,458

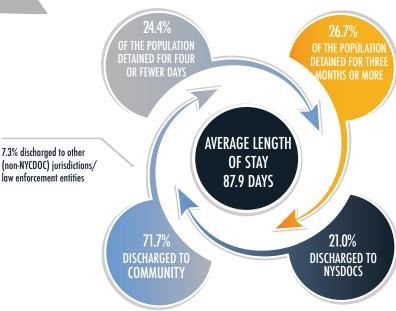
RACIAL/ETHNIC BREAKDOWN

Asian 1.5% **Other 3.7%** White 7.1% Hispanic 32.5% Black 55.2%

AVERAGE AGE OF A DETAINEE ADMITTED TO DOC



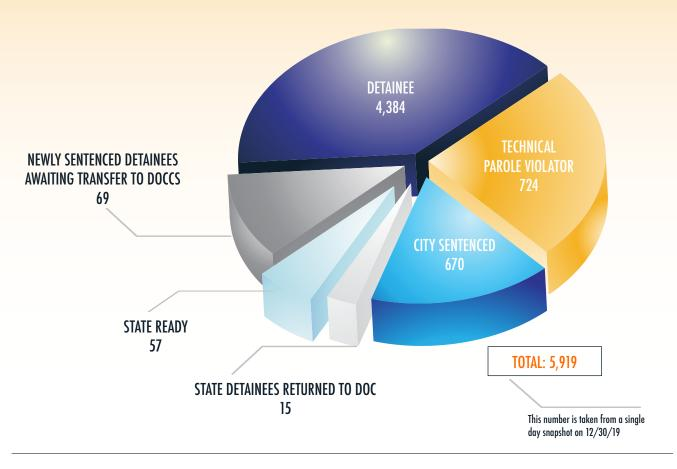
AVERAGE LENGTH OF STAY



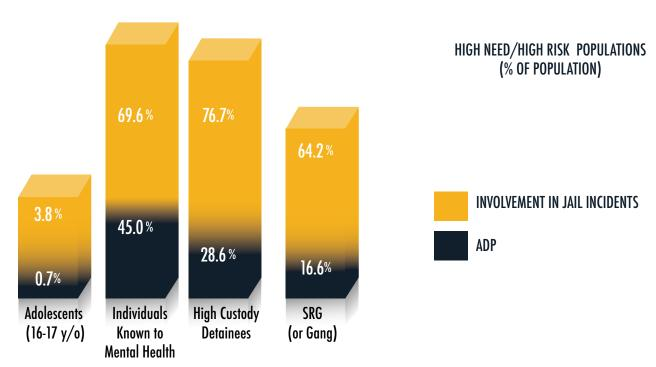


NYC Department of Correction at a Glance Information for the first 6 months of FY 2020 (July – December)

TOTAL POPULATION BY CATEGORY



SPECIAL DETAINEE POPULATION



ADP BY TOP ARREST CHARGE BASED ON THE FIRST 6 MONTHS FY20 CROSS-SECTIONS

CHARGE CATEGORY	ADD	
	ADP	
MURDER/ATT MURDER/MANSLTER	947	
WARR/HOLDS	864	
ROBBERY	789	
BURGLARY	627	
ASSAULT	598	
OTHER FELONIES	565	
WEAPONS	434	
DRUG FEL SALE	377	
DRUG FEL POSSESS	367	
OTHER MISD	292	
GRAND LARCENY	239	
OTHER SEXUAL OFFENSES	219	
MISD LARCENY	161	
MISD ASSAULT	158	
RAPE/ATT RAPE	108	
DRUG MISD	88	
VEHICULAR	63	
MISD WEAPONS	52	
OTHER	42	
MISSING	26	
VIOLATIONS	5	
LOITER/PROSTITU	5	