

Brooklyn Contractor's Open House

Dr. Feniosky Peña-Mora Commissioner

Department of Design and Construction



MAYORAL AND DDC VISIONS

Growth

Excellence

Sustainability


Resiliency

Equity

Healthy Living

INT PRISCIPLE COMPANY 2

Rescue Company 2 Studio Gang Architects Brooklyn



Process Improvements

Agency-wide Improvement Snapshots

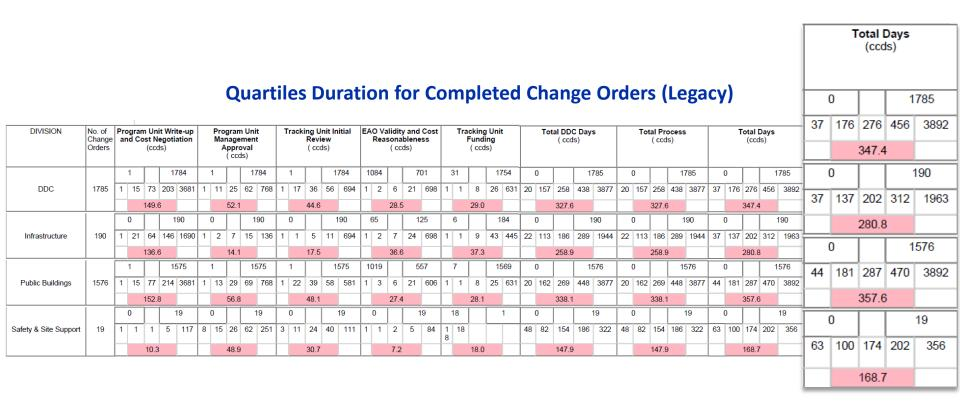
PAYMENT PROCESSING TIME Partials and Change Orders Report July 2015

Total Process (30 ccds) 1 157 3 13 17 19 55 16.9 16.9 16.9 16.9

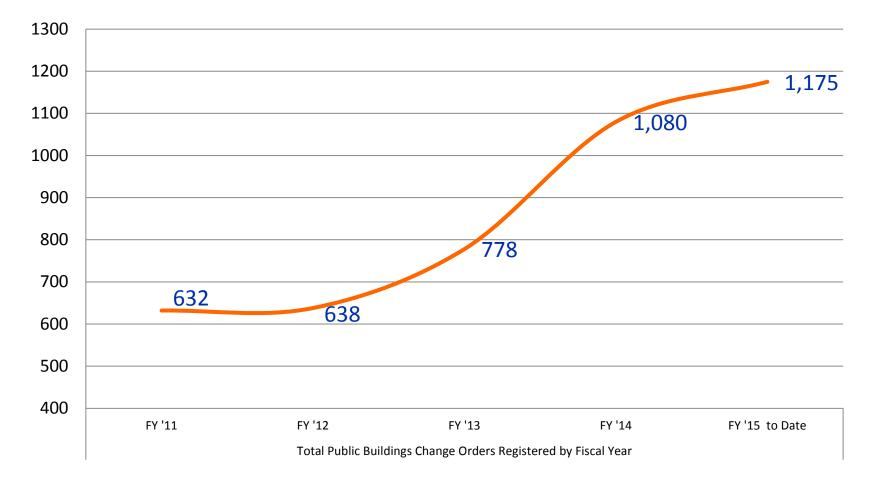
Quartiles Duration for Completed Payment (PIMS & LEGACY)

DIVISION	No. of Payments	C	ont		or S		ssion	R	E/CPN	Vior 3 (5 co		Proj M	gt		(EA (5 cc				С	FOAu (5 cd		ng			0	FIS (5 cc				Tot	al DD (20 cc		S						Γ			l Day ccds)		
		Γ	0			2	158		0	Τ	Т	158		0				158		3	Τ		155		C			i î	158	1	1		1 22	157							0		Τ	15	8
DDC	158	1		5	11	21	124	1	1	1		2 4	13	1	2	4	6	14	1	2	4	6		7	1	5	6	7	11	1	7	10	13	49	-					7	21	29	40		143
				-	16.6	-		1		2.9	,					3.7					2.6						5.4		1			10.5										33.	1		
		Γ	0				78	Τ	0	Τ	Τ	78		0				78		3	Τ		75		C	•			78		1			77		1			77	T	0		Τ	78	3
Infrastructure	78	1		5	7	18	103	1	1	2		6 4	43	1	2	4	6	13	1	2	4	6		7	1	5	6	7	11	1	6	9	12	49	3	13	15	19	55	7	21	26	34		115
					12.5			1		3.	ř.					3.4			İ		3.0						5.8			1		9.6					16.)				28.	2		
			0			í	76	Τ	0	Τ	Τ	76		0				76		0	Γ		76		C				76		0			76	1	0			76	T	0	Τ	Τ	76	3
Public Buildings	76	1		4	12	21	124	1	1	1	T	2 2	20	1	2	4	6	14	1	1	1	3		7	1	5	5	5	10	2	8	10	13	39	7	14	18	20	46	10	20	29	43	1	143
				1	21.0			1		2.8	3					4.2					2.3	1					4.9					11.7			1		18.	1				39.	b		
Safety & Site Support	1	Γ	0				4	T	0	Τ	Τ	4		0				4	1	0			4		C				4	1	0			4		0	1		4	\top	0	Τ	Τ	4	
	4	1		1	7	14	30	1	1	1		1	1	1	1	1	3	4	1	1	1	1		3	5	5	5	6	6	1	1	3	10	11	5	5	13	15	21	13	3 13	22	35		35
					13.0			1		1.0)		i			2.3			1		1.5						5.5			1		6.3					13.	5		1		26.	3		

CHANGE ORDER PROCESSING TIME Partials and Change Orders Report FY2015



PUBLIC BUILDINGS CHANGE ORDERS



EXPECTED REGISTRATIONS FY2015

Public Buildings - \$1.42B Capital: \$555M

Expense: \$865M

Infrastructure - \$1.01B Capital: \$991M Expense: \$23M

Total \$2.43B Largest Ever

LOCAL LAW 1

FY2014 prime contracts subject to MWBE program

\$127,520,478

13%

FY2015 (Q1 – Q3) prime contracts subject to MWBE program \$133,688,000

17%

Citywide Goals

Industry	Asian	Black	Hispanic	Women	Total MWBE
Construction Services	8%	8%	4%	18%	38%
Goods (Below \$100,000)	8%	7%	5%	25%	45%
Professional Services	No Goals	12%	8%	17%	37%
Standardize Services	3%	12%	6%	10%	31%

34% increase in percentage

' FY – July, 2013		FY '15 (Q1-Q3) July 2014 – April 2015							
Goal	Actual	Goal	Actual						
11%	15%	25%	23%						

DDC Goals


WHAT TO WATCH FOR

PIP – Payment Information Portal
 Manage city account information
 View financial transactions
 Print duplicate 1099 forms
 Research city contracts and purchase orders
 Subcontractor approvals

Liquidated Damage for Failure to meet MWBE Goals

Ten percent of shortfall between amount required to be met and the amount actually paid to certified firms

Liquidated will be assessed against amount still due. If none due, the contractor is liable for payment



Office of Engineering Audit

Chris Igweatu, PE Engineering Audit Officer

PRIORITIES

Independent audit and certification of payments and change orders

Contract compliance

Compliance with Comptroller and other NYC directives, NYC Administrative Code, NY State laws

WHAT TO WATCH FOR


Proper preparation of invoices and documentation – avoid payment delay

Submittal of documentation to support charges Documentation for T&M work – labor, equipment and materials Cancelled checks for reimbursable charges

Compliance with Labor Law 220 – Prevailing Wage Requirements Certified payroll and payment of supplemental benefits Prime contractor and subcontractor responsibilities

Proper change order scope and preparation of change order proposal

Understanding the scope of the original contract Compliance with Article 26 requirements on costs and limitations Prompt submission of change order requests from contractors Claims versus change orders

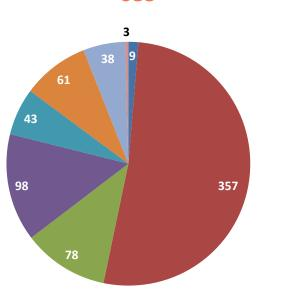


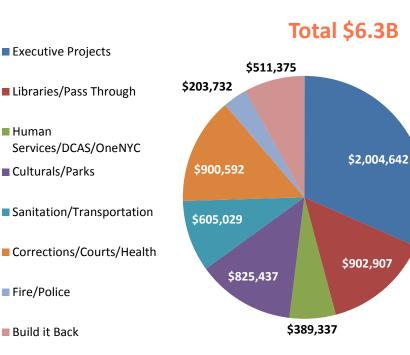
Public Buildings

Christine Flaherty, CCM Associate Commissioner

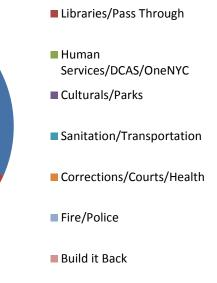
CONTRACTS LET-OUT AND ONGOING

683





Executive Projects

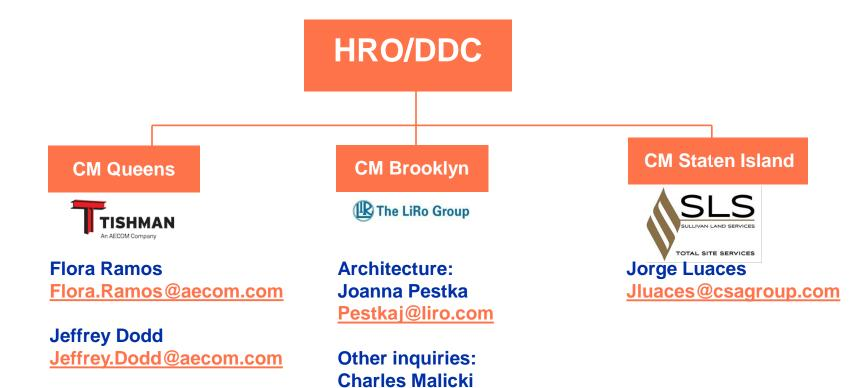


Total contracts in pre-design and design: 306 Total value of contracts in pre-design and design: \$1.97 Billion This includes the 3 Build-it-Back CM contracts.


UPCOMING BROOKLYN CONTRACTING OPPORTUNITIES

Unit	DESCRIPTION	CV SCALE (\$M)
Police	77 th Precinct Annex Restoration	< \$ 1M
Human Services	210 Joralemon Street Stabilization	\$1-5M
Culturals	Billie Holiday Theater Reconstruction	\$1-5M
Transportation	DCA Testing Station Rehabilitation	\$1-5M
Libraries	Rehab or Replacement: 11 HVAC, 7 Fire Safty, 6 Window/Façade/Roof	\$1-5M
Culturals	Issue Project Room Interior Outfit	\$1-5M
Police	OEM Coney Island LAN Upgrade	\$1-5M
Culturals	Brooklyn Children's Museum Auditorium	\$5-10M
Libraries	Dekalb, Borough Park & Brooklyn Central Libraries Major Renovation	\$5-10M
OneNYC	Energy Conservation: Brooklyn Museum, Brooklyn Central Library	\$5-10M
Libraries	Charleston New Library	\$10-20M
Fire	New Firehouse for Rescue 2	\$20M+

FEDERALLY FUNDED BROOKLYN PROJECTS BUILD IT BACK



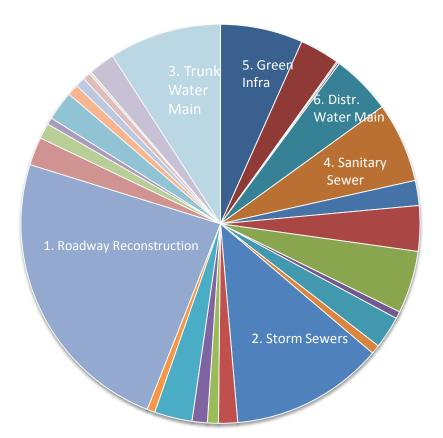
MalickiC@liro.com



Infrastructure Construction Contracts Opportunities

Eric Macfarlane, P.E. Deputy Commissioner

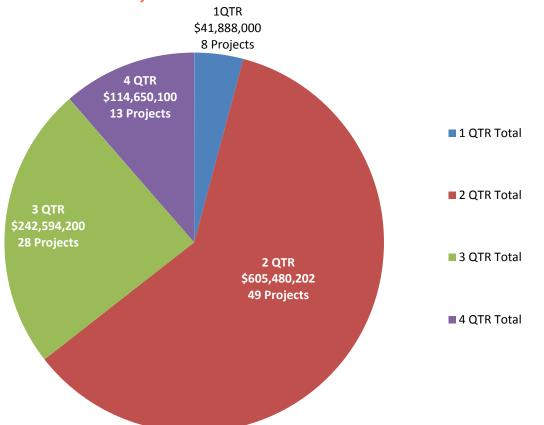
INFRASTRUCTURE TOP NINE PROJECT TYPES



- 3rd Water Tunnel Project
- Catch Basins
- Distribution water mains
- Green Infra
- Infra Development
- Milling
- New Storm sewers
- Pedestrian ramps
- Plaza
- Roadway Reconstruction
- School Safety Program
- Sewer rehabilitation
- South Queens Flood Mitigation
- Step Street
- Trunk Water Main

- Bluebelt project
- Combined Sewers
- Emerg repair
- HIGH LEVEL STORM SEWRS
- Intersection Improvement
- New Sanitary sewers
- Pedestrian Bridge
- Pedestrian Safety Impr
- Retaining Wall
- Sanitary sewer reconstruction
- Select Bus Service impr
- Sidewalk Maintenance
- Special Project
- Streetscape

CONTRACTS TO BE BID FOR FISCAL YEAR 2016 JULY 1, 2015 TO JUNE 30, 2016



Total Estimated FY 2016 construction contracts value = \$1,004,612,502

UPCOMING BROOKLYN CONTRACTING OPPORTUNITIES

Project ID	DESCRIPTION	CV SCALE (\$M)
CT2-INTER	Trunk Main, Valves, Etc Shaft 16a	\$1M - \$5M
HWCSCH4B1	School Safety Program 4	\$1M - \$5M
HWP15KCL	Simple, Complex & LM Pedestrian Ramps	\$1M - \$5M
HWP15KTA	Complex Pedestrian Ramps - TA Locations	\$1M - \$5M
HWPLZ016K	Broadway Bedford Plaza	\$1M - \$5M
RWK013	RW - Highland Blvd	\$1M - \$5M
SEK201BN6	Reconstruction of Existing Sewers	>\$5M
SEK201BS6	Reconstruction of Existing Sewers	>\$5M
BEDA-002	Accelerated Water Main	>\$10M
HWK639WA	Tillary Street Phase 2	>\$20M

