



COMMUNITY BOARD FEEDBACK PACKAGE

Please review this application and provide the required feedback.

DINING OUT NYC

COMMUNITY BOARD RECOMMENDATION FORM

This form is to be used by community boards during the cafe review process. Any comments from the community board should be recorded on this form and submitted to NYC DOT. For information pertaining to specific cafe design requirements, visit the Dining Out NYC website for program legislation, rules, and Setup Guides.

| Business Name: BRONX BREWERY | | | | |
|---|--|--|--|--|
| Cafe Address: 64 2ND AVE, NEW YORK, NY, 10003 | | | | |
| Application Number: 20240628010001 | | | | |
| Recommendation Response Deadline: 12/07/2024 | | | | |
| NYCDOT Internal Use Only | | | | |
| Sidewalk Cafe Setup Feedback: | Community Board chooses to WAIVE review | | | |
| Comments related to the cafe's physical footprint and dimensions | s: | | | |
| Comments related to pedestrian flow (i.e., visbility, safety , potential | al crowding): | | | |
| Comments related to potential conflicts with existing curb use (i.e., planters, bike racks, bus stops): Please check one of the recommendations below, either approval , denial , or approval with modifications relating to | | | | |
| the above application: | <u></u> | | | |
| Community Board recommends approval | Community Board recommends denial | | | |
| Community Board recommends approval w/ modifications | | | | |
| Recommended modifications (only if approved w/ modifications): | | | | |
| Applicant acknowledges and agrees to modifications relating to | the above referenced application | | | |
| Applicant acknowledges BUT does NOT agree with modificatio this box is checked, please provide NYC DOT with documentation | | | | |
| | | | | |

Restaurant Details- BRONX BREWERY (20240628010001)

Food Service Establishment Permit(FSEP)

FSEP#: 50118639

Expiration Date: 01/31/2026

DOHMH Status: CURRENT

Business Legal Name: THE BRONX BREWERY EAST VILLAGE, LLC

Assumed Name: BRONX BREWERY

Business Address: 64 2ND AVE, NEW YORK, NY 10003

Venue Type: Restaurant (with bar)

Last updated from DOHMH: 10/28/2024

Restaurant Information

Phone: (718) 402-1000

Email Address: evmanager@thebronxbrewery.com

DOS Information

DOS ID#: 5718290

Process Name: Damian Brown

DOS Address: 228 Watchung Avenue, Montclair, New Jersey 07043

NYS Liquor Authority Information

NYSLA Serial No: 05242415137

License Type: On-Premises

Name of License: The Bronx Brewery East Village LLC

Title of Representative: President

Name of Certificate Holder: The Bronx Brewery East Village LLC

User Information

Created By: Damian Brown

Created On: 6/24/2024 4:48:29 PM

Modified By: Damian Brown

Modified On: 6/24/2024 4:48:29 PM

Business hours

Sun: 12:00 PM- 1:00 AM

Mon: 12:00 PM- 11:00 PM

Tues: 12:00 PM- 11:00 PM


Wed: 12:00 PM- 11:00 PM

Thurs: 12:00 PM- 12:00 AM

Fri: 12:00 PM- 1:00 AM

Sat: 12:00 PM- 1:00 AM


Site Photos- BRONX BREWERY (20240628010001)











SECTION 1: Site Plan

- This Site Plan form is required to be uploaded in the "Sidewalk Site Plan" field of your online application.
- Refer to the How to Apply page in the Dining Out NYC website for more information about the application process.

| Identify Clear Path Requiremen | ts: |
|--|--|
| Clear path requirement for your sidewalk cafe can be | C1- Global Corridor (12 feet Clear Path) |
| found by identifying your corridor type on the DOT's Pedestrian Mobility Plan Pedestrian Demand Map. | C2- Regional Corridor (10 feet Clear Path) C3- Neighborhood Corridor, Community Connector, or Baseline Street (8 feet Clear Path) |

| Setu | p Area Identification : |
|------|---|
| | Please check this box if you plan to have outdoor dining located partially within private property. If you are uncertain, please request records from your property owner/manager. |
| | Please check this box if all or part of your sidewalk cafe is in a sidewalk widening area, developed pursuant to the NYC Zoning Resolution. If so, indicate the property line in the site plan drawing below. |

| DINING | NE |
|-----------|----|
| NYC O L L | |
| | |



Sidewalk Cafe Site Plan Form

| Applicant Name: | |
|------------------|--|
| Restaurant Name: | |
| Restaurant Nume. | |
| FSEP Number: | |

Drawing Requirements

Food service establishment frontage shown by:

- Line representing the establishment's space facing the sidewalk
- Length
- Labels

Private Property shown as:

Dashed line

Street names:

Labels on each street

Sidewalk shown as:

- Line representing street curb
- Width measured from building line to curb line

Building entrances shown as:

Label

Cafe perimeter shown as:

- Lines indicating perimeter
- Length and width

Set-up furniture (tables, chairs, etc.) shown as:

Lines or symbols at approximate location within setup

Elements (in Section 2 of this form) within 15 feet of cafe perimeter, shown as:

- Lines or symbols
- Distance from cafe perimeter
- Labels

Utility coverings (water/gas valves, and pull boxes) shown as:

Symbols representing the location within the setup

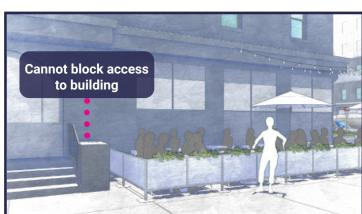
North arrow

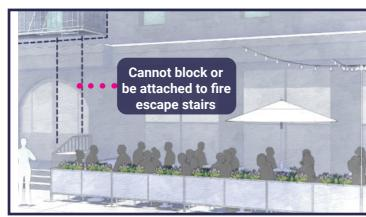
| | • |
|--|----------|
| | |
| | Pi |
| | · S |
| | |
| | |
| | |
| | S |
| | • |
| | B |
| | С |
| | • |
| | S sl |
| | • |
| | E |
| | a |
| | • |
| | U p |
| | |
| | N |
| Length of sidewalk cafe:feet Width of sidewalk cafe:feet | |

SECTION 2: Required Clearances

- Please provide distances from the following objects.
- Only provide a distance if the listed object is within 15 feet of your proposed setup.
- Refer to the <u>Setup Guides</u> in the Dining Out NYC website for more information regarding clearances.

| Elements with minimum 15 feet clearance from sidewalk cafe: | | | | | | |
|--|--|---------------------------------|--------|--|--|--|
| S01- Subway Stair: Open End | feet | | | | | |
| Elements with minimum 10 feet clearance from sidewalk cafe: | | | | | | |
| S02- Subway Elevator Entrance | feet | S04- MTA Curb Cut | feet | | | |
| S03- Exhaust Duct | feet | S05- FDNY Curb Cut | feet | | | |
| Elements with minimum 8 feet of | Elements with minimum 8 feet clearance from sidewalk cafe: | | | | | |
| S06- Street Tree Bed | feet | S13- Newsstand | feet | | | |
| S07- Mailbox | feet | S14- Streetlight | feet | | | |
| S08- LinkNYC Kiosk | feet | S15- Bus Stop Pole | feet | | | |
| S09- Wayfinding Kiosk | feet | S16- Fire Hydrant | feet | | | |
| S10- E-charging Station | feet | S17- Bus Stop Shelter | feet | | | |
| S11- Parking Meter | feet | S18- Traffic Signal | feet | | | |
| S12- SBS Fare Machine | feet | | | | | |
| Elements with minimum 5 feet of | learance from sid | ewalk cafe: | | | | |
| S19- CitiBike/Bike Share Station | feet | S24- Emergency Exit Hatch | feet | | | |
| S20- Bike Corral | feet | S25- Subway Stair: Closed End | feet | | | |
| S21- Micromobility Station | feet | S26- Subway Elevator: Non-Entry | feet | | | |
| S22- Primary Building Entrance | feet | S27- Siamese Connection | feet | | | |
| S23- Curb Cut | feet | | | | | |
| Elements with minimum 3 feet clearance from sidewalk cafe: | | | | | | |
| S28- Elevated Train Infrastructure | feet | S29- Transformer Vault | feet | | | |
| Elements with minimum 1 foot 6 inches clearance from sidewalk cafe elements: | | | | | | |
| S30- Vent Infrastructure: utility vent poles, vent grates, subway grates | inches | S31- Manholes | inches | | | |
| Check this box if none of the objects listed above are within 15 feet of the proposed setup. | | | | | | |
| | | | | | | |





SECTION 3: Material Requirements

- Please indicate which of the following materials will be part of your sidewalk cafe by checking the box next to the category. If applicable, please confirm the materials comply with the Dining Out NYC requirements by checking the box next to the associated requirement.
- Refer to the <u>Setup Guides</u> in the Dining Out NYC website for more information regarding materials.

| Materials Checklist: |
|--|
| *Required* |
| Perimeter Demarcation (All of the following must be met) |
| Perimeter demarcation must be clear and visible by using a lightweight and removable self-supporting base wall, railing, planter, fence, or stanchion and rope. Maximum height is 2 feet 6 inches (excluding planting(s)). |
| Not affixed to the sidewalk. |
| *Optional- Only check the material categories you intend to use in your sidewalk cafe* |
| Furnishings (if using, the first two below must be met) |
| Lightweight and easily movable. |
| Not affixed to the sidewalk. |
| Check here if you plan to place tables/chairs on top of a cellar or basement door. If so, please complete the <u>Cellar or Basement Door Certification</u> |
| Awnings Physically Attached to the Building (if using, all of the following must be met) |
| Minimum 8 feet height from the ground and does not exceed 10 feet height. |
| Easily removable, comprised of fire-grade and wind resistant materials. |
| Does not extend beyond the perimeter of the sidewalk cafe. |
| Complies with the New York City Building Code. Please note that this may require additional permits from DOB, and/or approval from the Landmarks Preservation Commission (LPC) as applicable. |
| Overhead Coverings/ Umbrellas (if using, all of the following must be met) |
| Minimum 7 feet height from the ground and does not exceed 10 feet height. |
| Easily removable, comprised of fire-grade and wind resistant materials. |
| Does not extend beyond the perimeter of the sidewalk cafe. |
| The umbrella/overhead covering has a weighted base and any supports are not affixed to the sidewalk. |
| Any support structures are of sufficient size and strength, made of durable materials, and free of defects. |
| Lighting and Electrical Connections (if using, all of the following must be met) |
| Any lighting is outdoor rated, properly secured, and lightweight. |
| Connection is directly connected to ground floor restaurant's power source and within the perimeter of the cafe. |
| Does not extend beyond the perimeter of the sidewalk cafe. |
| Does not exceed 10 feet in height. |
| Not attached to any City property, including street trees. |
| Electrical work complies with the applicable requirements set forth in DOT's rules and the New York City Electrical Code. Please note that this may require additional permits from DOB or FDNY, and/or approval from the Landmarks Preservation Commission (LPC) as applicable. |





COMMUNITY BOARD FEEDBACK PACKAGE

Please review this application and provide the required feedback.

DINING OUT NYC

Business Name:

BRONX BREWERY

COMMUNITY BOARD RECOMMENDATION FORM

This form is to be used by community boards during the cafe review process. Any comments from the community board should be recorded on this form and submitted to NYC DOT. For information pertaining to specific cafe design requirements, visit the Dining Out NYC website for program legislation, rules, and Setup Guides.

64 2ND AVE, NEW YORK, NY, 10003 **Cafe Location:** 20240628010001 **Application Number:** 11/27/2024 **Recommendation Response Deadline:** NYCDOT Internal Use Only **Roadway Cafe Setup Comments:** Comments related to the cafe's physical footprint and dimensions: Comments related to **pedestrian flow** (i.e., visbility, safety, potential crowding): Comments related to potential conflicts with existing curb use (i.e., planters, bike racks, bus stops): Overall recommendation for the cafe setup: Suggested modifications related to the above referenced application:

Restaurant Details- BRONX BREWERY (20240628010001)

Food Service Establishment Permit(FSEP)

FSEP#: 50118639

Expiration Date: 01/31/2026

DOHMH Status: CURRENT

Business Legal Name: THE BRONX BREWERY EAST VILLAGE, LLC

Assumed Name: BRONX BREWERY

Business Address: 64 2ND AVE, NEW YORK, NY 10003

Venue Type: Restaurant (with bar)

Last updated from DOHMH: 10/28/2024

Restaurant Information

Phone: (718) 402-1000

Email Address: evmanager@thebronxbrewery.com

DOS Information

DOS ID#: 5718290

Process Name: Damian Brown

DOS Address: 228 Watchung Avenue, Montclair, New Jersey 07043

NYS Liquor Authority Information

NYSLA Serial No: 05242415137

License Type: On-Premises

Name of License: The Bronx Brewery East Village LLC

Title of Representative: President

Name of Certificate Holder: The Bronx Brewery East Village LLC

User Information

Created By: Damian Brown

Created On: 6/24/2024 4:48:29 PM

Modified By: Damian Brown

Modified On: 6/24/2024 4:48:29 PM

Business hours

Sun: 12:00 PM- 1:00 AM

Mon: 12:00 PM- 11:00 PM

Tues: 12:00 PM- 11:00 PM


Wed: 12:00 PM- 11:00 PM

Thurs: 12:00 PM- 12:00 AM

Fri: 12:00 PM- 1:00 AM

Sat: 12:00 PM- 1:00 AM


Site Photos- BRONX BREWERY (20240628010001)











SECTION 1: Site Plan

- This Site Plan form is required to be uploaded in the "Roadway Site Plan" field of your online application.
- Refer to the How to Apply page in the Dining Out NYC website for more information about the application process.

Identify Permitted Parking Location:

- Identify the Parking Sign in front of or around the area where your roadway setup would be located.
- Roadway cafes can only be placed in:
 - Parking spaces, which include: metered and non-metered spaces, commercial parking, alternate side parking, angled parking and seasonally restricted parking.
 - 2. Loading areas, including loading only, truck loading, hotel loading, and no parking zones.
 - 3. Floating Parking Lane- a parking lane that is separated from the curb by a protected bicycle lane that is adjacent to the cur

Use the space below to draw or upload your Site Plan representing your cafe perimeters, furniture, and clearances.

| cing, | P1- Parking Space |
|-------|---------------------------|
| | P2- Loading Area |
| rb. | P3- Floating Parking Lane |





Roadway Cafe Site Plan Form

| Applicant Name: | |
|------------------|--|
| Restaurant Name: | |
| ECED Number | |

Drawing Requirements

Food service establishment frontage shown as:

- Line representing the establishment's space facing the sidewalk
- Length
- Label

Street names:

Labels on each street

Sidewalk shown as:

Line representing street curb

Roadway shown as:

Width of curbside lane

Cafe perimeter shown as:

- Lines indicating perimeter
- Length and width

Set-up furniture (tables, chairs, etc.) shown as:

 Lines or symbols at approximate location within setup

Elements (in Section 2 of this form) within 15 feet of cafe perimeter, shown as:

- Lines or symbols
- Distance from cafe perimeter
- Labels

Utility coverings (water/gas valves, and pull boxes) shown as:

Symbols representing the location within the setup

North arrow

| | Lei | noth of roadway cafe: | feet | Width of roadw |
|--|-----------------------|-----------------------|------|----------------|
| | | | | |
| | | | | |
| | | | | |
| | | | | |
| | | | | |
| | ├──Confirm this dista | ance—/ | | |
| | | | | |
| | | | | |
| | | | | |
| | | | | |

SECTION 2: Required Clearances

side of crosswalk (min. 20 foot distance)

(maintain 20 feet from curb line of intersecting

R22- No crosswalk present

street)

- Please provide distances from the following objects.
- Only provide a distance if the listed object is within 15 feet of your proposed setup.
- Refer to the <u>Setup Guides</u> in the Dining Out NYC website for more information regarding clearances.

| Elements with minimum 15 feet of | learance from r | oadway cafe: | | | |
|---|-------------------|---|---|--|--|
| R01- Subway Stair: Open End | feet | R02- Fire Hydrant | feet | | |
| Elements with minimum 10 feet clearance from roadway cafe: | | | | | |
| R03- Subway Elevator Entrance | feet | R05- MTA Curb Cut | feet | | |
| Elements with minimum 5 feet cl | earance from ro | adway cafe: | | | |
| R06- Curb Cut R07- Emergency Exit Hatch R08- Subway Stair: Closed End R09- Subway Elevator: Non-Entry R10- Bus Stop Pole: | feetfeetfeetfeet | R11- CitiBike/Bike Share Station R12- Bike Corral R13- Micromobility Station R14- Drainage Infrastructure | feetfeetfeetfeet | | |
| Non- Approaching Side | feet | | | | |
| Elements with minimum 3 feet cl | earance from roa | adway cafe: | | | |
| R15- Elevated Train Infrastructure | feet | R16- Transformer Vault | feet | | |
| Elements with minimum 1 foor ar | nd 6 inches clear | rance from roadway cafe: | | | |
| R17- Vent Infrastructure: utility vent poles, vent grates, subway grates | feet | R18- Manholes | inches | | |
| Elements with minimum 6 inches | clearance from | roadway cafe: | | | |
| R19- Thermoplastic Marking | feet | | | | |
| Roadway cafe distance from cros | swalks: | | | | |
| R20- Adjacent to non-approaching side of crosswalk (min. 8 foot distance) R21- Adjacent to approaching (stopping) | feet | crosswalk on fr | istance required om crosswalk on approaching side | | |

| _feet | Distance required from crosswalk on non-approaching side | Distance required from crosswalk on approaching side |
|-------|--|--|
| _feet | 8:00 | 20.0 |
| _feet | S S | |

Check this box if none of the objects listed above are within 15 feet of the proposed setup.

SECTION 3: Material Requirements

- Please indicate which of the following materials will be part of your roadway cafe by checking the box next to the category. If applicable, please confirm the materials comply with the Dining Out NYC requirements.
- Refer to the <u>Setup Guides</u> in the Dining Out NYC website for more information regarding materials.

| - | - | • | | \sim 1 | | | |
|---|-----|-------|------|----------|-----|------------|-------|
| П | 210 | ria | | ľ'n | 101 | N | list: |
| П | ate | ;ı ıa | ıo ' | VI. | | <i>-</i> N | IIOL. |

| <u>*Required*</u> | | | | | | |
|--|--|--|--|--|--|--|
| Barriers (All of the following must be met) | | | | | | |
| Maintained on all sides of the cafe except the side fronting the ground floor restaurant. | | | | | | |
| Not permanently affixed to the roadway. | | | | | | |
| 30-42 inches tall (excluding planting), and at least 4 inches in width. | | | | | | |
| Barriers are interconnected with each other. | | | | | | |
| Any cladding over the barriers is securely fastened or affixed. | | | | | | |
| Minimum 4 inches wide reflective strip on each barrier on the outward facing side. | | | | | | |
| Water-filled with a minimum of 150 pounds per linear foot of barrier length. | | | | | | |
| *Optional - Only check the material categories you intend to use in your roadway cafe* | | | | | | |
| Optional - Only check the material categories you intend to use in your roadway care | | | | | | |
| Flooring (if using, all of the following must be met) | | | | | | |
| Durable, lightweight, easily removable, mold-resistant, elevated from the ground level to allow for drainage, and removable to allow for cleaning. | | | | | | |
| Flush with the curb line (except if located on a slope, be flush to the greatest extent feasible), and compliant with applicable accessibility requirements. | | | | | | |
| Maintains a 6 inch covered channel between curb and base of flooring to allow for drainage. | | | | | | |
| Furnishings (if using, all of the following must be met) | | | | | | |
| Lightweight and easily movable. | | | | | | |
| Vertical Screenings (if using, all of the following must be met) | | | | | | |
| Located between the barrier and 6 feet above the cafe base or floor. | | | | | | |
| Located on the roadway facing side, does not extend the beyond the perimeter of the roadway cafe, and is not affixed to the outward facing side of barriers. | | | | | | |
| Easily removable, comprised of non-opaque, fire-grade, and wind resistant materials. | | | | | | |
| If within 50 feet of any regulatory or warning signs, does not exceed 46 inches in height. | | | | | | |
| Overhead Coverings/ Umbrellas (if using, all of the following must be met) | | | | | | |
| Minimum of 7 feet and maximum of 10 feet from the base or floor of the roadway cafe. | | | | | | |
| Has a weighted base and any support structures are not affixed to the outward facing side of barriers, are of sufficient size and strength, made of durable materials, and free of defects. | | | | | | |
| Easily removable, comprised of fire-grade and wind resistant materials. | | | | | | |
| If within 50 feet of any regulatory or warning signs, does not exceed 46 inches in height. | | | | | | |
| Lighting and Electrical Connections (if using, all of the following must be met) | | | | | | |
| Any lighting is outdoor rated, properly secured, and lightweight. | | | | | | |
| At least 14 feet above sidewalk, and 18 feet above roadway. | | | | | | |
| Not attached to any City property, including street trees. | | | | | | |
| Electrical work complies with the applicable requirements set forth in DOT's rules and the New York City Electrical Code. Please note that this may require additional permits from DOB or FDNY, and/or approval from the Landmarks Preservation Commission (LPC) as applicable. | | | | | | |