

# COMMUNITY BOARD FEEDBACK PACKAGE

Please review this application and provide the required feedback.

#### **DINING OUT NYC**

#### **COMMUNITY BOARD RECOMMENDATION FORM**

This form is to be used by community boards during the cafe review process. Any comments from the community board should be recorded on this form and submitted to NYC DOT. For information pertaining to specific cafe design requirements, visit the Dining Out NYC website for program legislation, rules, and Setup Guides.

Business Name:	KONA COFFEE AND COMPANY	
Cafe Address:	57 2ND AVE, NEW YORK, NY, 10003	
Application Number	er: 20240531010005	
Recommendation I	Response Deadline: 11/30/2024	
Sidewalk Cafe Setu	ıp Feedback:	Community Board chooses to <b>WAIVE</b> review
Comments related to	the cafe's <b>phyśical footprint and dimensio</b>	ns:
Comments related to	<b>pedestrian flow</b> (i.e., visbility, safety , poten	tial crowding):
Comments related to	potential conflicts with <b>existing curb use</b> (i	e., planters, bike racks, bus stops):
Please check one of the the above application:	e recommendations below, either <b>approval</b> ,	denial, or approval with modifications relating to
Community Board	recommends approval	Community Board recommends denial
Community Board	recommends approval w/ modifications	
Recommended modif	ications ( <b>only if approved w/ modifications</b>	):
Applicant acknowl	edges and agrees to modifications relating	to the above referenced application
		ions relating to the above referenced application. If tion of such agreement for NYC DOT's consideration.

#### Restaurant Details- KONA COFFEE AND COMPANY (20240531010005)

Food Service Establishment Permit(FSEP)

FSEP#: 50069763

Expiration Date: 09/30/2025

**DOHMH Status: CURRENT** 

**Business Legal Name: KONA COFFEE AND COMPANY INC** 

**Assumed Name: KONA COFFEE AND COMPANY** 

**Business Address: 57 2ND AVE, NEW YORK, NY 10003** 

Venue Type: Restaurant (no bar)

Last updated from DOHMH: 10/21/2024

**Restaurant Information** 

Phone: (917) 891-0613

Email Address: INFO@KONACOFFEE.NYC

**DOS Information** 

DOS ID#: 82080132

**Process Name: KONA COFFEE AND COMPANY INC** 

DOS Address: 360 West 43rd Street Apt S8A, New York, New York 10036

NYS Liquor Authority Information

Establishment serves alcohol: No

User Information

**Created By: Tae Kim** 

Created On: 3/23/2024 9:26:47 AM

Modified By: Chase Ridge

Modified On: 10/18/2024 10:46:54 AM

**Business hours** 

Sun: 7:00 AM- 7:00 AM

Mon: 7:00 AM- 7:00 PM

Tues: 7:00 AM- 7:00 PM

Wed: 7:00 AM- 7:00 PM

Thurs: 7:00 AM- 7:00 PM


Fri: 7:00 AM- 7:00 PM

Sat: 7:00 AM- 7:00 PM


### Site Photos- KONA COFFEE AND COMPANY (20240531010005)











### SECTION 1: Site Plan

- This Site Plan form is required to be uploaded in the "Sidewalk Site Plan" field of your online application.
- Refer to the <u>How to Apply</u> page in the Dining Out NYC website for more information about the application process.

Identify Clear Path Requireme	ents:
Clear path requirement for your sidewalk cafe can be	C1- Global Corridor (12 feet Clear Path)
found by identifying your corridor type on the DOT's	C2- Regional Corridor (10 feet Clear Path)
Pedestrian Mobility Plan Pedestrian Demand Map.	C3- Neighborhood Corridor, Community Connector, or Baselin Street (8 feet Clear Path)

ip Area Identification .
Please check this box if you plan to have outdoor dining located partially within private property. If you are uncertain, please request records from your property owner/manager.
Please check this box if all or part of your sidewalk cafe is in a sidewalk widening area, developed pursuant to the NYC Zoning Resolution. If so, indicate the property line in the site plan drawing below.

	ING	N
MTC O	4 4	



# **Sidewalk Cafe Site Plan Form**

Applicant Name:	
Restaurant Name:	
FSEP Number:	

#### **Drawing Requirements**

# Food service establishment frontage shown by:

- Line representing the establishment's space facing the sidewalk
- Length
- Labels

#### **Private Property shown as:**

Dashed line

#### Street names:

Labels on each street

#### Sidewalk shown as:

- Line representing street curb
- Width measured from building line to curb line

#### Building entrances shown as:

Label

#### Cafe perimeter shown as:

- Lines indicating perimeter
- Length and width

## Set-up furniture (tables, chairs, etc.) hown as:

Lines or symbols at approximate location within setup

# Elements (in Section 2 of this form) within 15 feet of cafe perimeter, shown as:

- Lines or symbols
- Distance from cafe perimeter
- Labels

# Utility coverings (water/gas valves, and pull boxes) shown as:

Symbols representing the location within the setup

North arrow


Hos the appeal helevy to draw or upleed years Cite Dien representing years acts nevigorators from there and electrones		
Use the space below to draw or upload your Site Plan representing your cafe perimeters, furniture, and clearances.		
		Fo
		Fo sh
		•
		•
		•
		Pr
		St
		•
		C:
		Sic.
		Bu
		•
		Ca
		•
		•
		Se sh
		•
		Ele wi
		Wi
		as •
		•
	- 1	Ut pu
		pu
		No
Length of sidewalk cafe:feet Width of sidewalk cafe:feet		

#### SECTION 2: Required Clearances

- Please provide distances from the following objects.
- Only provide a distance if the listed object is within 15 feet of your proposed setup.
- Refer to the <u>Setup Guides</u> in the Dining Out NYC website for more information regarding clearances.

elements with minimum 15 feet	clearance from si	dewalk care:	
S01- Subway Stair: Open End	feet		
Elements with minimum 10 feet	clearance from si	dewalk cafe:	
S02- Subway Elevator Entrance	feet	S04- MTA Curb Cut	feet
S03- Exhaust Duct	feet	S05- FDNY Curb Cut	feet
Elements with minimum 8 feet c	learance from sid	ewalk cafe:	
S06- Street Tree Bed	feet	S13- Newsstand	feet
S07- Mailbox	feet	S14- Streetlight	feet
S08- LinkNYC Kiosk	feet	S15- Bus Stop Pole	feet
S09- Wayfinding Kiosk	feet	S16- Fire Hydrant	feet
S10- E-charging Station	feet	S17- Bus Stop Shelter	feet
S11- Parking Meter	feet	S18- Traffic Signal	feet
S12- SBS Fare Machine	feet		
Elements with minimum 5 feet c	learance from sid	ewalk cafe:	
S19- CitiBike/Bike Share Station	feet	S24- Emergency Exit Hatch	feet
S20- Bike Corral	feet	S25- Subway Stair: Closed End	feet
S21- Micromobility Station	feet	S26- Subway Elevator: Non-Entry	feet
S22- Primary Building Entrance	feet	S27- Siamese Connection	feet
S23- Curb Cut	feet		
Elements with minimum 3 feet c	learance from sid	ewalk cafe:	
S28- Elevated Train Infrastructure	feet	S29- Transformer Vault	feet
Elements with minimum 1 foot 6	inches clearance	from sidewalk cafe elements:	
S30- Vent Infrastructure: utility vent poles, vent grates, subway grates	inches	S31- Manholes	inches
Check this box if none of the ob	jects listed above a	re within 15 feet of the proposed setu	up.





#### SECTION 3: Material Requirements

- Please indicate which of the following materials will be part of your sidewalk cafe by checking the box next to the category. If applicable, please confirm the materials comply with the Dining Out NYC requirements by checking the box next to the associated requirement.
  - Refer to the <u>Setup Guides</u> in the Dining Out NYC website for more information regarding materials.

laterials Checklist:
*Required*
Perimeter Demarcation (All of the following must be met)
Perimeter demarcation must be clear and visible by using a lightweight and removable self-supporting base wall, railing, planter, fence, or stanchion and rope.  Maximum height is 2 feet 6 inches (excluding planting(s)).  Not affixed to the sidewalk.
*Optional- Only check the material categories you intend to use in your sidewalk cafe*
Furnishings (if using, the first two below must be met)
Lightweight and easily movable.
Not affixed to the sidewalk.
Check here if you plan to place tables/chairs on top of a cellar or basement door. If so, please complete the <u>Cellar or Basement Door Certification</u>
Awnings Physically Attached to the Building (if using, all of the following must be met)
Minimum 8 feet height from the ground and does not exceed 10 feet height.
Easily removable, comprised of fire-grade and wind resistant materials.
Does not extend beyond the perimeter of the sidewalk cafe.
Complies with the New York City Building Code. Please note that this may require additional permits from DOB, and/or approval from the Landmarks Preservation Commission (LPC) as applicable.
Overhead Coverings/ Umbrellas (if using, all of the following must be met)
Minimum 7 feet height from the ground and does not exceed 10 feet height.
Easily removable, comprised of fire-grade and wind resistant materials.
Does not extend beyond the perimeter of the sidewalk cafe.
The umbrella/overhead covering has a weighted base and any supports are not affixed to the sidewalk.
Any support structures are of sufficient size and strength, made of durable materials, and free of defects.
Lighting and Electrical Connections (if using, all of the following must be met)
Any lighting is outdoor rated, properly secured, and lightweight.
Connection is directly connected to ground floor restaurant's power source and within the perimeter of the cafe.
Does not extend beyond the perimeter of the sidewalk cafe.
Does not exceed 10 feet in height.
Not attached to any City property, including street trees.
Electrical work complies with the applicable requirements set forth in DOT's rules and the New York City Electrical Code. Please note that this may require additional permits from DOB or FDNY, and/or approval from the Landmarks Preservation Commission (LPC) as applicable.