



COMMUNITY BOARD FEEDBACK PACKAGE

Please review this application and provide the required feedback.

DINING OUT NYC

COMMUNITY BOARD RECOMMENDATION FORM

This form is to be used by community boards during the cafe review process. Any comments from the community board should be recorded on this form and submitted to NYC DOT. For information pertaining to specific cafe design requirements, visit the Dining Out NYC website for program legislation, rules, and Setup Guides.

| Business Name: | | | | | | |
|--------------------------------------------------------------------------------------------------------------------------------------------------------------------------------------------------------------------------------------------------------------------------------------------------------------------------------------------|------------------------------------------------|--|--|--|--|--|
| Cafe Address: | | | | | | |
| Application Number: | | | | | | |
| CB Review Deadline (on date or next business day NYCDOT Internal Use Only |): | | | | | |
| Sidewalk Cafe Setup Feedback: | Community Board chooses to WAIVE review | | | | | |
| Comments related to the cafe's physical footprint and dime | ensions: | | | | | |
| Comments related to pedestrian flow (i.e., visbility, safety , p | otential crowding): | | | | | |
| Comments related to potential conflicts with existing curb use (i.e., planters, bike racks, bus stops): | | | | | | |
| Please check one of the recommendations below, either approval , denial , or approval with modifications <u>relating to the above application</u> : | | | | | | |
| Community Board recommends approval | Community Board recommends denial | | | | | |
| Community Board recommends approval w/ modifications | | | | | | |
| Recommended modifications (only if approved w/ modifications) | tions): | | | | | |
| Applicant acknowledges and agrees to modifications relating to the above referenced application Applicant acknowledges BUT does NOT agree with modifications relating to the above referenced application. If this box is checked, please provide NYC DOT with documentation of such agreement for NYC DOT's consideration. | | | | | | |
| | | | | | | |

RESTAURANT DETAILS

Food Service Establishment Permit(FSEP)

FSEP#: 50045647

Expiration Date: 01/31/2026 DOHMH Status: CURRENT

Business Legal Name: WU'S WONTON KING, INC

Assumed Name: WU'S WONTON KING

Business Address: 165 EAST BROADWAY, NEW YORK, NY 10002

Venue Type: Restaurant (no bar)

Last updated from DOHMH: 04/21/2025

Restaurant Information

Entity Type: Corporation Phone: (212) 477-1112

Email Address: WUSWONTONKING165@GMAIL.COM

DOS Information

DOS ID#: 4831870

Process Name: WU'S WONTON KING INC

DOS Address: 165 E BROADWAY, NEW YORK, New York 10002

NYS Liquor Authority Information

NYSLA Serial No: 024022100969 License Type: On-Premises

Name of License: YONGZAN WU Title of Representative: PRESIDENT

Name of Certificate Holder: WUS WONTON KING INC

Business hours

Sun:

10:00 AM- 10:00 PM

Mon:

10:00 AM- 10:00 PM

Tues:

10:00 AM- 10:00 PM

Wed:

10:00 AM- 10:00 PM

Thurs:

10:00 AM- 10:00 PM

Fri:

10:00 AM- 10:00 PM

Sat:

10:00 AM- 10:00 PM

SECTION 1: Site Plan

- This Site Plan form is required to be uploaded in the "Sidewalk Site Plan" field of your online application.
- Refer to the <u>How to Apply</u> page in the Dining Out NYC website for more information about the application process.

Identify Clear Path Requirements:

Clear path requirement for your sidewalk cafe can be found by identifying your corridor type on the DOT's Pedestrian Mobility Plan Pedestrian Demand Map.

- C1- Global Corridor (12 feet Clear Path)
- C2- Regional Corridor (10 feet Clear Path)
- C3- Neighborhood Corridor, Community Connector, or Baseline Street (8 feet Clear Path)

Setup Area Identification:

- Please check this box if you plan to have outdoor dining located partially within private property. If you are uncertain, please request records from your property owner/manager.
- Please check this box if all or part of your sidewalk cafe is in a sidewalk widening area, developed pursuant to the NYC Zoning Resolution. If so, indicate the property line in the site plan drawing below.





Sidewalk Cafe Site Plan Form

Applicant Name:

YONGZAN WU

Restaurant Name:

Wu's Wonton King

FSEP Number:

50045647

Drawing Requirements

Food service establishment frontage shown by:

- Line representing the establishment's space facing the sidewalk
- Length
- Labels

Private Property shown as:

Dashed line

Street names:

Labels on each street

Sidewalk shown as:

- Line representing street curb
- Width measured from building line to curb line

Building entrances shown as:

Label

Cafe perimeter shown as:

- Lines indicating perimeter
- Length and width

Set-up furniture (tables, chairs, etc.) shown as:

Lines or symbols at approximate location within setup

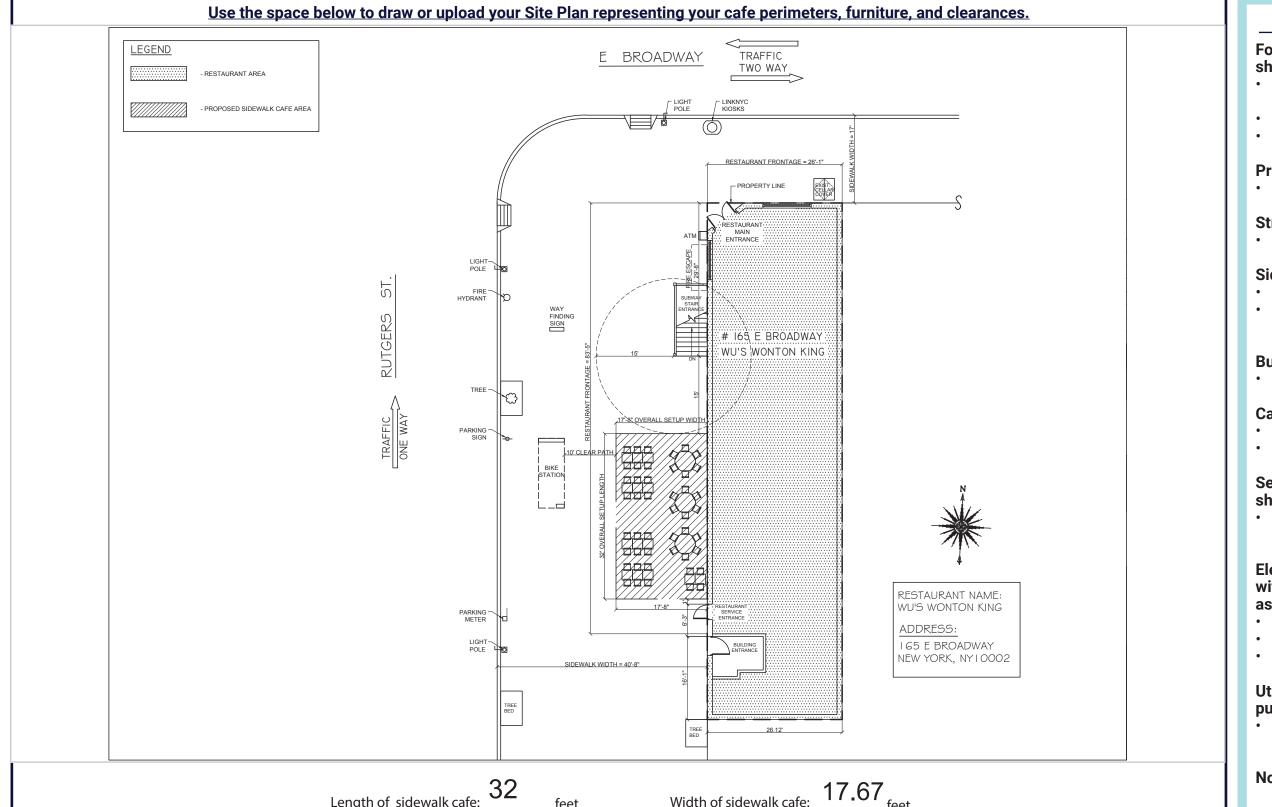
Elements (in Section 2 of this form) within 15 feet of cafe perimeter, shown as:

- Lines or symbols
- Distance from cafe perimeter
- Labeis

Utility coverings (water/gas valves, and pull boxes) shown as:

Symbols representing the location within the setup

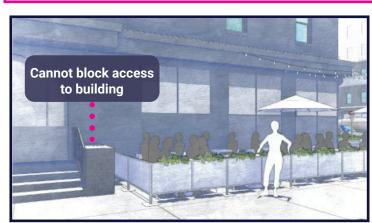
North arrow

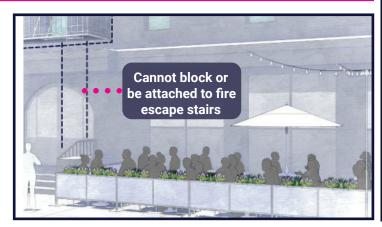


SECTION 2: Required Clearances

- Please provide distances from the following objects.
- Only provide a distance if the listed object is within 15 feet of your proposed setup.
- Refer to the <u>Setup Guides</u> in the Dining Out NYC website for more information regarding clearances.

| Elements with minimum 15 feet | t clearanc | e from si | dewalk cafe: | | |
|--------------------------------------------------------------------------------|--------------|-----------|----------------------------------------|-----|----------|
| S01- Subway Stair: Open End | 15 | feet | | | |
| Elements with minimum 10 feet | t clearanc | e from si | dewalk cafe: | | |
| S02- Subway Elevator Entrance | | feet | S04- MTA Curb Cut | | _feet |
| S03- Exhaust Duct | | feet | S05- FDNY Curb Cut | | _feet |
| Elements with minimum 8 feet | clearance | from sid | lewalk cafe: | | |
| S06- Street Tree Bed | | feet | S13- Newsstand | | _feet |
| S07- Mailbox | | feet | S14- Streetlight | | feet |
| S08- LinkNYC Kiosk | | feet | S15- Bus Stop Pole | | _feet |
| S09- Wayfinding Kiosk | | feet | S16- Fire Hydrant | | _feet |
| S10- E-charging Station | | feet | S17- Bus Stop Shelter | | _feet |
| S11- Parking Meter | | feet | S18- Traffic Signal | | _feet |
| S12- SBS Fare Machine | _ | feet | | | |
| Elements with minimum 5 feet | clearance | from sid | lewalk cafe: | | |
| S19- CitiBike/Bike Share Station | 10 | feet | S24- Emergency Exit Hatch | | _feet |
| S20- Bike Corral | | feet | S25- Subway Stair: Closed End | | _feet |
| S21- Micromobility Station | | feet | S26- Subway Elevator: Non-Entry | | _feet |
| S22- Primary Building Entrance | | feet | S27- Siamese Connection | | _feet |
| S23- Curb Cut | | feet | | | |
| Elements with minimum 3 feet | clearance | from sid | ewalk cafe: | | |
| S28- Elevated Train Infrastructure | | feet | S29- Transformer Vault | | _feet |
| Elements with minimum 1 foot | 6 inches | clearance | e from sidewalk cafe elements: | | |
| S30- Vent Infrastructure: utility vent poles, vent grates, subway grates | | inches | S31- Manholes | | _ inches |
| Check this box if none of the ok | ojects liste | d above a | re within 15 feet of the proposed setu | лр. | |





SECTION 3: Material Requirements

- Please indicate which of the following materials will be part of your sidewalk cafe by checking the box next to the category. If applicable, please confirm the materials comply with the Dining Out NYC requirements by checking the box next to the associated requirement.
- Refer to the <u>Setup Guides</u> in the Dining Out NYC website for more information regarding materials.

| erials Checklist: | | | | |
|-----------------------------------------------------------------------------------------------------------------------------------------------------------------------------------------------------------------------------------------------------------|--|--|--|--|
| *Required* | | | | |
| Perimeter Demarcation (All of the following must be met) | | | | |
| Perimeter demarcation must be clear and visible by using a lightweight and removable self-supporting base wall, railing, planter, fence, or stanchion and rope. Maximum height is 2 feet 6 inches (excluding planting(s)). Not affixed to the sidewalk. | | | | |
| *Optional- Only check the material categories you intend to use in your sidewalk cafe* | | | | |
| Furnishings (if using, the first two below must be met) | | | | |
| Lightweight and easily movable. | | | | |
| Not affixed to the sidewalk. | | | | |
| Check here if you plan to place tables/chairs on top of a cellar or basement door. If so, please complete the Cellar | | | | |

Awnings Physically Attached to the Building (if using, all of the following must be met)

- Minimum 8 feet height from the ground and does not exceed 10 feet height.
- Easily removable, comprised of fire-grade and wind resistant materials.
- Does not extend beyond the perimeter of the sidewalk cafe.
- Complies with the New York City Building Code. Please note that this may require additional permits from DOB, and/or approval from the Landmarks Preservation Commission (LPC) as applicable.

Overhead Coverings/ Umbrellas (if using, all of the following must be met)

- Minimum 7 feet height from the ground and does not exceed 10 feet height.
- Easily removable, comprised of fire-grade and wind resistant materials.
- Does not extend beyond the perimeter of the sidewalk cafe.
- The umbrella/overhead covering has a weighted base and any supports are not affixed to the sidewalk.
- Any support structures are of sufficient size and strength, made of durable materials, and free of defects.

<u>Lighting and Electrical Connections (if using, all of the following must be met)</u>

- Any lighting is outdoor rated, properly secured, and lightweight.
- Connection is directly connected to ground floor restaurant's power source and within the perimeter of
- Does not extend beyond the perimeter of the sidewalk cafe.
- Does not exceed 10 feet in height.

or Basement Door Certification

- Not attached to any City property, including street trees.
- Electrical work complies with the applicable requirements set forth in DOT's rules and the New York City Electrical Code. Please note that this may require additional permits from DOB or FDNY, and/or approval from the Landmarks Preservation Commission (LPC) as applicable.