



Eric Adams Mayor Ydanis Rodriguez Commissioner

COMMUNITY BOARD FEEDBACK PACKAGE

Please review this application and provide the required feedback.

DINING OUT NYC

COMMUNITY BOARD RECOMMENDATION FORM

This form is to be used by community boards during the cafe setup review process. Any comments from the community board should be recorded on this form and submitted to NYC DOT. For information pertaining to specific cafe setup design requirements, visit the Dining Out NYC website for program legislation, rules, and Setup Guides.

Business Name: MOTEL NO TELL				
Cafe Setup Address: 210 AVENUE A, NEW YORK, NY, 10009				
Application Number: 20240402010004	l de la construcción de la constru			
Recommendation Response Deadline:	6/22/2024			
NYCDOT Internal Use Only				
Sidewalk Cafe Setup Feedback:	Community Board o	chooses to WAIVE review		
Comments related to the cafe setup's physical footprint and dimensions:				
Comments related to pedestrian flow (i.e., visbi	lity, safety , potential crowding):			
Comments related to potential conflicts with ex	tisting curb use (i.e., planters, bike racks, bus sto	ops):		
Please check one of the recommendations below	v, either approval, denial , or approval with modif	ications:		
Community Board recommends approval Community Board recommends denial				
Community Board recommends approval w	/ modifications			
Recommended modifications (only if approved w/ modifications):				
Applicant acknowledges and agrees to mod	ifications			
Applicant acknowledges BUT does NOT agr				
Applicant Authorizing Name	Applicant Authorizing Signature	Date		
	Applicant Autionzing Signature	Date		
Community Board Authorizing Name	Community Board Authorizing Signature	Date		

RESTAURANT DETAILS

Food Service Establishment Permit(FSEP) FSEP#: 50135293 Expiration Date: 04/30/2025 DOHMH Status: CURRENT Business Legal Name: ALPHABET CITY GROUP LLC Assumed Name: MOTEL NO TELL Business Address: 210 AVENUE A, NEW YORK, NY 10009

Restaurant Information

Entity Type: Limited Liability Corporation (LLC) Employer Identification Number: 88-3566006 Phone: (646) 368-9775 Email Address: <u>roberta0323@gmail.com</u>

Emergency Contact Information

First Name: **richard** Last Name: **armstrong** Phone: **(646) 515-7455** Email Address: <u>richie@motelnotellnyc.com</u>

DOS Information

DOS ID#: 6545898 Process Name: Motel no Tell DOS Address: 210 Avenue A, New York, New York 10009

NYS Liquor Authority Information


NYSLA Serial No: **1354874** License Type: **On-Premises** Name of License: **Alphabet city group llc** Title of Representative: **members** Name of Certificate Holder: **Motel no Tell**


Business hours


Sun: 11:00 AM- 12:00 PM Mon: 4:00 PM- 12:00 AM Tues: 4:00 AM- 1:00 AM Wed: 4:00 AM- 1:00 AM Thurs: 4:00 AM- 2:00 AM Fri: 4:00 AM- 2:00 AM


SITE PHOTOS











SECTION 1: Site Plan

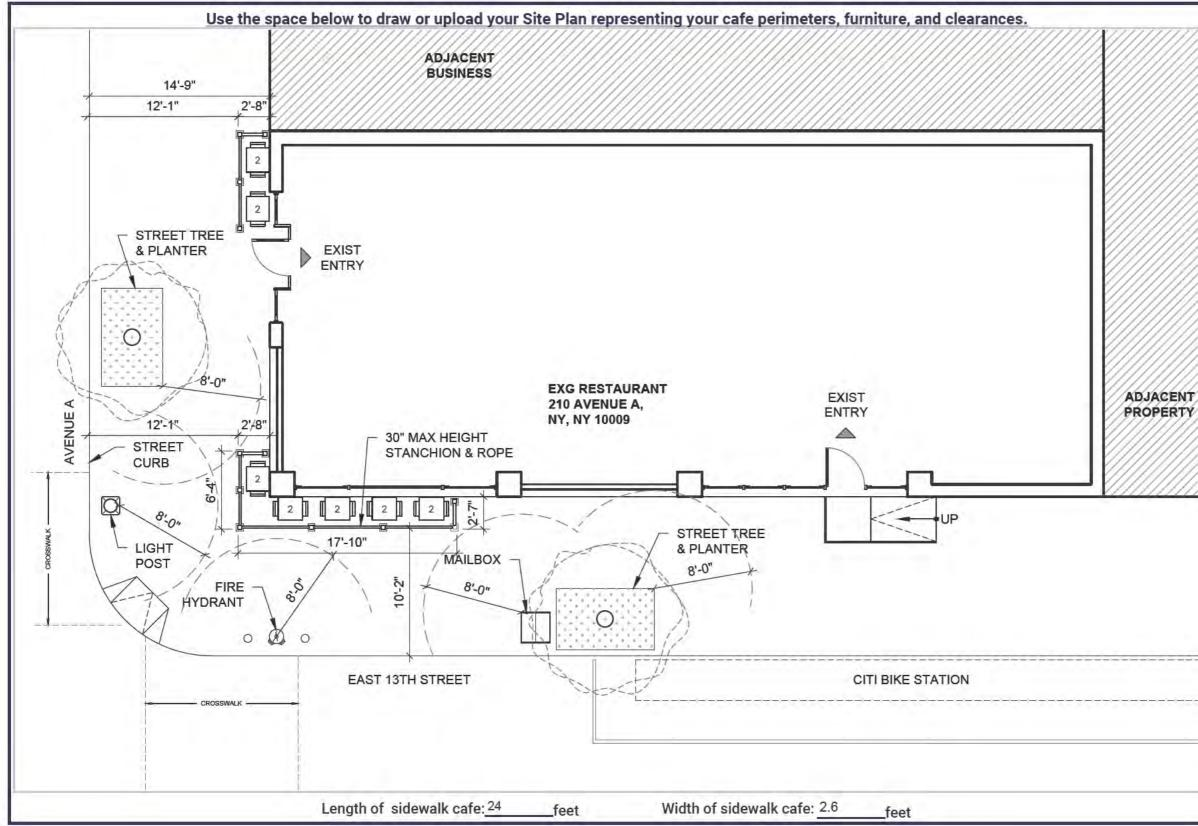
- This Site Plan form is required to be uploaded in the "Sidewalk Site Plan" field of your online application.
- Refer to the How to Apply page in the Dining Out NYC website for more information about the application process.

Identify Clear Path Requirements:

- Clear path requirement for your sidewalk cafe can be found by identifying your corridor type on the DOT's Pedestrian Mobility Plan Pedestrian Demand Map on Open Data.
- C1- Global Corridor (12 feet Clear Path)
- C2- Regional Corridor (10 feet Clear Path)
- C3- Neighborhood Corridor (8 feet Clear Path)
- C4- Community Connector (8 feet Clear Path)
- C5- Baseline Street (8 feet Clear Path)

Setup Area Identification :


- Please check this box if you plan to have outdoor dining located within private property. If so, indicate the property line in the site plan drawing below.
- Please check this box if all or part of your sidewalk cafe is in a sidewalk widening area, developed pursuant to the NYC Zoning Resolution. If so, indicate the property line in the site plan drawing below.





Ydanis Rodriguez

Sidewalk Cafe Site Plan Form



Alex Watanabe

La Diaspora

50130763

Drawing Requirements

Food service establishment frontage shown by:

- Line representing space occupied in building
- Labels

Applicant Name:

Restaurant Name:

Street names:

Labels on each street

Sidewalk shown as:

- Line representing street curb
- Width measured from building line to curb line

Primary building entrance shown as:

- Label
- Distance from proposed setup

Cafe perimeter shown as:

- Line
- Length and width
- (Dashed line) representing Private Property Line

Set-up furniture (tables, chairs, etc.) shown as:

Lines or symbols at approximate location within setup

Sidewalk elements or objects shown as:

- Lines or symbols
- Labels
- Distance from cafe perimeter

Utility coverings shown as:

- Symbols representing the approximate shape of the covering within the setup
 - MANHOLE COVER
 - UTILITY COVERING

SECTION 2: Required Clearances

- Please provide distances from the following objects.
- Only provide a distance if the listed object is within 15 feet of your proposed setup.
- Leave box blank if not applicable.
- Refer to the <u>Setup Guides</u> in the Dining Out NYC website for more information regarding clearances.

Elements with minimum 15 feet cle	earance from	sidewalk cafe:		
S01- Subway Stair: Open End	feet			
Elements with minimum 10 feet cle	earance from	sidewalk cafe:		
S02- Subway Elevator Entrance	feet	S04- MTA Curb Cut	feet	
S03- Exhaust Duct	feet	S05- FDNY Curb Cut	feet	
Elements with minimum 8 feet clea	arance from si	dewalk cafe:		
S06- Street Tree Bed 8	feet	S13- Newsstand	feet	
S07- Mailbox 8	feet	S14- Streetlight	9 feet	
S08- LinkNYC Kiosk	feet	S15- Bus Stop Pole	feet	
S09- Wayfinding Kiosk	feet	S16- Fire Hydrant	8.5 feet	
S10- E-charging Station	feet	S17- Bus Stop Shelter	feet	
S11- Parking Meter	feet	S18- Traffic Signal	feet	
S12- Select Bus Service Fare Machine	feet			
Elements with minimum 5 feet clea	arance from si	dewalk cafe:		
S19- CitiBike/Bike Share Station 1	4 feet	S24- Emergency Exit Hatch	feet	
S20- Bike Corral	feet	S25- Subway Stair: Closed End	feet	
S21- Micromobility Station	feet	S26- Subway Elevator: Non-Entry	feet	
S22- Primary Building Entrance	feet	S27- Siamese Connection	feet	
S23- Curb Cut 8	feet			
Elements with minimum 3 feet clea	arance from si	dewalk cafe:		
S28- Elevated Train Infrastructure	feet			
S29- Transformer Vault	feet			
Elements with minimum 1 foot 6 inches clearance from sidewalk cafe elements:				
S30- Vent Infrastructure	inches	5		
Cannot block access to building Cannot block or be attached to fire escape stairs				

SECTION 3: Material Requirements

- Please indicate which of the following materials will be part of your sidewalk cafe by checking the box next to the category. If applicable, please confirm the materials comply with the Dining Out NYC requirements by checking the box next to the associated requirement.
- Refer to the Setup Guides in the Dining Out NYC website for more information regarding materials.

Materia	s Checklist:	
*Require Perimeter Demarcation Perimeter demarcation must be clear and visible I base wall, railing, planter, fence, or stanchion and Maximum height is 2 feet 6 inches (excluding plan Not affixed to the sidewalk.		
	*Optional- Only check the material categories y	
	nishings Lightweight and easily movable. Not affixed to the sidewalk. nings (Physically attached to the building)	
	 Minimum 8 feet height from the ground and does n Easily removable, comprised of fire-grade and wind Does not extend beyond the perimeter of the sidew Complies with the New York City Building Code and Commission, as applicable. 	
	erhead Coverings/ Umbrellas Minimum 7 feet height from the ground and does n Easily removable, comprised of fire-grade and wind Does not extend beyond the perimeter of the sidew The umbrella/overhead covering has a weighted ba Any support structures are of sufficient size and st	
Li	 hting and Electrical Connections Any lighting is outdoor rated, properly secured, and Connection is directly connected to ground floor rethe cafe. Does not extend beyond the perimeter of the sidew Does not exceed 10 feet in height. Not attached to any City property, including street to Electrical work complies with the applicable require City Electrical Code. 	

Please check this box if you are submitting additional documents for review. Documents may include technical drawings prepared by a licensed professional.

using a lightweight and removable self-supporting pe. ng(s)).

u intend to use in your sidewalk cafe*

ot exceed 10 feet height.

resistant materials.

alk cafe.

the requirements of the Landmarks Preservation

ot exceed 10 feet height.

resistant materials.

alk cafe.

se and any supports are not affixed to the sidewalk. ength, made of durable materials, and free of defects.

lightweight.

taurant's power source and within the perimeter of

alk cafe.

ees.

ments set forth in the DOT's rules and the New York