

Neighborhood Development Area Profiles

Instructions & Guidance

OBJECTIVE

The goal of your Neighborhood Development Area profile is to help develop funding priorities in your NDA; inform DYCD policies and practices; and identify and connect with additional resources to strengthen your community.





Your profile is part of DYCD's Citywide Community Needs Assessment, which is one of the most important planning tools utilized by the agency for informing program development. To create your profile, we engaged key stakeholders and members in your community to yield invaluable data regarding needs, access to, and availability of resources.

To conduct this assessment, DYCD used a variety of methods for data collection, with the main device being a series of surveys and public hearings.

2 FORMULATION OF NEEDS

To determine needs in your community, we asked community members the following questions:

What programs and services did you and your household receive within the last 12 months?

What are the programs or services that you and your household were unable to access for any reason within the last 12 months?

What are the programs or services you believe are most needed in your community?

3 PROGRAM & SERVICE RESPONSE OPTIONS



To answer these questions, respondents were provided with 29 program, service, and activity topics as response options:

Adult Education/Literacy
Afterschool Programs
Assistance Starting a Business
Child care/Head Start
College preparation
Domestic violence assistance
Education/Career Counseling
Emergency Counseling
English Classes (ESL)
Eviction Prevention
Family counseling
Financial assistance
Financial education/literacy
Food and nutrition assistance

Health Care
Heating/Utility assistance
Housing Assistance
Income Tax Assistance
Interpersonal Conflict Resolution/Mediation
Job skills/Employment training
Legal Services
Other
Parenting support
Safety/Crime prevention
Senior citizen services
Substance abuse assistance
Summer recreation services
Transportation
Veteran's Services



To make this data actionable, we the grouped these topics into categories as follows:







Food & Nutrition Assistance
Health Care
Financial Assistance
Legal Services
Transportation
Heating/Utility Assistance
Income Tax Assistance
Housing Assistance
Safety & Crime Prevention
Emergency Shelter
Eviction Prevention
Substance Abuse Assistance

English Classes Adult Education/Literacy College Preparation Financial Education/Literacy

Education/Career Counseling Job Skills/Employment Training Assistance Starting a Business

> Afterschool Programs Summer Recreation

Child Care/Head Start
Domestic Violence Assistance
Family Counseling
Parenting Support
Interpersonal Conflict Resolution/Mediation

Senior Citizen Services Veteran's Services **Basic Needs**

Education

Employment & Career Advancement

Out of School Time

Family Supports

Support for Special Populations




Assian Points



Upon completion of these categorizations, DYCD analyzed the frequency with which each stakeholder selected each program, service, and activity topic. Based on this analysis, we identified the top 10 topics selected by respondents. From there, points were attributed to each category based on the associated topic's ranking. The higher the topic was ranked, the more points were given.



Once the points were distributed, a sum was calculated to determine the needs you see in your profile!





Community Needs Assessment

Neighborhood Development Area Brooklyn 9: Crown Heights South

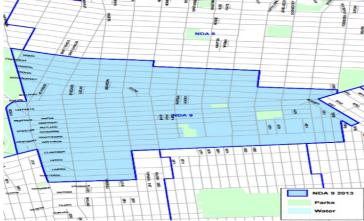
NDA Brooklyn 9

Demographic Profile











INTRODUCTION

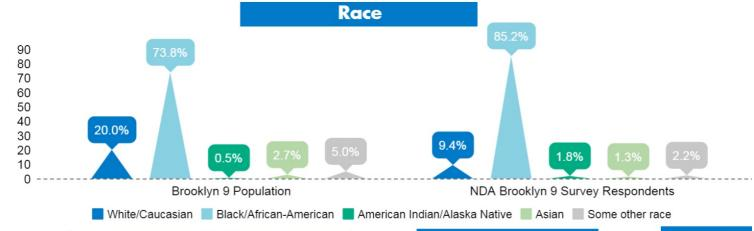
Overall, 236 people in NDA Brooklyn 9 participated in the Community Needs Assessment Adult Survey. The average age of survey respondents was 46. In terms of gender, 68 percent of respondents selected Female and 32 percent selected Male.

NDA Brooklyn 9 Snapshot

 Total Population
 110,823

 Total Population, 18 Years Old +
 85,396

 Population below poverty level
 22.6%



Top Languages Spoken at Home*

Bronx 8 Population

1. Spanish 2. Kru, Ibo, Yoruba 3. Chinese

4. Russian

NDA Bronx 8 Survey Respondents

Spanish
 Arabic
 Bengali

Ethnicity

Hispanic/Latino Origin

Brooklyn 9 Population

NDA Brooklyn 9 Survey Respondents 9.1%

2%

Population

Foreign Born

41.9%

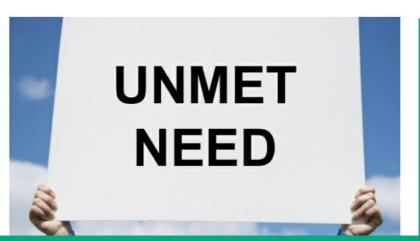
NDA Brooklyn 9

Program, Service & Activity Needs









Adults in NDA Brooklyn 9

SUMMARY OF NEEDS

With respect to programs, services, and/or activities under the CNA categories:

Respondents indicated that those categorized as Basic Needs and Out of School Time were identified as most "utilized," "needed, but not received," and most "needed" in their community.

Although respondents indicated that those categorized as Education were most "utilized" and "needed, but not received", they were not among the most "needed" in their community.

In contrast, respondents indicated that those categorized as Employment and Career Advancement were among the "most needed" in their community, but they were not among the most "utilized" or "needed" by respondents.

STAKEHOLDER INPUT

Key Informants (Elected Officials & Community Board Leadership):

The most needed programs or services identified by key informants in NDA Brooklyn 9 were housing assistance and legal services

Public Hearings:

The most referenced issues that emerged from a public hearing conducted by DYCD in NDA Brooklyn 9 on January 11, 2017 were senior citizen services and access to health insurance/services, followed by housing/homelessness.

Utilization Trends

Programs, services, and/or activities that respondent and their household members received within the last 12 months

#1 Basic Needs #3
Education

#2
Out of School Time

Service Gaps

Programs, services, and/or activities that respondent and their household needed, but did not receive within the last 12 months







#1 Basic Needs **#2**Out of School Time

#**3**Education

Community Needs

Programs, services, and/or activities that respondents believe is most needed in NDA Brooklyn 9



#1Basic Needs



#2
Out of School Time



#3
Employment &
Career
Advancement

NDA Brooklyn 9

Resources Available in Your NDA









DYCD Programs in Brooklyn 9***



NDA Educational Support: HS..

Other City Agencies****



Basic Needs



Mayor's Office of Immigrant Affairs Administration of Children's Services: - Juvenile Justice Program

Department for the Aging: -Home Delivered Meals & In-Home Services

Department of Health & Mental Hygeine:
-NYC Teens Connection

-Family Resource Centers Human Resources Administration:

-Cash Assistance Supplemental Nutrition Assistance (SNAP) -Office of Child Support Enforcement Office of Citywide Health Insurance Access



Department of Consumer Affairs:
- Office of Financial Empowerment

Department of Education
-Living for the young family
through Education Program
-Division of English Language
Learners



Department for the Aging: -Job Training & Advocacy

Department of Small Business Services: -Workforce 1 Career Center Community Partners Program

Human Resources Administration -Employment Services





Human Resources Administration
- Domestic Violence Support
-Office of Child Support Enforcement

Department for the Aging:
-Elder Abuse & Crime Victim Services

Department of Health & Mental Hygeine:
-District Public Health Offices
-Newborn Home Visiting Program
-Nurse Family Partnership

Administration for Children's Services
-Adult Protective Services
-Preventive Services
-Keeping Children Safe

Mayor's Office to Combat Domestic Violence -Healthy Relationship Training Academy







Social Security Administration

Department of Finance
-Senior Citizen Rent Increase Exemption
-Disability Rent Increase Exemption

SUPPLEMENTARY DATA BROOKLYN NDA 9

What are the programs or services that you and your household received within the last 12 months?

Brooklyn NDA 9: Activity, Program, or Service: Needed and Received		
Afterschool Programs	24%	
Income Tax Assistance	14%	
Health Care (Dental, Medical, Mental Health Services)	11%	
Food and Nutrition Assistance	8%	
Summer Recreation	8%	
Legal Services	7%	
College Preparation	7%	
Adult Education/Literacy	6%	
Housing Assistance	5%	
Child Care/Head Start	5%	
Education/Career Counseling	4%	
Job Skills/Employment Training	4%	
Transportation	4%	
Financial Assistance	3%	
Financial Education/Literacy	3%	
Heating/Utility Assistance	3%	
Parenting Support	3%	
English Classes	2%	
Eviction Prevention	2%	
Safety/Crime Prevention	2%	
Assistance Starting a Business	1%	
Emergency Shelter	1%	
Substance Abuse Assistance	1%	
Domestic Violence Prevention	1%	
Veteran's Services	1%	
Interpersonal Conflict Resolution/Mediation	0%	
Family Counseling	0%	
Senior Citizen Services	0%	

SUPPLEMENTARY DATA BROOKLYN NDA 9

What are the programs or services that you and your household were unable to access for any reason within the last 12 months?

Brooklyn NDA 9: Activity, Program, or Service: Needed, But Did Not Receive		
Afterschool Programs	6%	
Housing Assistance	6%	
Legal Services	5%	
College Preparation	4%	
Financial Assistance	3%	
Summer Recreation	3%	
Financial Education/Literacy	3%	
Child Care/Head Start	2%	
Assistance Starting a Business	2%	
Senior Citizen Services	2%	
Safety/Crime Prevention	2%	
Family Counseling	2%	
Food and Nutrition Assistance	1%	
Adult Education/Literacy	1%	
Education/Career Counseling	1%	
Job Skills/Employment Training	1%	
Heating/Utility Assistance	1%	
Parenting Support	1%	
English Classes	1%	
Transportation	1%	
Eviction Prevention	1%	
Income Tax Assistance	0%	
Emergency Shelter	0%	
Substance Abuse Assistance	0%	
Domestic Violence Prevention	0%	
Health Care (Dental, Medical, Mental Health Services)	0%	
Veteran's Services	0%	
Interpersonal Conflict Resolution/Mediation	0%	

SUPPLEMENTARY DATA BROOKLYN NDA 9

What are the programs or services that you believe are most needed in your community?

Brooklyn NDA 9: Activity, Program, or Service: Most Needed in the Community		
Afterschool Programs	30%	
Legal Services	28%	
Job skills/Employment training	25%	
Housing Assistance	24%	
Summer recreation services	20%	
Adult Education/Literacy	18%	
Eviction Prevention	17%	
Safety/Crime prevention	17%	
Senior citizen services	17%	
College preparation	16%	
Food and nutrition assistance	16%	
Financial assistance	15%	
Health Care	14%	
Education/Career Counseling	14%	
Child care/Head Start	11%	
Heating/Utility assistance	11%	
Assistance Starting a Business	10%	
English Classes (ESL)	10%	
Financial education/literacy	9%	
Transportation	9%	
Family counseling	8%	
Parenting support	8%	
Domestic violence assistance	6%	
Emergency Shelter	6%	
Income Tax Assistance	6%	
Interpersonal Conflict Resolution/Mediation	5%	
Substance abuse assistance	5%	
Veterans services	5%	
Other	3%	