

Neighborhood Development Area Profiles

Instructions & Guidance

OBJECTIVE

The goal of your Neighborhood Development Area profile is to help develop funding priorities in your NDA; inform DYCD policies and practices; and identify and connect with additional resources to strengthen your community.





Your profile is part of DYCD's Citywide Community Needs Assessment, which is one of the most important planning tools utilized by the agency for informing program development. To create your profile, we engaged key stakeholders and members in your community to yield invaluable data regarding needs, access to, and availability of resources.

To conduct this assessment, DYCD used a variety of methods for data collection, with the main device being a series of surveys and public hearings.

2 FORMULATION OF NEEDS

To determine needs in your community, we asked community members the following questions:

What programs and services did you and your household receive within the last 12 months?

What are the programs or services that you and your household were unable to access for any reason within the last 12 months?

What are the programs or services you believe are most needed in your community?

3 PROGRAM & SERVICE RESPONSE OPTIONS



To answer these questions, respondents were provided with 29 program, service, and activity topics as response options:

Adult Education/Literacy
Afterschool Programs
Assistance Starting a Business
Child care/Head Start
College preparation
Domestic violence assistance
Education/Career Counseling
Emergency Counseling
English Classes (ESL)
Eviction Prevention
Family counseling
Financial assistance
Financial education/literacy
Food and nutrition assistance

Health Care
Heating/Utility assistance
Housing Assistance
Income Tax Assistance
Interpersonal Conflict Resolution/Mediation
Job skills/Employment training
Legal Services
Other
Parenting support
Safety/Crime prevention
Senior citizen services
Substance abuse assistance
Summer recreation services
Transportation
Veteran's Services



To make this data actionable, we the grouped these topics into categories as follows:







Food & Nutrition Assistance
Health Care
Financial Assistance
Legal Services
Transportation
Heating/Utility Assistance
Income Tax Assistance
Housing Assistance
Safety & Crime Prevention
Emergency Shelter
Eviction Prevention
Substance Abuse Assistance

English Classes Adult Education/Literacy College Preparation Financial Education/Literacy

Education/Career Counseling Job Skills/Employment Training Assistance Starting a Business

> Afterschool Programs Summer Recreation

Child Care/Head Start
Domestic Violence Assistance
Family Counseling
Parenting Support
Interpersonal Conflict Resolution/Mediation

Senior Citizen Services Veteran's Services **Basic Needs**

Education

Employment & Career Advancement

Out of School Time

Family Supports

Support for Special Populations




Assign Points



Upon completion of these categorizations, DYCD analyzed the frequency with which each stakeholder selected each program, service, and activity topic. Based on this analysis, we identified the top 10 topics selected by respondents. From there, points were attributed to each category based on the associated topic's ranking. The higher the topic was ranked, the more points were given.



Once the points were distributed, a sum was calculated to determine the needs you see in your profile!





Community Needs Assessment

Neighborhood Development Area Brooklyn 7: Sunset Park

NDA Brooklyn 7

Demographic Profile









INTRODUCTION

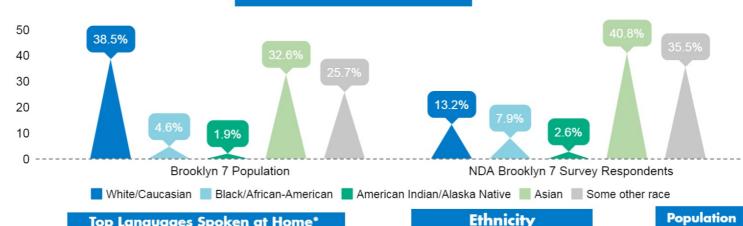
Overall, 180 people in NDA Brooklyn 7 participated in the Community Needs Assessment Adult Survey. The average age of survey respondents was 39. In terms of gender, 73 percent of respondents selected Female, 26 percent selected Male, and 1 percent selected Other.

NDA Brooklyn 7 Population Snapshot

Total Population Total Population, 18 Years Old + Population below poverty level

151,007 115,098 28.6%

Race



Top Languages Spoken at Home*

Brooklyn 7 Population

1. Spanish 2. Chinese 3. Polish

NDA Brooklyn 7 Survey Respondents

1. Spanish 2.Chinese 3. Russian

Hispanic/Latino Origin

Brooklyn 7 **Population**

42.2% NDA Brooklyn 7 Survey

Respondents

66.7%

Population

48.1%

Foreign Born

^{**}Other than English

NDA Brooklyn 7

Program, Service & Activity Needs









Adults in NDA Brooklyn 7

SUMMARY OF NEEDS

With respect to programs, services, and/or activities under the CNA categories:

Respondents indicated that those categorized as Basic Needs, Education, and Out of School Time were identified as most "utilized," "needed, but not received," and most "needed" in their community.

STAKEHOLDER INPUT

Public Hearings:

The most referenced issues that emerged from a public hearing conducted by DYCD in NDA Brooklyn 7 on December 9, 2016 were immigrant supports, followed by adult education, out of school time programming, job/employment opportunities, and access to health insurance/services.

Utilization Trends

Programs, services, and/or activities that respondent and their household members received within the last 12 months

#1 Education #3
Out of
School Time

#2
Basic Needs

Service Gaps

Programs, services, and/or activities that respondent and their household needed, but did not receive within the last 12 months



#1 Basic Needs



#**2** Education



#3
Out of School Time

Community Needs

Programs, services, and/or activities that respondents believe is most needed in NDA Brooklyn 7





#2Basic Needs



#3
Education

NDA Brooklyn 7

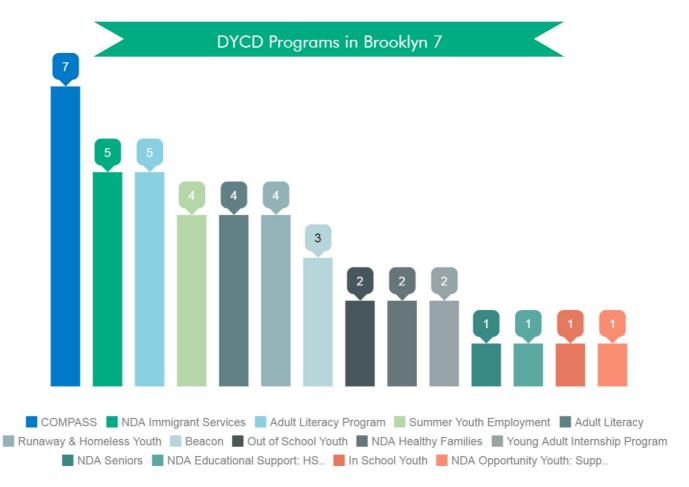
Resources Available in Your NDA











Other City Agencies****



Mayor's Office of Immigrant Affairs Administration of Children's Services: - Juvenile Justice Program

Department for the Aging: -Home Delivered Meals & In-Home Services

Department of Health & Mental Hygeine: -NYC Teens Connection -Family Resource Centers

Human Resources Administration: -Cash Assistance -Supplemental Nutrition Assistance (SNAP) Office of Child Support Enforcement Office of Citywide Health Insurance Access



Department of Consumer Affairs: Office of Financial Empowerment

Department of Education -Living for the young family through Education Program -Division of English Language Learners



Department for the Aging: -Job Training & Advocacy

Department of Small **Business Services:** -Workforce 1 Career Center Community Partners Program

Human Resources Administration -Employment Services





Department for the Aging: -Elder Abuse & Crime Victim Services

-Office of Child Support Enforcement

Department of Health & Mental Hygeine: -District Public Health Offices -Newborn Home Visiting Program
-Nurse Family Partnership

-Adult Protective Services -Preventive Services -Keeping Children Safe

Administration for Children's Services



Department for the Aging - General Office -Senior Centers

Social Security Administration

Department of Finance -Senior Citizen Rent Increase Exemption -Disability Rent Increase Exemption

Mayor's Office to Combat Domestic Violence -Healthy Relationship Training Academy

SUPPLEMENTARY DATA BROOKLYN NDA 7

What are the programs or services that you and your household received within the last 12 months?

Brooklyn NDA 7: Activity, Program, or Service: Needed and Received	
Afterschool Programs	19%
English Classes	16%
Adult Education/Literacy	15%
Legal Services	15%
Health Care (Dental, Medical, Mental Health Services)	12%
Assistance Starting a Business	9%
Child Care/Head Start	9%
Summer Recreation	9%
Food and Nutrition Assistance	8%
Housing Assistance	7%
College Preparation	6%
Education/Career Counseling	5%
Financial Assistance	5%
Income Tax Assistance	5%
Financial Education/Literacy	3%
Heating/Utility Assistance	3%
Emergency Shelter	3%
Job Skills/Employment Training	3%
Family Counseling	2%
Veteran's Services	2%
Domestic Violence Prevention	2%
Parenting Support	2%
Safety/Crime Prevention	2%
Eviction Prevention	1%
Interpersonal Conflict Resolution/Mediation	1%
Transportation	1%
Substance Abuse Assistance	1%
Senior Citizen Services	0%

SUPPLEMENTARY DATA BROOKLYN NDA 7

What are the programs or services that you and your household were unable to access for any reason within the last 12 months?

Brooklyn NDA 7: Activity, Program, or Service: Needed, But Did Not Receive	
Afterschool Programs	15%
English Classes	11%
Legal Services	9%
Adult Education/Literacy	7%
Income Tax Assistance	7%
Assistance Starting a Business	6%
Housing Assistance	6%
Job Skills/Employment Training	4%
Summer Recreation	4%
Food and Nutrition Assistance	4%
Education/Career Counseling	4%
Financial Education/Literacy	3%
Health Care (Dental, Medical, Mental Health Services)	3%
Child Care/Head Start	3%
Heating/Utility Assistance	2%
Parenting Support	2%
Financial Assistance	2%
Safety/Crime Prevention	2%
Senior Citizen Services	2%
College Preparation	1%
Transportation	1%
Family Counseling	1%
Eviction Prevention	1%
Interpersonal Conflict Resolution/Mediation	1%
Emergency Shelter	0%
Veteran's Services	0%
Domestic Violence Prevention	0%
Substance Abuse Assistance	0%

SUPPLEMENTARY DATA BROOKLYN NDA 7

What are the programs or services that you believe are most needed in your community?

Brooklyn NDA 7: Activity, Program or Service: Most Needed in the Community	
Afterschool Programs	30%
English Classes (ESL)	23%
Legal Services	20%
Summer recreation services	20%
Job skills/Employment training	18%
Housing Assistance	15%
Child care/Head Start	14%
Adult Education/Literacy	12%
Safety/Crime prevention	10%
Eviction Prevention	10%
Family counseling	10%
Education/Career Counseling	9%
Health Care	9%
Food and nutrition assistance	9%
Income Tax Assistance	9%
Senior citizen services	9%
Assistance Starting a Business	8%
Financial education/literacy	8%
Transportation	7%
College preparation	7%
Emergency Shelter	6%
Parenting support	6%
Financial assistance	5%
Domestic violence assistance	5%
Heating/Utility assistance	4%
Veterans services	4%
Substance abuse assistance	4%
Interpersonal Conflict Resolution/Mediation	2%
Other	2%