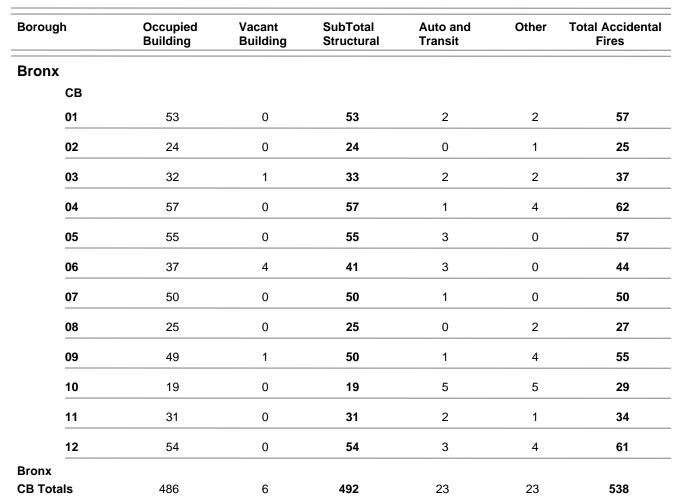
Investigative Management and Reporting System

Summary of Accidental Fires by Borough and Community Board

For the period 01/01/2008 through 12/31/2008

Printed on Mar. 26, 2009



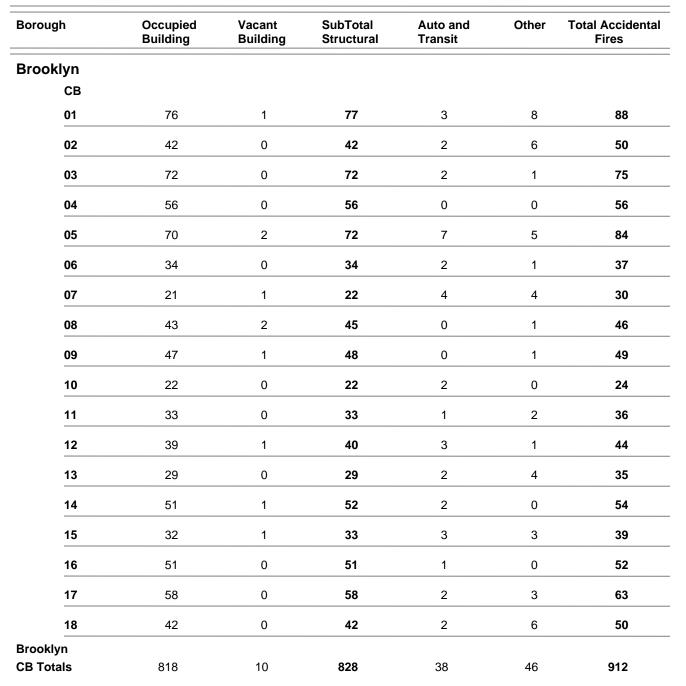
Thursday, March 26 2009 Page 1 of 5

Investigative Management and Reporting System

Summary of Accidental Fires by Borough and Community Board

For the period 01/01/2008 through 12/31/2008

Printed on Mar. 26, 2009



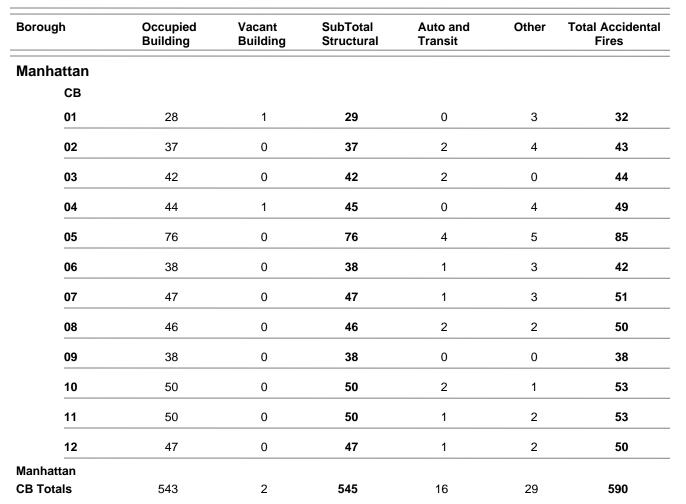
Thursday, March 26 2009 Page 2 of 5

Investigative Management and Reporting System

Summary of Accidental Fires by Borough and Community Board

For the period 01/01/2008 through 12/31/2008

Printed on Mar. 26, 2009



Thursday, March 26 2009 Page 3 of 5

Investigative Management and Reporting System

Summary of Accidental Fires by Borough and Community Board

For the period 01/01/2008 through 12/31/2008

Printed on Mar. 26, 2009

Borough	Occupied Building	Vacant Building	SubTotal Structural	Auto and Transit	Other	Total Accidental Fires
Queens						
СВ						
01	36	0	36	1	5	42
02	24	0	24	5	2	31
03	35	1	36	4	1	41
04	21	0	21	1	3	25
05	37	1	38	6	5	49
06	25	0	25	2	0	27
07	48	0	48	2	3	53
08	34	0	34	5	1	40
09	35	1	36	3	2	41
10	33	0	33	3	5	41
11	18	0	18	5	4	27
12	99	0	99	5	4	108
13	49	0	49	5	5	59
14	30	1	31	1	3	35
15	1	0	1	0	0	1
Queens						
CB Totals	525	4	529	48	43	620

Thursday, March 26 2009 Page 4 of 5

Investigative Management and Reporting System

Summary of Accidental Fires by Borough and Community Board

For the period 01/01/2008 through 12/31/2008

Printed on Mar. 26, 2009

Borough	Occupied Building	Vacant Building	SubTotal Structural	Auto and Transit	Other	Total Accidenta Fires
Staten Island						
СВ						
01	63	3	66	2	8	76
02	26	1	27	2	5	34
03	25	0	25	2	1	28
Staten Island						
CB Totals	114	4	118	6	14	138
Grand Total						
All Boroughs	2486	26	2512	131	155	2798

Thursday, March 26 2009 Page 5 of 5